2019 Budget Presentation

Nonbargaining Salary Ordinance

September 19, 2018



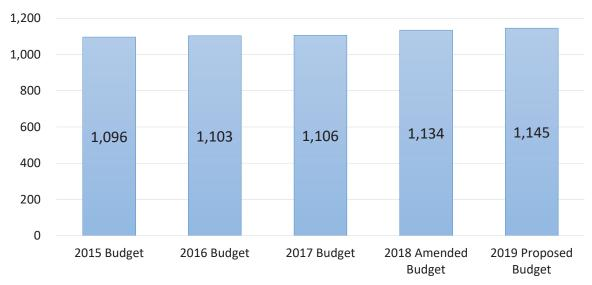
TABLE OF CONTENTS

POWERPOINT PRESENTATION	2-14
FORM 2 SUMMARY	15-18
2019 Nonbargaining Salary Ordinance	19-24

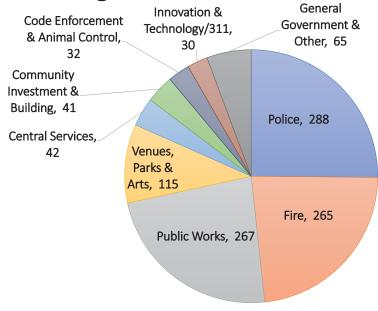


Salary Ordinance Overview September 19, 2018

Budgeted Full-Time Positions



2019 Budgeted Full-Time Headcount Summary

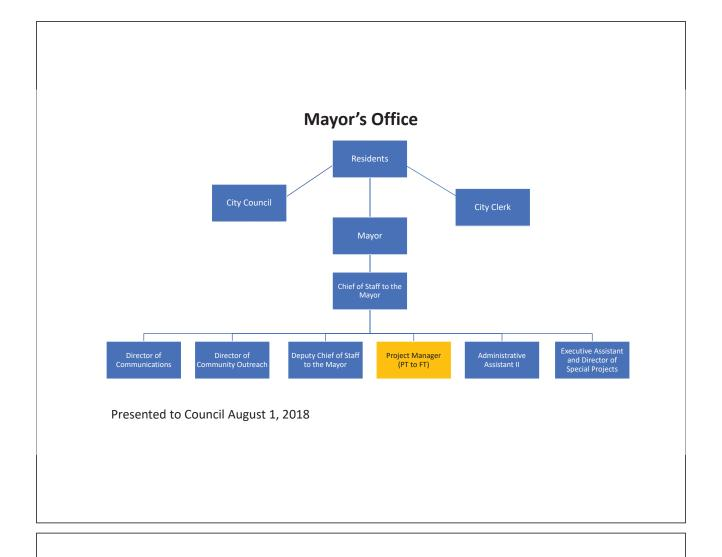


Individual Departmental Presentations

Presented in the order in which the budget presentations were made to Council:

- · Mayor's Office
- City Clerk
- South Bend Fire Department
- Department of Public Works
- Venues, Parks & Arts
- South Bend Police Department
- Department of Code Enforcement and Animal Care & Control
- Department of Administration & Finance
- Office of Diversity & Inclusion
- Department of Community Investment
- Office of Innovation & Technology/311 Call Center

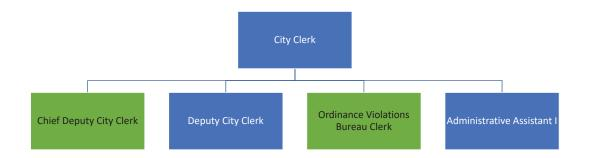
Presentation Key: New Position = Yellow Title Change Only = Orange Salary Increase above 2% = Green



Mayor's Office requests:

• Project Manager to a full time position – total increase of 1.85%



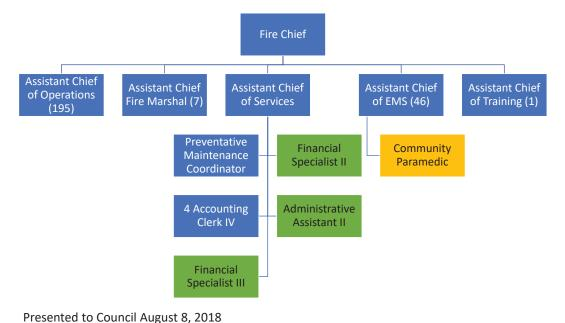


Presented to Council August 1, 2018

City Clerk requests:

- Requesting a salary increase for Chief Deputy Clerk to reflect work load and responsibility additions from \$51,709 to a cap of \$56,809
- Requesting a salary increase for Ordinance Violations Bureau Clerk to reflect work load and responsibility additions from \$42,910 to a cap of \$46,910

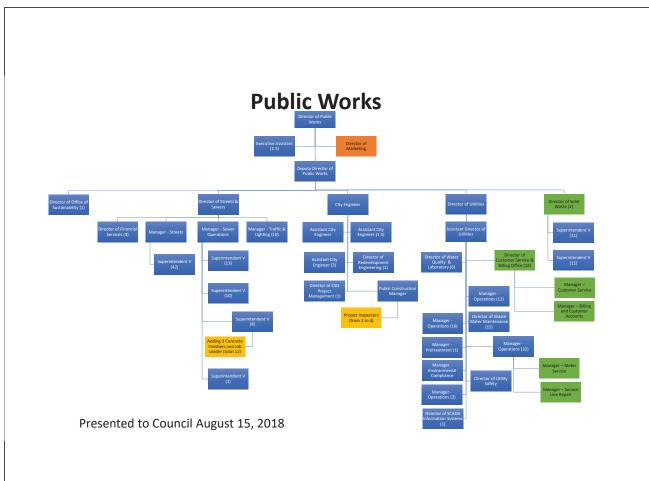
South Bend Fire Department



_

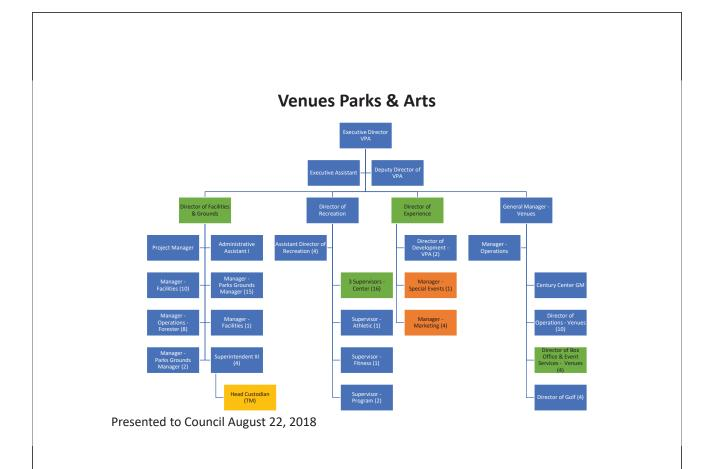
Fire Department requests:

- Admin Assistant I→ II 'The Administrative Assistant Position I has taken on increased responsibilities. In addition to being the administrative assistant for the Fire Chief, this position provides support to the other command staff. This position also serves as a purchasing liaison and enters all requisitions, handles all invoices, and tracks received and fulfilled orders.
- Financial Specialist II → III The Financial Specialist III position continues to handle billing
 collections for the EMS division, assists as needed with EMS coding of calls. This position also is
 responsible for all payroll entry and tracking, as well as being a liaison for benefits. This position
 serves the Fire Prevention Division and assists Public Educators to book tours of stations, and is the
 primary contact for requested Fire Reports as well as coordinating APRA requests with the City
 Legal Department.
- Financial Specialist I → II The Financial Specialist II position would maintain the required skills and abilities of the Accounting Clerk IV billing positions as well has holding the credential for a Certified Compliance Officer. This position directs the work of the billing staff and prepares reports and reimbursements for 3rd party customers, as well as posting of payments from reimbursements.
- Community Paramedic- Paramedic that will meet with citizens that frequently use the ambulances
 and emergency room. They will follow up with the citizens and identify core reasons for frequent
 utilization of the EMS system in order to facilitate acquiring the appropriate services for them. By
 finding the appropriate "medical home" for these patients, the intent is to reduce the burden on
 the EMS system by these patients and taking care of their true needs by appropriate service
 providers. Often times, these needs include social services, pharmacy needs, transportation needs,
 and simply household necessities.



Public Works requests:

- 1 FTE in Engineering for Inspection
- 4 FTE's in Streets for curb and sidewalk
- 1 FTE moving to Innovation & Technology
- Title Change: Public Works Public Information Officer to Director of Marketing Public Works

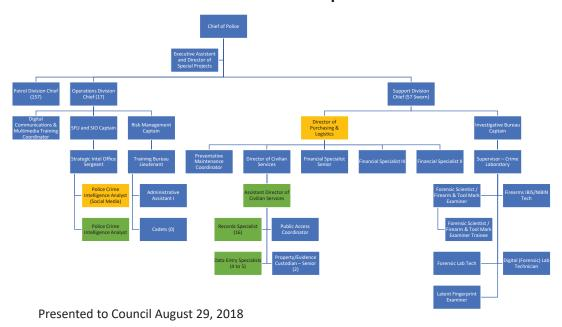


Venues Parks & Arts Requests:

Total Net Effect = +\$44,000 (0.7% Increase)

• 2% Raises | Migration of Positions to Venues | Departmental Efficiencies | New Teamsters Position | Ice Skating | Director of Facilities & Grounds | Experience Division (reorg fragments)

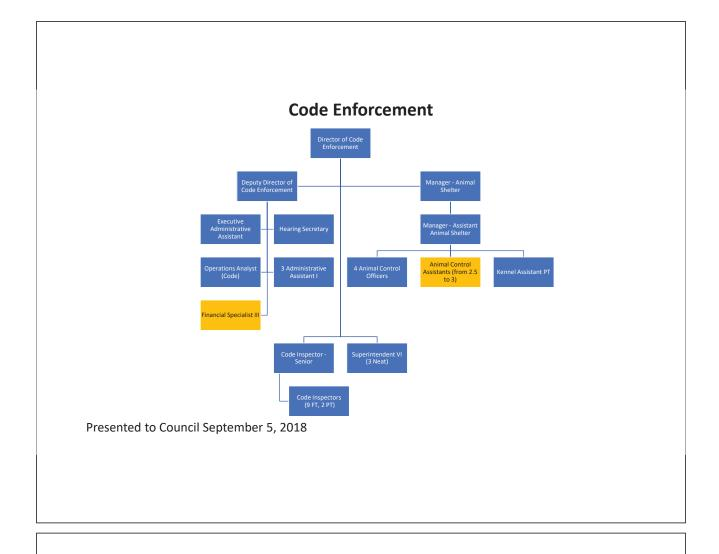
South Bend Police Department



Police Department Requests:

- Director of Logistics Civilianizing position to allow officer move to enforcement position.
- Crime Intelligence Analyst (Social Media) new position to assist the SFU
- Alarm Specialist Changing to Data Entry Specialist
- Data Entry Specialist/Records Specialists New shift premiums and a potential tiered rate plan.
- Assistant Director of Civilian Services To bring Assistant Director more in line with the Director pay. The Assistant Director Takes on task that were not taken into account prior. These include:

 NCIC/IDACS Coordinator
 Trainer and/or Training coordinator for Records and Front Desk personnel
 Trainer for all other department members (sworn and civilian) who use: NIBRS, UCR, SBPD Records Management Systems (RMS)
 Submits monthly statistical analysis regarding Part 1 Crimes in the COSB. These submissions go to: Chief's Office, Board of Public Safety, and Public.
 Acts as Director in her/his absence while still responsible for her/his daily duties, and assists in oversight and supervision of non-sworn personnel such as (but not limited to): Property/Evidence, Records and Data personnel, Front Desk personnel, or combinations of the aforementioned.



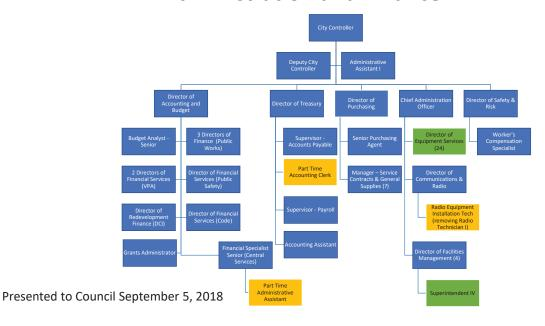
Code Enforcement Request:

• Full-Time Financial Specialist (from part-time position)

Animal Care & Control Request:

• Full-Time Animal Control Assistant (from part-time position)

Administration and Finance

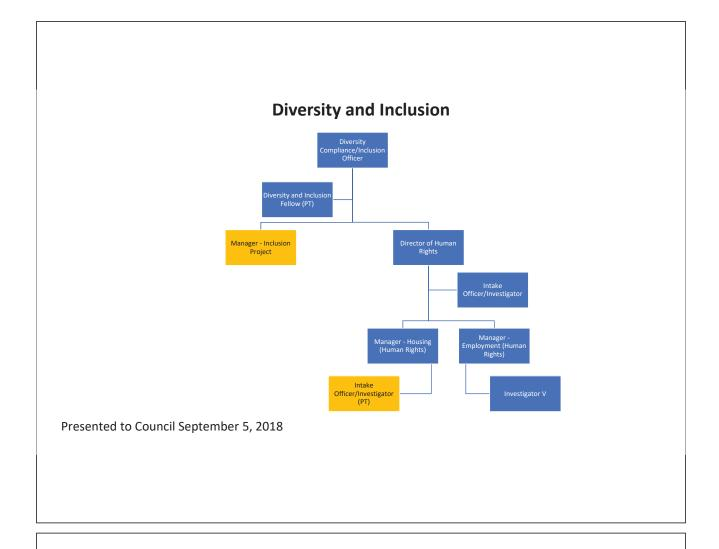


Administration & Finance Request:

• Part Time Accounts Payable Clerk for new financial system implementation assistance

Central Services Requests:

- Increase salary for Director of Equipment Services from \$61,284 to \$75,000 (salary will be more in line with other Directors with similar sized budgets and number of employees within the City)
- Eliminate the position of Radio Technician I and replace with Radio Installer I position due to the change in type of equipment
- Add one Part-time Administrative Assistant I to help with office support
- Promotion from Superintendent III to VI due to the continued increase in workload as the building maintenance group brings more buildings on-line to maintain through Central Services



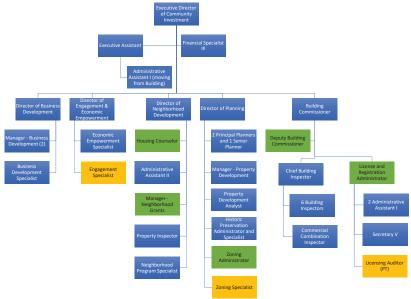
Office of Diversity & Inclusion Requests:

• 1 FTE Inclusion Manager to support DI policy development and research

Human Rights Commission Requests:

• 1 Part Time Administrative Assistant/Intake Officer to support increased caseload

Community Investment



Presented to Council September 12, 2018

Community Investment Requests:

- Create South Bend Planning Commission (SBPC) and Board of Zoning Appeals (BZA) with effective target date in Q3 2019
 - Transition current Zoning and Services Administrator to Zoning Administrator max. salary increase
 - Transition former BZA Administrative Assistant to assist with SBPC and BZA and potential overflow of licensing/registrations (below)
 - 1 net new position (Zoning Specialist)
- 2. Licensing and Registration Administrator (formerly Business License Administrator) to cover contractor licensing and registrations and front office permitting max. salary increase
- 3. Chief Building Inspector formally oversees inspector team
- 4. Deputy Building Commissioner (former Design/Plan Review Specialist) oversees and integrates permitting and inspection process max. salary increase
- 5. Create new part-time Licensing Auditor to verify contractor licensing (costs covered by anticipated donations)
- 6. Insource more neighborhood engagement with new Engagement Specialist position
- 7. Adjusting max salaries for Housing Counselor and Manager Neighborhood Grants positions in Neighborhood Development to further parity across teams
- ${\bf 8.} \quad {\bf Business\ Analyst\ position\ moved\ to\ I\&T\ Business\ Analytics\ team,\ included\ in\ allocations}$

Innovation & Technology Chief Innovation Officer Chief Technology Officer Chief Technology Officer Director of Civic Innovation Chief Technology Officer Director of Civic Innovation Chief Technology Officer Director of Service Infrastructure Business Analyst Supervisor - 311 Customer Service Business Analyst Supervisor - 311 Customer Service Specialist of Infrastructure Specialist of Infrastructure Specialist of Infrastructure Specialist of Infrastructure Specialist of Services Specialist of Services System Specialist Developer Applications Developer Service Laison Developer Service Laison Developer Service Laison Developer Applications Developer Developer Applications Developer Developer

Presented to Council September 17, 2018

Innovation & Technology Requests:

- 1.Deputy Chief Technology Officer Transfer of Director of Assets & Inventory from Engineering. With an accelerating pace of the adoption of new technologies including GIS, mobile devices, and a larger number of systems to track assets, Innovation & Technology will centralize the work previously performed by the Director of Assets & Inventory this past year in public works in order to build technical capacity that benefits all departments.
- 2.GIS Specialist With the large increase on the emphasis of data and GIS capabilities, this resource will help in the analysis of data, configuration and maintenance of GIS systems and will develop additional reporting and analytical tools.

City of South Bend 2019 Budget - Form 2 Summary September 17, 2018

Current					(a)	(b)		
Position Title	Requested Position Title	Salary Ordinance Change	Change in FTE	Fund	2018 Ordinance/ Budget	2019 Proposed Ordinance/ Budget	(b) - (a) Change	Percent Change
<mark>Position Add</mark>	litions:							
Animal Control Assistant Part-Time)	Animal Control Assistant	n/a	0.5	600-1207	11,138.00	35,899.00	24,761.00	222.31%
NA	Radio Equipment Installation Tech	Yes	1.0	222	0.00	45,000.00	45,000.00	100.00%
Financial Specialist (Part- Time)	Financial Specialist III	n/a	0.5	600-1201	22,846.00	44,500.00	21,654.00	94.78%
NA	Engagement Specialist	Yes	1.0	211	0.00	57,192.00	57,192.00	100.00%
NA	Zoning Specialist	Yes	1.0	211	0.00	57,192.00	57,192.00	100.00%
IA.	Manager - Inclusion Project	Yes	1.0	101-0401	0.00	52,000.00	52,000.00	100.00%
IA .	Project Inspector - VPA	n/a	1.0	101-0602	0.00	55,279.00	55,279.00	100.00%
NA .	1st Class Fire Fighter (Community Paramedicine) - salary includes add pays of \$6,714	n/a	1.0	101-0901	0.00	65,830.00	65,830.00	100.00%
IA.	GIS Specialist - Senior	n/a	1.0	279	0.00	52,116.00	52,116.00	100.00%
	Project Manager (budget lower than cap)	n/a	0.5	101-0101	39,273.00	40,000.00	727.00	1.85%
NA .	Director of Purchasing & Logistics	Yes	1.0	101-0801	0.00	70,000.00	70,000.00	100.00%
NA .	Police Crime Intelligence Analyst (Social Media)	Yes	1.0	101-0801	0.00	50,000.00	50,000.00	100.00%
IA.	Concrete Finisher (Teamster)	n/a	1.0	202-0619	0.00	41,891.20	41,891.20	100.00%
NA .	Concrete Finisher (Teamster)	n/a	1.0	202-0619	0.00	41,891.20	41,891.20	100.00%
IA .	Concrete Finisher (Teamster)	n/a	1.0	202-0619	0.00	41,891.20	41,891.20	100.00%
IA .	Job Leader - Concrete Crew (Teamster)	n/a	1.0	641-0625	0.00	43,326.40	43,326.40	100.00%
NA .	Head Custodian - Weekend (Teamster)	n/a	1.0	201-1101	0.00	35,651.00	35,651.00	100.00%
	Inimal Control Assistant Part-Time) IA Inancial Specialist (Part- ime) IA	Part-Time) Animal Control Assistant Radio Equipment Installation Tech inancial Specialist (Partime) IA Engagement Specialist IA Zoning Specialist IA Manager - Inclusion Project IA Project Inspector - VPA Ist Class Fire Fighter (Community Paramedicine) - salary includes add pays of \$6,714 IA GIS Specialist - Senior Part Time Project Manager Project Manager (budget lower than cap) IA Director of Purchasing & Logistics IA Police Crime Intelligence Analyst (Social Media) IA Concrete Finisher (Teamster) IA Concrete Finisher (Teamster) IA Concrete Finisher (Teamster) IA Concrete Finisher (Teamster) IA Job Leader - Concrete Crew (Teamster) Head Custodian - Weekend	Animal Control Assistant Part-Time) Animal Control Assistant Part-Time) Radio Equipment Installation Tech Financial Specialist III Animal Control Assistant Radio Equipment Installation Tech Financial Specialist III Animal Control Assistant Animal	Animal Control Assistant Part-Time) Animal Control Assistant Prescription Animal Control Assistant Animal Control Assistant Anima	Animal Control Assistant Part-Time Animal Control Assistant Yes 1.0 222 Animal Control Assistant Yes 1.0 Ani	Animal Control Assistant Part-Time) Animal Control Assistant Part-Time Project Part-Time Project Inspector - VPA Animal Control Assistant Part-Time Part-Time Project Inspector - VPA Animal Control Assistant Part-Time Part-	Animal Control Assistant Part-Time Animal Co	Animal Control Assistant Animal Control Assistant

City of South Bend 2019 Budget - Form 2 Summary September 17, 2018

September 17, 2018 (a) (b)											
Department	Current Position Title	Requested Position Title	Salary Ordinance Change	Change in FTE	Fund	(a) 2018 Ordinance/ Budget	(b) 2019 Proposed Ordinance/ Budget	(b) - (a) Change	Percent Change		
Part Time	Position Add	ditions:									
Administration & Finance	NA	Part Time Accounting Clerk	n/a	0.5	101-0401	0.00	22,620.00	22,620.00	100.00%		
Building Department	NA	Licensing Auditor	n/a	0.5	600-1306	0.00	35,000.00	35,000.00	100.00%		
Central Services	NA	Part Time Admin Assistant	n/a	0.5	222	0.00	20,000.00	20,000.00	100.00%		
Human Rights	NA	Administrative Assistant/Intake Officer	n/a	0.5	101-1008	0.00	21,300.00	21,300.00	100.00%		
Position	Upgrades (no	salary ordinan	ce cha	nge r	equire	ed):					
Central Services	Superintendent III	Superintendent IV	n/a	-	222	52,441.00	56,308.00	3,867.00	7.37%		
Fire	Administrative Assistant I	Administrative Assistant II	n/a	-	101-0901	40,525.00	42,558.00	2,033.00	5.02%		
Fire	Financial Specialist I	Financial Specialist II	n/a	-	101-0901	35,751.00	39,782.00	4,031.00	11.28%		
Fire	Financial Specialist II	Financial Specialist III	n/a	-	101-0901	39,002.00	44,500.00	5,498.00	14.10%		
Police	Alarm Specialist	Data Entry Specialist	n/a	-	101-0801	33,717.00	38,494.00	4,777.00	14.17%		
Position	Upgrades (sa	lary ordinance	change	requ	ired):						
Building Department	Design/Plan Review Specialist	Deputy Building Commissioner	Yes	-	600	62,132.00	67,049.00	4,917.00	7.91%		
Central Services	Director of Equipment Services	no change	Yes	-	222	61,284.00	75,000.00	13,716.00	22.38%		
City Clerk	Chief Deputy Clerk	no change	Yes	-	101-0201	51,709.00	56,809.00	5,100.00	9.86%		
City Clerk	Ordinance Violation Bureau Clerk	no change	Yes	-	101-0201	42,910.00	46,910.00	4,000.00	9.32%		
Department of Community Investment	Manager - Neighborhood Grants	no change	Yes	-	211	60,581.00	67,049.00	6,468.00	10.68%		
Department of Community Investment	Housing Counselor	no change	Yes	-	211	60,581.00	67,049.00	6,468.00	10.68%		

City of South Bend 2019 Budget - Form 2 Summary September 17, 2018

			Salary	Change		(a) 2018	(b) 2019 Proposed		
Department	Current Position Title	Requested Position Title	Ordinance Change	in FTE	Fund	Ordinance/ Budget	ordinance/ Budget	(b) - (a) Change	Percent Change
Position U	Jpgrades (sa	lary ordinance	change	requ	ired):				
_	Zoning & Services Administrator	Zoning Administrator	Yes	-	211	62,132.00	67,049.00	4,917.00	7.91%
Investment A	Business License Administrator	Licensing & Registration Administrator	Yes	-	211	50,115.00	53,623.00	3,508.00	7.00%
Morris PAC:	Director of Box Office & Event Services - Venues	no change	Yes	1	101-0404	59,994.00	64,000.00	4,006.00	6.68%
Police	Assistant Director of Civilian Services	no change	Yes	1	101-0801	46,920.00	55,000.00	8,080.00	17.22%
Police	Police Crime Intelligence Analysts	no change	Yes	-	101-0801	43,860.00	50,000.00	6,140.00	14.00%
Police	Data Entry Specialist	no change	Yes	1	101-0801	35,700.00	38,494.00	2,794.00	7.83%
Police F	Records Specialist	no change	Yes	-	101-0801	33,660.00	36,285.00	2,625.00	7.80%
Solid Waste	Director of Solid Waste Operations	Director of Solid Waste	Yes	-	610	69,000.00	73,140.00	4,140.00	6.00%
VPA S	Supervisor - Center	no change	Yes	-	201	48,850.00	55,000.00	6,150.00	12.59%
	Director of Marketing & Promotions	Director of Experience	Yes	-	201-1110	56,892.00	65,000.00	8,108.00	14.25%
VPA - Waintenance	Superintendent - Park Maintenance	Director of Facilities & Grounds	Yes	-	201-1101	66,569.00	75,000.00	8,431.00	12.67%
Water Works	Superintendent V	Manager - Meter Service	Yes	-	620	57,565.00	66,855.00	9,290.00	16.14%
Water Works	Superintendent V	Manager - Service Line Repair	Yes	-	620	57,565.00	66,855.00	9,290.00	16.14%
vvater vvorks	Manager - Customer Service	no change	Yes	-	620	51,760.00	56,500.00	4,740.00	9.16%
	Financial Specialist Senior	Manager - Billing and Customer Accounts	Yes	-	620	55,251.00	58,566.00	3,315.00	6.00%
Mater Morks I⁻	Director of Customer Service and Billing	no change	Yes	-	620	71,360.00	75,641.00	4,281.00	6.00%

	City of South Bend 2019 Budget - Form 2 Summary September 17, 2018												
Department	Current Position Title	Requested Position Title	Salary Ordinance Change	Change in FTE	Fund	(a) 2018 Ordinance/ Budget	(b) 2019 Proposed Ordinance/ Budget	(b) - (a) Change	Percent Change				
Title Cha	nges only:	D: (M) (D) (ı	1				T					
Engineering	Public Works Public Information Officer	Director of Marketing - Public Works	Yes	-	101-0602	65,704.00	67,018.00	1,314.00	2.00%				
IT / Innovation / 311 Call Center	Director of Assets and Information Systems	Deputy Chief Technology Officer	Yes	-	279	82,942.00	84,600.84	1,658.84	2.00%				
VPA - Experience Division	Director of Marketing & Promotions	Manager - Special Events	Yes	-	201-1110	56,892.00	58,030.00	1,138.00	2.00%				
VPA - Experience Division	Director of Marketing & Promotions	Manager - Marketing	Yes	-	201-1110	56,892.00	58,030.00	1,138.00	2.00%				
Position	Eliminations	:											
Central Services	Radio Technician I	n/a	n/a	(1.0)	222	48,488.00	0.00	(48,488.00)	-100.00%				
		Total new positions per Schedu Less Part Time Plus Part Time to Full Time Actual NEW Full Time Positio		16.5 (2.0) 1.5 16	- -								

City of South Bend, Indiana 2019 Nonbargaining Salary Ordinance Schedule - As of 9/17/18 Maximum Salaries Over 2%
New Position
New Title

Job Title	Status	Notes *	Current ?	2011 Salary	2012 Salary	2013 Salary	2014 Salary	2015 Salary	2016 Salary	2017 Salary	2018 Salary	2019 Salary	2019 % Increa
UT' B. W													
II-Time Positions								40.100		40.000			
311 Customer Service Liaison	Full Time	11	Y		new	40,500	41,310	42,136	42,979	43,839	44,716	45,610	2.0
311 Customer Service Liaison II	Full Time	77	Y	04.007	04.000	00.000	new	43,788	44,664	45,557	46,468	47,397	2.0
Academic Coordinator-CB Center	Full Time	46	N	31,337	31,980	32,620	title change						
Academic Coordinator-MLK Center	Full Time	46	N	35,623	36,348	37,075	title change						
Accounting Assistant	Full Time		Y	37,976	38,740	39,515	40,305	41,111	41,933	42,772	43,627	44,500	
Accounting Clerk IV	Full Time		Y	29,574	30,186	30,790	31,406	32,034	32,674	33,328	33,995	34,675	2.0
Accounts Payable Administrator	Full Time	58	Y	31,111	31,746	32,381	33,029	33,689	34,363	35,050	35,751	36,466	2.0
Administrative Assistant I	Full Time	43	Y	35,259	35,984	36,704	37,438	38,187	38,950	39,730	40,525	41,336	2.0
Administrative Assistant I - DCI (Adm & Finance Team)	Full Time	5, 63	N		new	27,487	eliminated						
Administrative Assistant II	Full Time	67	Y	36,313	37,050	37,791	38,547	39,318	40,104	40,906	41,724	42,558	2.0
Administrative Assistant II - DCI (Adm & Finance Team)	Full Time	5, 63	N		new	30,869	eliminated						
Administrative Assistant III - DCI (Adm & Finance Team)	Full Time	5, 155	N		new	36,704	37,438	38,187	38,951	39,730	eliminated		
Administrative Assistant III - DCI (Neigh. Engagement Team)	Full Time	5, 28, 156	N		new	36,704	37,438	38,187	38,951	39,730	eliminated		
Alarm Specialist	Full Time	122, 208	N						title change	33,056	33,717	eliminated	
Analyst I - DCI (Neighborhood Engagement Team)	Full Time	5, 138	N		new	40.019	40,819	41,636	42,468	43,318	eliminated		
Animal Control Assistant	Full Time	0, 100	Y	30,620	31,252	31,877	32,515	33,165	33,828	34,505	35,195	35,899	2.0
Animal Control Officer	Full Time		Y	30,845	31,486	32,116	32,758	33,413	34,081	34,763	35,458	36,167	2.0
Animal Control Officer Animal Control Officer Senior	Full Time	31	N	34,084	34,788	35,484		33,413	34,007	34,703	30,400	30,107	2.0
			V	34,084	34,788	35,484	title change			54.000	55.700	50.000	
Applications Developer	Full Time	132	,	07.4.10	00.510	00.000	74.0=0	70.70	new	54,686	55,780	56,896	2.0
Assistant City Attorney	Full Time	117	Y	67,143	68,510	69,880	71,278	72,704	74,158	85,817	87,533	89,284	2.0
Assistant City Attorney/Claims Adjuster	Full Time	65	Y				new	72,704	74,158	75,641	77,154	78,697	2.0
Assistant City Engineer	Full Time	3, 117	Y	68,583	73,060	74,521	76,011	77,531	79,082	82,245	83,890	85,568	2.0
Assistant Director of Administration & Marketing	Full Time	36, 63	N	45,276	46,202	47,126	title change						
Assistant Director of Administrative Services	Full Time	41	N	49,149	50,154	51,157	title change						
Assistant Director of Booking & Event Operation	Full Time	36, 63	N	42,864	43,732	44,607	title change						
Assistant Director of Civilian Services	Full Time	127, 207	Y	,	-,	,	- J		title change	46,000	46,920	55,000	17.2
Assistant Director of Communication Center	Full Time	21	Y	44.185	45,084	50,000	51,000	52,020	53,060	54,122	55,204	56,308	
Assistant Director of Community and Economic Development	Full Time	5, 63	N	55,624	56,758	title change	01,000	02,020	00,000	01,722	00,207	00,000	
Assistant Director of Distribution	Full Time	0, 00	V	45,651	46,566	47,497	48,447	49,416	50,405	51,413	52,441	53,490	2.
	Full Time	63	N/			52,404	53,452				32,441	33,430	۷.
Assistant Director of Human Resources			N	50,366	51,376			54,521	55,611	eliminated			-
Assistant Director of MPAC Financial Reporting	Full Time	36, 63	N Y	43,936	44,824	45,720	46,635	47,568	48,519	eliminated			_
Assistant Director of Recreation	Full Time	29		50,219	51,246	52,271	55,000	56,100	57,222	58,366	59,533	60,724	
Assistant Director of SCADA Information Systems	Full Time	160	Y		60,008	61,208	62,432	63,681	64,955	66,254	67,579	68,931	2.
Assistant Director of Treatment	Full Time		N	45,393	46,306	47,232	48,177	49,140	50,123	eliminated			
Assistant Director of Utilities	Full Time	75, 107	Y				new	76,000	81,500	83, 130	84,793	86,489	
Assistant Manager - Customer Service	Full Time	132	Y						title change	46,500	47,430	48,379	2.
Assistant To The Mayor	Full Time	4, 63	N	64,136	title change								
Assistant Zoning Administrator	Full Time	29, 66, 72	N	51,293	52,338	53,385	57,122	eliminated					
Associate II - DCI - (Adm & Finance Team)	Full Time	101, 138	N					new	58,228	59.393	eliminated		
Associate II - DCI - (Economic Resources Team)	Full Time	5, 138	N		new	54,870	55,967	57,087	58,228	59,393	eliminated		
Budget Analyst - Senior	Full Time	80	Y		7,017	0.,070	new	60,000	61,200	62,424	63,672	64,945	2.
Building and Code Inspector	Full Time	42	Y			new	47,000	47,940	48,899	49,877	50,875	51,893	2.
Building Commissioner	Full Time	29, 66	Y	76.279	77.818	79,374	84.930	86,629	88,361	90,128	91,931	93,770	
Building Contrinsioner Building Inspector	Full Time	97	Y	42,345	43,212	44,076	44,958	45,857	46,774	47,710	48,664	49,637	2.
Business Analyst	Full Time	44	Y	42,340	43,212	14,076 new	49,000	49,980					2
			Y						50,980	51,999	53,039	54,100	
Business Development Specialist (formerly Associate I - DCI - (Business Development Team))	Full Time	153			new	50,786	51,802	52,838	53,895	54,972	56,071	57,192	2
CAD Specialist - Senior	Full Time	34	N	43,015	43,888	44,766	eliminated						
CED Specialist II	Full Time	5, 63	N	36,305	37,050	title change							
CED Specialist Senior	Full Time	5, 63	N	52,736	53,794	title change							
CED Specialist VI	Full Time	5, 63	N	48,793	49,790	title change							
Chemist	Full Time		Y	43,975	44,876	45,774	46,689	47,623	48,575	49,547	50,538	51,549	2
Chemist Lead	Full Time		Y	new	47,736	48,691	49,665	50,658	51,671	52,704	53,758	54,833	2
Chemist/Safety Officer	Full Time	112	N	44,021	44,902	45,800	46,716	47,650	title change	. ,	,	. ,	
Chief Administration Officer	Full Time	164	Y	67,011	,	,	,	,		new	97.419	99.367	2
Chief Building Inspector	Full Time	29	Y	,		new	55,000	56,100	57,222	58,366	59,533	60,724	
Chief Code Inspector	Full Time	29, 66, 103	N	44,423	45,318	46,224	49.460	50,449	eliminated	30,000	30,000	30,724	
Chief Deputy City Clerk	Full Time	203	Y	44,996	45,916	46,834	47,771	48,726	49.701	50,695	51,709	56,809	g
Chief Innovation Officer	Full Time	65	Y	-1-1,330	40,510	40,034	new	98,318	100,284	102,290	104,336	106,423	
Chief of Staff to the Mayor	Full Time	3, 4, 29, 66	Y	new	65,442	66,751	71,424	72,852	74,310	75,796	77,312	78,858	2
				rieW	00,442	00,751							
Chief Technology Officer	Full Time	71	Y	65.55			new	98,318	100,284	102,290	104,336	106,423	
City Clerk Secretary	Full Time	0.05 ::-	Y	29,658	30,264	30,869	31,487	32,116	32,759	33,414	34,082	34,764	2
City Controller	Full Time	3, 26, 117	Y	84,228	94,500	96,390	96,390	98,318	100,284	117,171	119,514	121,904	2
City Engineer	Full Time	3, 26	Y	74,909	94,500	96,390	96,390	98,318	100,284	102,290	104,336	106,423	2
Clerk Terminal Operator (now Records Specialist)	Full Time		N	25,984	26,520	27,050	27,591	28,143	28,706	title change			
Club Pro Municipal Golf Course	Full Time		Y	44,580	45,474	46,383	47,311	48,257	49,223	50,207	51,211	52,235	
Code Inspector	Full Time	103	Y	36,285	37,024	37,764	38,520	39,290	40,076	40,877	41,695	42,529	2
Code Inspector - Senior	Full Time	103	Y					new	42,583	43,435	44,304	45,190	2
Collection Specialist	Full Time	35	N	31,367	32,006	32,646	title change						
Commercial Combination Inspector	Full Time	96	Y					new	49,113	50,095	51,097	52,119	2
Communication Specialist I	Full Time	21	Y	29,131	30,888	33,500	34,170	34,853	35,550	36,261	36,986	37,726	2
Communication Specialist II	Full Time	21	Y	32,676	34,528	41,500	42,330	43,177	44,040	44,921	45,819	46,735	2
	Full Time	21	Y	32,836	35,022	43,000	43,860	44,737	45,632	46,545	47,476	48,426	
Communication Specialist III	Full Time	170	· Y	32,000	30,022	.0,000	70,000	,	70,002	new	30,000	30,600	
Communication Specialist III Communications Coordinator (VPA)			1		94,500	96,390	96,390	98,318	100,284	122,189	124,633	127,126	2
Communications Coordinator (VPA)	Full Time	3 22 26 117											
Communications Coordinator (VPA) Corporation Counsel	Full Time	3,22,26,117	Y	new									_
Communications Coordinator (VPA) Corporation Counsel Court Liaison	Full Time	3,22,26,117	Y	30,996	31,616	32,248	32,893	33,551	34,222	34,907	35,605	36,317	2
Communications Coordinator (VPA) Corporation Counsel Court Liaison Crime Analyst	Full Time Full Time	3,22,26,117	Y	30,996 33,936	31,616 34,632	32,248 35,325	32,893 36,031	33,551 36,752	34,222 37,487	34,907 38,237	35,605 39,002	36,317 39,782	2
Communications Coordinator (VPA) Corporation Counsel Court Lisison	Full Time	3,22,26,117	Y	30,996	31,616	32,248	32,893	33,551	34,222	34,907	35,605	36,317	

City of South Bend, Indiana
2019 Nonbargaining Salary Ordinance Schedule - As of 9/17/18

Mew Position
Maximum Salaries

New Title

Job Title	Status	Notes *	Current ?	2011 Salary	2012 Salary	2013 Salary	2014 Salary	2015 Salary	2016 Salary	2017 Salary	2018 Salary	2019 Salary	20 % Inc
ata Entry Records Coordinator	Full Time	92	N	31,894	32,552	33,203	33,867	34,544	title change	05.000	05.700	00.404	
nta Entry Specialist	Full Time	124, 184	Y	27.707	28.262	28.827	29 404	29.992	title change 30.592	35,000	35,700	38,494 32,465	
ata Entry Specialist II			Y				20, 10 1			31,204	31,828		
epartmental System Specialist	Full Time		Y	42,351	43,212	44,076	44,958	45,857	46,774	47,710	48,664	49,637	
eputy Building Commissioner (formerly Design/ Plan Review Specialist) Equity Chief of Staff to the Mayor	Full Time Full Time	3, 4, 29, 66	Y	54,080	55,172 62,170	56,275 63,413	57,401 67,852	58,549 69,209	59,720 70,593	60,914 72,005	62,132 73,445	67,049 74,914	
				new	62,170	03,413	07,832	69,209	70,593				
eputy Chief Technology Officer (formerly Director of Assets and Information Systems) Eputy City Clerk	Full Time Full Time	178 69, 179	Y	38,543	39,338	40,125	40,927	43,246	44,111	new 44,993	83,000 50,000	84,660 51,000	
	Full Time		Y	38,543 new	72,000						97,419		
eputy City Controller		29, 66, 117		new	72,000	73,440	78,581	80, 153	81,756	95,509		99,367	
eputy Director of Code Enforcement	Full Time	131	Y						new	75,000	76,500	78,030	
eputy Director of Human Resources	Full Time	13, 29, 142	Y		new	60,000	61,200	65,000	66,300	67,626	76,500	78,030	
eputy Director of Public Works	Full Time	33	Y			new	90,000	91,800	93,636	95,509	97,419	99,367	
eputy Director of Venues, Parks & Arts	Full Time	29	Y	73,772	75,270	76,775	90,000	91,800	93,636	95,509	97,419	99,367	'
eputy Mayor	Full Time	37	N			new	98,000						
gital (Forensic) Lab Technician	Full Time	17, 146	Y	32,896	33,566	34,237	34,922	35,621	36,333	37,060	55,000	56,100	
gital Communications & Multimedia Training Coordinator	Full Time	125	Y						new	54,000	55,080	56,182	1
rector I - DCI - (Adm/Finance Team)	Full Time	5, 138	N		new	63,913	65, 191	66,495	67,825	69,181	eliminated		
rector I - DCI - (Planning Team)	Full Time	5, 138	N		new	63,913	65,191	66,495	67,825	69,181	eliminated		
rector of 311 Customer Service	Full Time	11,60,66,132	Y		new	52,000	55,640	56,753	57,888	73,440	74,909	76,407	
rector of Accounting and Budget	Full Time	116	Y						new title	73,201	74,665	76,158	
rector of Administrative Services	Full Time	30	Ň	55,864	56,992	58,132	title change			. 5,201	,200	. 2,700	
rector of Administrative Services - Parks	Full Time	76	N	55.864	56.992	58,132	59.294	eliminated					
rector of Applications	Full Time	132	Y	50,007	30,002	30,702	00,207		title change	73,440	74,909	76,407	
rector of Booking & Event Services	Full Time	87	Y					title change	57,665	58.818	59.994	61,194	
rector of Booking & Event Services rector of Box Office & Event Services - Venues	Full Time	85, 182	Y					title change	57,665	58,818	59,994	64,000	
rector of Business Analytics	Full Time	132	Y					aue change	title change	73,440	74,909	76,407	
			Y		ne	60.704	71 115	70 500					
rector of Business Development	Full Time	153	-		new 68.354	69,721	71,115	72,538	76,000	77,520	79,070	80,651	
rector of Central Services		138	N		68,354	69,721	74,601	76,093	77,615	81,000	eliminated		
rector of Civic Innovation	Full Time	158	Y							new	74,909	76,407	
rector of Civilian Services	Full Time	135	Y						=	60,000	61,200	62,424	
rector of Code Enforcement	Full Time	29, 66	Y	67,867	69,238	70,623	75,567	77,078	78,620	80,192	81,796	83,432	
rector of Communication Center	Full Time	29, 66	Y	54,334	55,432	56,541	60,499	61,709	62,943	64,202	65,486	66,796	
rector of Communications	Full Time	2, 3	Y	57,181	58,344	59,511	60,701	61,915	63,153	64,416	65,704	67,018	
rector of Communications & Radio	Full Time		Y	51,310	52,338	53,385	54,452	55,542	56,652	57,785	58,941	60,120)
rector of Communications Public Works	Full Time	8, 95	N		new	39,642	40,435	41,244	eliminated				
rector of Community Development	Full Time	5, 63	N	67,011	68,354	title change							
rector of Community Outreach	Full Time	21,29,82,137	Υ		new	45,000	49,500	50,490	55,000	56,100	64,416	65,704	
rector of CSO Project Management	Full Time	117	Y	71,292	72,722	74,176	75,660	77,173	78,717	81,865	83,502	85,172	
rector of Customer Service & Billing Office	Full Time	108, 161, 200	Y					new	66,000	67,320	71,360	75,641	
rector of Development - Venues, Parks & Arts	Full Time	76, 130	Y	55,322	56,446	57,575	58,726	eliminated	reinstated	55,000	56,100	57,222	
rector of Distributions	Full Time	159	N	57,276	58,422	59,590	60,782	61,998	63,238	eliminated			
rector of Economic Development	Full Time	5, 63	N	67,011	68,354	title change	**,	2.,222					
rector of Energy Conservation	Full Time	38	N	68.016	69,394	70.782	title change						
rector of Engagement & Economic Empowerment	Full Time	153	Y		new	81,600	83,232	84,897	94,000	95.880	79,070	80,651	
rector of Equipment Services	Full Time	167, 196	Y Y	53,329	54,418	55,506	56,616	57,749	58,904	60,082	61,284	75,000	
rector of Experience (VPA)	Full Time	188	v	00,020	04,410	50,500	00,070	07,140	00,004	00,002	title change	65,000	
rector of Facilities & Grounds	Full Time	187	Y								title change	75,000	
rector of Facilities Management (formerly Sustainability Project Manager)	Full Time	39, 133, 175	Y			new	61,000	62,220	63,464	64,734	66,029	67,350	
rector of Finance (Public Works)	Full Time	138	N	63 240	64,506	65,796	67,112	68,454	69,823	71,220	eliminated	07,330	,
rector of Financial & Program Management	Full Time	5, 63	N	61,410	62,660		07,112	00,404	09,023	71,220	eliitiitialeu		
			Y			title change	57.401	E0 E40	E0 700	00.044	CC EE 1	67.005	
rector of Financial Services	Full Time	116, 140		54,090	55,172	56,275	57,401	58,549	59,720	60,914	66,554	67,885	
rector of Financial Services (Park Administration)	Full Time	140	Y	55,322	56,446	57,575	58,726	59,901	61,099	62,321	66,554	67,885	
rector of Financial Services (Water Utility)	Full Time	140	Y	57,931	59,098	60,280	61,486	62,715	63,970	65,249	66,554	67,885	
rector of Golf Operations	Full Time		Y	55,864	56,992	58,132	59,294	60,480	61,690	62,924	64,182	65,466	
rector of Human Resources	Full Time	3	Y	61,910	80,002	81,602	83,234	84,899	86,597	88,329	90,096	91,898	
rector of Human Rights	Full Time	29, 66, 98	Y	53,186	54,262	55,347	59,221	60,405	61,614	70,000	71,400	72,828	
rector of Information Technology	Full Time	3, 71	N	67,011	87,000	88,740	90,515	eliminated					
rector of Infrastructure	Full Time	132	Y						title change	73,440	74,909	76,407	
rector of Marketing - Public Works (formerly Public Information Officer - Public Works)	Full Time	206	Y								title change	67,018	
rector of Marketing & Promotions	Full Time	36	Y	49,502	50,518	51,528	52,559	53,610	54,682	55,776	56,892	58,030	
rector of Neighborhood Development	Full Time	153	Y		new	69,721	71,115	72,538	76,000	77,520	79,070	80,651	
rector of Office of Sustainability	Full Time	38, 66	Y			new	75,737	77,252	78,797	80,373	81,980	83,620	
rector of Operations - Venues	Full Time	181	Y							new	90,000	91,800)
rector of Parks & Recreation	Full Time		N	74,047	75,530	77,041	title change						
rector of Planning	Full Time	153	Y			new	71,115	72,537	76,000	77,520	79,070	80,651	
rector of Public Works	Full Time	3, 26	Y	81,135	108,248	110,413	110,413	112,621	114,874	117,171	119,514	121,904	
rector of Purchasing	Full Time	168, 172	Ý	2.,.23	10,2.0	,		,	, ,	new	80,000	81,600	
rector of Purchasing & Logistics (Police Dept)	Full Time	186	Y								new	70,000	
rector of Records Bureau (now Director of Civilian Services)	Full Time	88	N	41,616	42,458	43,307	44,173	45,057	47,797	title change		70,000	
rector of Recreation	Full Time	14	Y	61,483	62,738	67,000	68,340	69,707	71,101	72,523	73.973	75,452	
	Full Time	119	V V	01,403	02,730	07,000	00,340	03,707	new	97,238	99.183	101,167	
rector of Redevelopment Engineering	Full Time	174	Y						title change	77.520	72,000	73,440	
rector of Redevelopment Engineering			Y				56.753	57,000				62,661	
rector of Redevelopment Finance (formerly Director II - Admin/Finance Team)	Eul Time		Y			new		57,888 73,440	59,046 74,909	60,227	61,432	62,661 79,494	
rector of Redevelopment Finance (formerly Director II - Admin/Finance Team) rector of Safety & Risk	Full Time	40, 66				new	72,000	73 440	74 909	76,407	77,935	79.494	
rector of Redevelopment Finance (formerly Director II - Admin/Finance Team) rector of Safety & Risk rector of SCADA Information Systems	Full Time	45	Y	17.100	10.100			70,770	7 1,000				
rector of Redevelopment Finance (formerly Director II - Admin/Finance Team) rector of Safety & Risk rector of SADA Information Systems rector of SCADA Information Systems	Full Time Full Time	45 1	N	47,136	48, 100	49,062	title change	76,776					
rector of Redevelopment Finance (formerly Director II - Admin/Finance Team) rector of Safety & Risk rector of SCADA Information Systems rector of Secretarial Services rector of Services	Full Time Full Time Full Time	45 1 132	N Y	47,136	48,100			70,770	title change	73,440	74,909	76,407	
rector of Redevelopment Finance (formerly Director II - Admin/Finance Team) rector of Safety & Risk rector of SCADA Information Systems rector of Secretarial Services rector of Services rector of Services rector of Solid Waste (Formerly Director of Solid Waste Operations)	Full Time Full Time Full Time Full Time	45 1 132 132, 163, 199	N Y Y		·	49,062	title change		title change title change	73,440 65,400	74,909 69,000	76,407 73,140)
rector of Redevelopment Finance (formerly Director II - Admin/Finance Team) rector of Safety & Risk rector of SADA Information Systems rector of Secretarial Services rector of Services rector of Services rector of Solid Waste (Formerly Director of Solid Waste Operations) rector of Streets & Sewers	Full Time Full Time Full Time Full Time Full Time Full Time	45 1 132	N Y Y Y	68,193	69,576	49,062 70,968	title change 75,936	77,455	title change title change 81,500	73,440 65,400 83,130	74,909 69,000 84,793	76,407 73,140 86,489	
rector of Redevelopment Finance (formerly Director II - Admin/Finance Team) rector of Safety & Risk rector of SCADA Information Systems rector of Secretarial Services rector of Services rector of Services rector of Solid Waste (Formerly Director of Solid Waste Operations)	Full Time Full Time Full Time Full Time	45 1 132 132, 163, 199	N Y Y		·	49,062	title change		title change title change	73,440 65,400	74,909 69,000	76,407 73,140	

City of South Bend, Indiana
2019 Nonbargaining Salary Ordinance Schedule - As of 9/17/18

Maximum Salaries

Over 2%
New Position
New Title

Maximum Salaries				New Title									
Job Title	Status	Notes *	Current ?	2011 Salary	2012 Salary	2013 Salary	2014 Salary	2015 Salary	2016 Salary	2017 Salary	2018 Salary	2019 Salary	2019 % Increase
Director of Utility Safety	Full Time	112	Y					new	53,500	54,570	55,661	56,774	2.00%
Director of Wastewater	Full Time	61	N	66,065	67,392	68,740	title change						
Director of Wastewater Maintenance	Full Time	114	Y	58,695	59,878	61,076	62,297	63,543	70,000	71,400	72,828	74,285	2.00%
Director of Water Quality & Laboratory	Full Time	110	Y					new	70,000	71,400	72,828	74,285	2.00%
Director of Water Works	Full Time	29, 75	N	67,011	68,354	69,721	81,000	eliminated	21.221				
Director of Zoo	Full Time		N	55,822	56,940	58,079	59,241	60,426	61,634	eliminated	40.054	40.000	0.000
Distribution Records Drafter Distribution System Specialist	Full Time Full Time	109	Y	36,780	37,518	38,268	39,034	39,814 new	40,611 66,000	41,423 67,320	42,251 68,666	43,096 70,039	2.00%
Distribution System Specialist Diversity Compliance/Inclusion Officer	Full Time	24, 90	Y		new	41,600	42,432	43,281	75,000	76,500	78,030	70,039	2.00%
Division Director of Environmental Services	Full Time	29,61,66,74	N	70,227	71,656	73,089	78,205	eliminated	73,000	70,500	70,030	73,031	2.007
Economic Empowerment Specialist	Full Time	153	Y	10,221	new	50,786	51,802	52.838	53,895	54,972	56,071	57,192	2.00%
Engagement Specialist	Full Time	194	Y			00,700	0.,002	02,000	00,000	01,012	new	57,192	100.00%
Engineer Aide IV	Full Time		Y	36,780	37,518	38,268	39,034	39,814	40,611	41,423	42,251	43,096	2.00%
Engineer I	Full Time	65	Y				new	64,000	65,280	66,586	67,918	69,276	2.00%
Engineer II	Full Time		Y	64,377	65,676	66,990	68,329	69,696	71,090	72,512	73,962	75,441	2.00%
Engineer Inspector	Full Time	32	N	37,789	38,558	39,329	title change						
Event Service Technician I	Full Time		Y	24,449	24,960	25,459	25,968	26,488	27,018	27,558	28,109	28,671	2.00%
Event Service Technician II	Full Time		Y	27,831	28,392	28,960	29,539	30,130	30,732	31,347	31,974	32,613	2.00%
Evidence Technician	Full Time	88	Y	33,948	35,542	36,253	36,978	37,717	40,010	40,810	41,626	42,459	2.00%
Executive Administrative Assistant	Full Time	105	Y					new	40,508	41,318	42,144	42,987	2.00%
Executive Assistant	Full Time	43, 117	,			new	45,000	45,900	46,818	53,575	54,647	55,740	2.00%
Executive Assistant - DCI - (Adm & Finance Team)	Full Time	65, 154	N	47.400	40.400	40.000	new 50.043	51,044	52,065	53,106	eliminated	EE 051	0.000
Executive Assistant and Director of Special Projects Executive Director of Community Investment	Full Time Full Time	1, 3, 62 3, 5, 26	Y	47,136 90,941	48,100 94,500	49,062 96,390	50,043 96,390	51,044 98,318	52,065 100,284	53,106 102,290	54,168 104,336	55,251 106,423	2.00%
Executive Director of Community Investment Executive Director Venues, Parks & Arts	Full Time	29,64,98,114	Y	90,941	94,500	96,390 new	96,390	98,318	93,636	102,290	117,300	119,646	2.00%
Financial Specialist I	Full Time	23,04,30,114	Y	31.111	31.746	32.381	33.029	33.689	34,363	35.050	35.751	36.466	2.00%
Financial Specialist II	Full Time		Y	33,934	34,632	35,325	36,031	36,752	37,487	38,237	39,002	39,782	2.00%
Financial Specialist III	Full Time		Y	37,977	38,740	39,515		41,111	41,933	42,772	43,627	44,500	2.00%
Financial Specialist IV	Full Time	20, 44	Y	42,058	42,899	43,757	44,632	45,525	46,435	47,364	48,311	49,277	2.00%
Financial Specialist Senior	Full Time		Y	48,077	49,062	50,043	51,044	52,065	53,106	54,168	55,251	56,356	2.00%
Fingerprint/Photo Technician	Full Time		Y	32,896	33,566	34,237	34,922	35,621	36,333	37,060	37,801	38,557	2.00%
Firearms IBIS/NIBIN Tech	Full Time	134, 146	Y						title change	37,060	45,000	45,900	2.00%
Fiscal Officer	Full Time	41, 138	N			new	52,180	53,224	54,288	55,374	eliminated		
Fiscal Officer/Business Analyst	Full Time	65, 138	N			new	54,570	55,661	56,775	57,910	eliminated		
Foreman IV	Full Time	118	Y	37,101	37,856	38,613	39,385	40,173	40,977	47,892	48,850	49,827	2.00%
Foreman V	Full Time	56, 118	Y	41,829	42,666	43,519	44,390	45,278	46,183	47,892	48,850	49,827	2.00%
Forensic Lab Tech	Full Time	149	Y							new	60,000	61,200	2.00%
Forensic Scientist / Firearm & Tool Mark Examiner	Full Time	145	Y	51,714	52,754	53,809	54,885	55,983	57,103	58,245	73,000	74,460	2.00%
Forensic Scientist / Firearm & Tool Mark Examiner Trainee	Full Time	145	Y	51,714						new	60,000	61,200	2.00%
General Manager - Venues	Full Time	181	Y	= 1 = 1 =						new	98,500	100,470	2.00%
GIS Manager GIS Specialist - Senior	Full Time Full Time		Y	54,913	56,030	57,151	58,294	59,459	60,649	61,862 50.092	63,099 51.094	64,361 52,116	2.00%
Grants Administrator	Full Time	115	Y	44,464	45,370	46,277	47,203	48,147	49,110	60,456	61,665	62,898	2.00%
Graphic Designer	Full Time	130	Y						title change new	47,892	48,850	49,827	2.00%
Greenskeeper	Full Time	130	Y	40,337	41,158	41,981	42,821	43,677	44,551	45,442	46,351	47,278	2.00%
Hearing Secretary	Full Time	104	, Y	40,337	41,130	41,301	42,021	new	38,694	39,468	40,257	41,062	2.00%
Historic Preservation Administrator	Full Time	157	Ý						00,007	new	56,071	57,192	2.00%
Historic Preservation Specialist	Full Time	157	Y							new	42,000	42,840	2.00%
Horticulturist Tech	Full Time	136	Y						new	47,892	48,850	49,827	2.00%
Housing Counselor	Full Time	153, 193	Y		new	54,870	55,967	57,087	58,228	59,393	60,581	67,049	10.68%
Housing Specialist Senior	Full Time	5, 63	N	49,447	50,440	title change							
Housing Specialist V	Full Time	5, 63	N	41,918	42,770	title change							
Housing Specialist VI	Full Time	5, 63	N	44,509	45,422	title change							
Human Resource Generalist - Senior (Public Safety Focus)	Full Time	91	Y					new	60,000	61,200	62,424	63,672	2.00%
Human Resources Generalist	Full Time	65	Y				new	33,000	33,660	34,333	35,020	35,720	2.00%
Human Resources Generalist/Benefits Coordinator	Full Time Full Time	89 13, 63	Y	42,056	42,900	43,758	44.000	new 45,526	40,000 46,436	40,800 47,365	41,616 48,312	42,448 49,278	2.00%
Human Resources Specialist IV HVAC Technician	Full Time	13, 63	Y	42,056	42,900	43,758	44,633	40,026	46,436 new	47,365 47.892	48,312 48.850	49,278	2.00%
Industrial Pretreatment Specialist 1	Full Time	129	Y	46,818	47,762	48,717	49,692	50.685	51,699	52,733	53,788	54,864	2.00%
Intake Officer/Investigator	Full Time		v	31.014	31,642	32,275	32.920	33.579	34.250	34,935	35,634	36.347	2.00%
Internal Auditor	Full Time	63	Y	53,581	54,678	55,772	56,887	58,025	59,185	60,369	61,576	62,808	2.00%
Inventory Control Technician II	Full Time		Y	32,653	33,332	33,999	34,679	35,372	36,080	36,801	37,537	38,288	2.00%
Investigator II	Full Time		Y	35,543	36,270	36,995	37,735	38,490	39,260	40,045	40,846	41,663	2.00%
Investigator III	Full Time		Y	new	38,584	39,356	40,143	40,946	41,765	42,600	43,452	44,321	2.00%
Investigator IV	Full Time		Y	40,073	40,898	41,716	42,550	43,401	44,269	45,155	46,058	46,979	2.00%
Investigator V	Full Time		Y	42,053	42,900	43,758	44,633	45,526	46,436	47,365	48,312	49,278	2.00%
Investigator VI	Full Time	83	Y					new	47,589	48,541	49,512	50,502	2.00%
Laboratory Technician	Full Time		Y	29,658	30,264	30,869	31,487	32,116	32,759	33,414	34,082	34,764	2.00%
Latent Fingerprint Examiner	Full Time	88, 147	Y	33,948	35,542	36,253	36,978	37,717	40,010	40,810	55,000	56,100	2.00%
Licensing & Registration Administrator (formerly Business License Administrator)	Full Time	28	Y	new	31,070	31,691	45,390	47,224	48,168	49,132	50,115	53,623	7.00%
License Clerk	Full Time	63	Y	33,936	34,632	35,325	36,031	36,752	37,487	38,237	39,002	39,782	2.00%
Locator Maintenance Foreman II	Full Time Full Time		Y	37,469 33,538	38,220 34,216	38,984	39,764	40,559	41,371	42,198	43,042 38,533	43,903 39,304	2.00%
Maintenance Foreman II Maintenance Technician	Full Time	181	Y	33,338	34,216	34,900	35,598	36,310	37,036	37,777 new	38,533 50,000	39,304 51.000	2.00%
Manager - Animal Shelter	Full Time	30	Y			new	47,501	48,451	49,420	50,408	51,416	52,444	2.00%
Manager - Applications	Full Time	132	Y			new	47,301	40,401	title change	66,254	67,579	68.931	2.00%
Manager - Applications Manager - Assistant Animal Shelter	Full Time	31, 68	Y			new	40,000	40,800	41,616	42,448	43,297	44,163	2.00%
Manager - Assistant Facility Operations	Full Time	57,00	Y	31,620	32,266	32,911	33,570	34,241	34,926	35,624	36,336	37,063	2.00%
Manager - Benefits	Full Time	27, 89, 143	Y	31,320	32,230	new	55,000	56,100	title change	reinstated	59,466	60,655	2.00%
Manager - Billing and Customer Accounts	Full Time	201	Y				22,220	22,.20			title change	58,566	6.00%
Manager - Box Office	Full Time	36, 63	N	37,083	37,830	38,587	title change				, J.		
	*		*										

City of South Bend, Indiana
2019 Nonbargaining Salary Ordinance Schedule - As of 9/17/18

Maximum Salaries

Over 2%

New Position

New Title

Job Title fanager - Business Development	Status Full Time	Notes *	Current ?	2011 Salary	2012 Salary	2013 Salary 59,537	2014 Salary 60,728	2015 Salary 61,942	2016 Salary 63,181	2017 Salary 64,445	2018 Salary 65,734	2019 Salary 67,049	% Inc
lanager - Business Development lanager - CSO Operations	Full Time	153	Y Y	53,778	54,860	55,957	57,076	58,218	59,382	60,570	61,781	63,017	
anager - C30 Operations anager - Customer Service	Full Time	60, 162, 200	Y	43,334	44.226	45.111	46,013	46.933	47,872	48.829	51,760	56.500	
anager - Data & GIS	Full Time	132	Y	40,004	44,220	40,111	40,013	40,333	title change	66,254	67,579	68,931	
anager - Data & GIS anager - Employment (Human Rights)	Full Time	151	Y						uue change	00,234 new	53.397	54.465	
anager - Employment (numan riights) anager - Environmental Compliance	Full Time	29, 66	Y	56,986	59,566	60,757	65,010	66,310	67,636	68,989	70,369	71,776	
	Full Time		Y	30,980	59,500	60,757	65,010	00,310		47.892			
lanager - Events		130					57,000	50.450	new		48,850	49,827	
lanager - Facilities	Full Time	50	Y			new	57,996	59,156	60,339	61,546	62,777	64,033	
fanager - Facility Operations	Full Time		Y	44,755	45,656	46,569	47,501	48,451	49,420	50,408	51,416	52,444	
lanager - Facility Operations (MPAC)	Full Time	86	Y					title change	57,665	58,818	59,994	61,194	
lanager - Golf Course/Rink	Full Time		N	49,620	50,622	51,634	52,667	53,720	54,795	eliminated			
fanager - Housing (Human Rights)	Full Time	151	Y							new	53,397	54,465	
lanager - Inclusion Project	Full Time	205	Y								new	52,000	
lanager - Industrial Pretreatment	Full Time	111	Y					new	59,000	60,180	61,384	62,612	
lanager - Infrastructure	Full Time	132	Y						title change	66.254	67,579	68.931	
lanager - Interactive Marketing	Full Time	36	Y			new	35,815	36,531	37,262	38,007	48,850	49,827	
lanager - Maintenance	Full Time	114	Ý	52,211	53.274	54,339	55,426	56,535	63,000	64,260	65,545	66,856	
	Full Time	114	, V	52,211	53,274	54,339	55,426	56,535	57,665	58,819	59,995	61,195	
lanager - Maintenance (MPAC)		188	Y	52,211	53,274	54,339	33,420	30,333	57,005	56,619			
lanager - Marketing	Full Time		<u> </u>								title change	58,030	
lanager - Meter Service	Full Time	201	Y								title change	66,855	
fanager - Neighborhood Grants	Full Time	153, 192	Y		new	50,786	51,802	52,838	53,895	54,972	60,581	67,049	
lanager - Office	Full Time		Y	32,424	33,098	33,760	34,435	35,124	35,826	36,543	37,274	38,019	
lanager - Operations	Full Time	29, 50	Y	57,083	58,240	59,405	64,664	65,957	67,276	68,622	69,994	71,394	
lanager - Operations - AmeriCorps	Full Time	183	Y							new	40,000	40,800	1
lanager - Operations - Distribution	Full Time	132	Y						title change	65,400	66,708	68,042	
lanager - Operations - Forester	Full Time	29, 66, 69	Y	51,733	52,780	53,836	55,751	59,156	60,339	61,546	62,777	64,033	
lanager - Operations - Forester lanager - Park Grounds Manager	Full Time	50	Y	31,733	32,760	03,630 new	57.996	59,156	60,339	61,546	62,777	64,033	
				20.545	39.286					01,546	02,777	04,033	
lanager - Parts Maintenance	Full Time	113	N	38,515		40,072	40,873	41,691	title change		. P		
fanager - Performance Improvement	Full Time	12, 117, 138	N		new	67,626	68,979	70,358	71,765	73,440	eliminated		
fanager - Permits	Full Time		Υ	43,015	43,888	44,766	45,661	46,574	47,506	48,456	49,425	50,414	
fanager - Print Shop	Full Time		Y	41,829	42,666	43,519	44,390	45,278	46,183	47,107	48,049	49,010	
lanager - Production	Full Time	84, 118	Y	36,435	37,180	37,924	38,682	39,456	46,750	47,892	48,850	49,827	
lanager - Property & Evidence	Full Time	126	Y						title change	43,000	43,860	44,737	
lanager - Property Development	Full Time	153	Y			new	60,728	61,943	63,181	64,445	65,734	67,049	
lanager - Public Construction	Full Time	700	v	58,939	60,138	61,341	62,568	63,819	65,095	66,397	67,725	69,080	
lanager - Purchasing	Full Time	168	Y	56,744	60,008	61,208	62,432	63,681	64,955	66,254	67,579	68,931	
			Y	50,744	60,008	61,208	02,432						
fanager - Records Bureau	Full Time	92						title change	36,645	37,378	38,126	38,889	'
lanager - Safety & Risk	Full Time	40	N	48,170	52,000	53,040	title change						
fanager - Service Contracts & General Supplies	Full Time	165, 172	Y							new	60,000	61,200	
lanager - Service Line Repair	Full Time	201	Y								title change	66,855	
lanager - Services	Full Time	132	Y						title change	59,307	60,493	61,703	:
lanager - Sewer Operations	Full Time		Y	57,083	60,008	61,208	62,432	63,681	64,955	66,254	67,579	68,931	
lanager - Solid Waste Operations	Full Time		Y	54,854	55,952	57,071	58,212	59,377	60,564	61,776	63,012	64,272	
lanager - Special Events	Full Time	188	Y								title change	58,030	1
lanager - Streets	Full Time	131	Y	54.854	55.952	57.071	58.212	59,377	60.564	65,400	66,708	68.042	
lanager - Traffic & Lighting	Full Time	131	Y	54,854	55,952	57,071	58,212	59,377	60,564	65,400	66,708	68,042	
lanager - Utility Purchasing & Storeroom	Full Time	113	Y	01,001	00,002	07,077	00,2 12	new	51,000	52,020	53,060	54,121	
lanager - Wireless Construction	Full Time	173	Y					77047	01,000	new	66,000	67,320	
lanager - wireless Construction lanager I - Assistant Box Office	Full Time	1/3		30.120	30.732	31.347	31.974	32.613	33,265	33.931	34.610	35.302	
			Y										
lanager II - Assistant Box Office	Full Time		Υ	33,671	34,346	35,033	35,734	36,448	37,177	37,921	38,679	39,453	
farketing and Education Curator	Full Time	49	N	37,805	38,584	39,356	title change						
aturalist	Full Time		Y	32,252	32,916	33,574	34,246	34,931	35,629	36,342	37,069	37,810	
eighborhood Program Specialist	Full Time	153	Y		new	45,390	46,298	47,224	48,168	49,132	50,115	51,117	
etwork Engineer	Full Time	29, 66	Y	52,602	53,664	54,737	58,569	59,740	60,935	62,154	63,397	64,665	
perations Analyst (Code)	Full Time	65, 169	Y	,	,,	3.,,	new	50,000	51,000	52,020	57,222	58,366	
Irdinance Violations Bureau Clerk	Full Time	29, 204	Y	32.529	33,202	33,866	39,643	40,436	41,245	42,069	42,910	46,910	
aralegal	Full Time	117	Y	39,959	40.768	41.583	42,415	43,263	44,129	53,575	54,647	55,740	
lanner VI	Full Time	5, 63	N	48,793	49,790	title change	42,410	40,203	44,129	33,373	54,047	33,740	
			N Y	46,793	49,790	uue criange			new	40.000	43.860	50.000	
olice Crime Intelligence Analyst	Full Time	128, 189							new	43,000			
olice Crime Intelligence Analyst (Social Media)	Full Time	190	Y								new	50,000	
reventative Maintenance Coordinator	Full Time		Y	36,665	37,414	38,162	38,926	39,704	40,498	41,308	42,134	42,977	
rincipal Planner	Full Time	153	Y			new	55,967	57,086	58,228	59,393	65,734	67,049	
rint Shop Technician	Full Time		Y	34,340	35,048	35,749	36,464	37,193	37,937	38,696	39,470	40,259	
rogram Coordinator	Full Time	46, 118	Y			new	33,272	33,937	34,616	47,892	48,850	49,827	- [
rogram Director - AmeriCorps	Full Time	183	Y						. /	new	55,000	56,100	
rogrammer Analyst I	Full Time		Y	40,827	41,652	42,485	43,335	44,201	45,085	45,987	46,907	47,845	
rogrammer Analyst II	Full Time		Y	42,577	43,446	44,315	45,201	46,105	47,027	47,968	48,927	49,906	
roject Analyst VI	Full Time	5, 63	N	42,577	42,094	title change	40,201	40, 100	41,027	47,300	40,327	43,300	
	Full Time												
roject Analyst VIII		5, 63	N	44,579	45,474	title change							
roject Inspector	Full Time	93, 117	Y	40.0:-	40.0	44-63		title change	50,602	53,132	54,195	55,279	
roject Inspector I	Full Time	93	N	43,015	43,888	44,766	45,661	46,574	title change				
roject Inspector II	Full Time	93	N	45,819	46,748	47,683	48,637	49,609	title change				
1	Full Time	32	Y	47,289	48,256	49,221	50,206	51,210	52,234	53,279	54,345	55,432	
roject Manager	Full Time	153	Y		new	50,786	51,802	52,838	53,895	54,972	56,071	57,192	
		153	Y		new	50,786	51,802	52,838	53,895	54,972	56,071	57,192	
roperty Development Analyst	Full Time		1	31,854	32,500	33,150	33,813	34,489	35,179	35,883	36,601	37,333	
roperty Development Analyst roperty Inspector	Full Time							34,409	30,179	30,003			
roperty Development Analyst roperty Inspector roperty/Evidence Custodian- Senior	Full Time	101	Y	31,654	02,000				title change	26 425	26 040		:
roperty Development Analyst roperty Inspector roperty/Evidence Custodian- Senior ublic Access Coordinator	Full Time Full Time	121	Y						title change	36,125	36,848	37,585	
roject Manager roperty Development Analyst roperty/ Inspector roperty/Evidence Custodian- Senior ublic Acess Coordinator ublic Assistance Clerk II (now Records Specialist)	Full Time Full Time Full Time		Y N	27,083	27,638	28,191	28,755	29,330	29,916	title change		37,585	
roperty Development Analyst roperty Inspector roperty[Fictence Custodian- Senior ublic Access Coordinator ublic Assistance Clerk II (now Records Specialist) ublic Relations Specialist	Full Time Full Time Full Time Full Time	63	Y N Y						29,916 43,650	title change 44,523	45,413	37,585 46,321	
roperty Development Analyst roperty Inspector roperty/Evidence Custodian- Senior ublic Access Coordinator ublic Assistance Clerk II (now Records Specialist)	Full Time Full Time Full Time		Y N	27,083	27,638	28,191	28,755	29,330	29,916	title change		37,585	

of South Bend, Indiana Nonbargaining Salary Ordinance Schedule - As of 9/17/18 Imum Salaries				Over 2% New Position New Title									
Job Title	Status	Notes *	Current ?	2011 Salary	2012 Salary	2013 Salary	2014 Salary	2015 Salary	2016 Salary	2017 Salary	2018 Salary	2019 Salary	2019 % Increa
Public Works Safety Coordinator Quality Assurance Distribution Technician	Full Time Full Time	102	N	44,038 37,101	44,928 37,856	45,827 38,613	46,743 39,385	47,678 40,173	eliminated 40,977	41,796	42,632	43,485	2.
Quality Assurance Distribution Technician	Full Time	73	N	39,729	40,534	41,345	42,172	eliminated	40,377	41,730	42,032	43,403	۷.
Radio Equipment Installation Technician	Full Time	197	Y								new	45,000	100
Radio Technician I	Full Time		Y	42,193	43,056	43,917	44,795	45,691	46,605	47,537	48,488	49,458	2
Radio Technician II	Full Time		Y	43,575	44,460	45,349	46,256	47,181	48,125	49,087	50,069	51,070	2
Radio Technician III Records Specialist	Full Time Full Time	120, 184	Y	46,865	47,814	48,770	49,746	50,741	51,755 title change	52,791 33,000	53,847 33,660	54,924 36,285	7
Residential Combination Inspector	Full Time	96	Ý					new	46,774	47,710	48,664	49,637	
Residential Marketing Specialist	Full Time	5, 63	N	57,222	58,370	title change					-,	.,	
Sales/Event Associate	Full Time	36	N	33,747	34,424	35,112	title change						
SCADA Instrument Specialist	Full Time		Y	49,611	50,622	51,634	52,667	53,720	54,795	55,891	57,009	58,149	
Secretary II Secretary III	Full Time Full Time	35	Y	25,256 26,527	25,766 27,066	26,281 27,607	26,807 28,159	27,343 28,723	27,890 29,297	28,448 29,883	29,017 30,481	29,597 31,091	
Secretary IV	Full Time	30	Y	28,151	28,730	29,305	29,891	30,489	31,098	31,720	32,354	33,001	
Secretary of the Board	Full Time	62	N	39,729	40,534	41,345	title change	50,700	01,000	01,720	02,007	00,007	
Secretary V	Full Time		Y	29,659	30,264	30,869	31,487	32,116	32,759	33,414	34,082	34,764	
Security Guard	Full Time	181	Y							new	37,000	37,740	
Senior Planner (formerly Associate I - DCI - (Planning Team))	Full Time	153	Y		new	50,786	51,802	52,838	53,895	54,972	60,581	61,793	
Senior Purchasing Agent Site Acquisition Specialist	Full Time Full Time	166, 172 173	Y							new	50,000 67,000	51,000 68,340	
Special Events Assistant	Full Time	1/3	Y	35,906	36,634	37,367	38,114	38,876	39,654	40,447	41,256	42,081	
Specialist of Infrastructure	Full Time	132	Y	55,555	30,004	37,007	30,117	30,0.0	title change	54,686	55,780	56,896	
Specialist of Services	Full Time	132	Y						title change	54,686	55,780	56,896	
tock Room & Safety Coordinator	Full Time		Y	44,037	44,928	45,827	46,743	47,678	48,632	49,604	50,596	51,608	
Superintendent - Maintenance	Full Time	48	N	55,864	56,992	58,132	title change	62 720	62.005	CF 0C4	CC ECO	a line in a ta al	
Superintendent - Park Maintenance Superintendent II	Full Time Full Time	48, 187	N	44,211	45,110	new 46,012	61,500 46,932	62,730 47,871	63,985 48,829	65,264 49,805	66,569 50,801	eliminated 51,817	
Superintendent III	Full Time		Y	45,651	46,566	47,497	48,447	49,416	50,405	51,413	52,441	53,490	
Superintendent IV	Full Time	53	Y	10,001	10,000	new	51,000	52,020	53,060	54,122	55,204	56,308	
Superintendent V	Full Time		Y	50,097	51,116	52,138	53,181	54,245	55,330	56,436	57,565	58,716	
upervisor - 311 Customer Service	Full Time	78	Y				new	46,267	47,192	48,136	49,099	50,081	
tupervisor - Accounts Payable	Full Time	50	Y	42,058	43,550	44,421	45,309	46,216	47,140	48,083	49,045	50,026	
Supervisor - Administrative Assistant Supervisor - Assistant Program	Full Time Full Time	52 55	Y			new	34,500 33,272	35,190 33,937	35,894 34,616	36,612 35,309	37,344 36,015	38,091 36,735	
Supervisor - Assistant Program Supervisor - Athletic	Full Time	118	Y	39,541	40,352	41,159	41,982	42,822	43,678	47,892	48,850	49,827	
upervisor - Center	Full Time	47, 118	Y	39,541	40,352	41,159	41,982	42,822	43,678	47,892	48,850	55,000	1
Supervisor - Communication I	Full Time	21	Y	40,303	41,132	46,000	46,920	47,858	48,816	49,792	50,788	51,804	
upervisor - Communication II	Full Time	21	Y	40,839	41,678	47,500	48,450	49,419	50,407	51,416	52,444	53,493	
Supervisor - Crime Laboratory	Full Time	146	Y	50,938	51,974	53,013	54,074	55,155	56,258	57,383	69,000	70,380	
tupervisor - Customer Service	Full Time Full Time		N N	40,303	41,132	41,955	42,794	43,650 43,650	44,523 44,523	eliminated eliminated			
Supervisor - Data Processing Supervisor - Fitness	Full Time		Y	40,303 39,541	41,132 40,352	41,955 41,159	42,794 41,982	42,822	43,678	44,552	45,443	46,352	
Supervisor - Fitness/Wellness	Full Time	51	Ý	30,077	10,002	new	33,372	34,039	34,720	35,415	36,123	36,845	
Supervisor - Healthy Seniors	Full Time	47	N	33,979	34,684	title change		,,,,,					
upervisor - Maintenance Mechanic	Full Time		Y	50,097	51,116	52,138	53,181	54,245	55,330	56,436	57,565	58,716	
Supervisor - Operations	Full Time	36	Y	52,211	53,274	54,339	55,426	56,535	57,665	58,819	59,995	61,195	
Supervisor - Park Police	Full Time Full Time	56, 79	N			new	44,389	eliminated 45,277	46,183	47,106	48,048	49,009	
Supervisor - Park Ranger Supervisor - Payroll	Full Time	79 88, 141	Y	37,976	38,740	39,515	new 40,305	45,277	45,000	45,900	50,000	51,000	
Supervisor - Program	Full Time	51, 52, 118	Y	39,541	40,352	41,159	41,982	42,822	43,678	47,892	48,850	49,827	
Supervisor - Rum Village Park	Full Time	.,,	Y	36,622	37,362	38,109	38,871	39,649	40,442	41,251	42,076	42,918	
upervisor - Shelter Operations	Full Time	131	Y						title change	36,200	36,924	37,662	
Supervisor - Signal	Full Time		Y	49,611	50,622	51,634	52,667	53,720	54,795	55,891	57,009	58,149	
Supervisor - Special Events	Full Time	118	Y	38,562	39,338	40,125	40,927	41,746	42,581	47,892	48,850	49,827	
Supervisor - Youth System Specialist I	Full Time Full Time	55 16	Y	39,541	40,352 new	41,159 42,500	41,982 43,350	42,822 44,217	43,678 45,101	44,552 46,003	45,443 46,923	46,352 47,861	
System Specialist II	Full Time	10	Y	48,086	49,530	50,521	51,531	52,562	53,613	54,685	55,779	56,895	
System Specialist III	Full Time		Y	51,149	53,716	54,790	55,886	57,004	58,144	59,307	60,493	61,703	
System Specialist IV	Full Time	45	Y	56,134	60,008	61,208	62,432	63,681	64,955	66,254	67,579	68,931	
tilities System Specialist	Full Time		Y	49,042	50,024	51,024	52,045	53,086	54,148	55,231	56,336	57,463	
/iolence Prevention Coordinator I	Full Time	54	N	31,337	31,980	32,620	title change	07.000	00.756	00.505	40.040	11 10-	
/iolence Prevention Coordinator II /olunteer Coordinator	Full Time Full Time	54 152	Y	35,096	35,802	36,518	37,248	37,993	38,753	39,528	40,319 48,850	41,125	
Volunteer Coordinator Vater Quality Specialist	Full Time	63, 73	Y	50,982	52,026	53,067	54,128	55,210	56,315	new 57,441	48,850 58,590	49,827 59,762	
Vater Treatment Operator PF	Full Time	00, 70	N	40,303	41,132	41,955	42,794	43,650	44,523	eliminated	00,000	00,702	
Vater Works Special Projects Coordinator I	Full Time	63	N	39,729	40,534	41,345	42,172	43,015	43,875	eliminated			
Vater Works Special Projects Coordinator II	Full Time	63	N	43,334	44,226	45,111	46,013	46,933	47,872	eliminated			
Vorker's Compensation Specialist	Full Time	81	Y	21.225			new	35,000	35,700	36,414	37,142	37,885	
Youth Sports Coordinator Zoning Administrator (formerly Zoning & Sonices Administrator)	Full Time Full Time	54 202	N	31,337	31,980	32,620	title change	58,264	59,720	60,914	62,132	67,049	
Zoning Administrator (formerly Zoning & Services Administrator) Zoning Specialist	Full Time Full Time	202 195	Y				new	o8,264	59,720	00,914	62,132 new	67,049 57,192	10
Zoo Education Curator	Full Time	49	N				35,500	36,210	36,934	eliminated	77047	31,132	,,,
?oo Veterinarian	Full Time	23	N	54,470	55,562	83,000	84,660	86,353	88,080	eliminated			
ime Positions Receiving Benefits Chief Assistant City Attorney	Part Time	22, 25	N	41,295	42,146	42,989	eliminated						
City Attorney	Part Time	22, 117	Y	55,522	56,654	57,787	58,943	60,122	61,324	65,078	66,380	67,708	
Deputy City Attorney III	Part Time		N	35,460	36,192	36,916	37,654	38,407	39,175	eliminated	,	21,120	
Deputy City Attorney IV	Part Time		N	45,492	46,410	47,338	48,285	49,251	50,236	eliminated			
Project Manager - Part Time	Part Time	176	Y							new	39,273	40,058	

_		
I	City of South Bend, Indiana	Over 2%
-	2019 Nonbargaining Salary Ordinance Schedule - As of 9/17/18	New Position
- 1	Maximum Salaries .	New Title

				2011	2012	2013	2014	2015	2016	2017	2018	2019	2019
Job Title	Status	Notes *	Current ?	Salary	% Increase								
Other Part Time Positions													
City Engineer (hourly rate)	Part Time	6	Y		new	36.57	37.30	38.05	38.81	39.58	40.37	41.18	2.00%
Non Bargaining Maximum Hourly Rate (excluding above)	Part Time		Y	26.40	26.92	27.46	28.01	28.57	29.14	29.72	30.31	30.92	2.00%
City Minimum Wage for All Positions													
City Minimum Wage	All Positions									10.10	10.10	10.10	0.00%

* Notes

For 1-180, refer to prior year salary ordinance

2018 Revision Explanations:

- 181 new positions Century Center Reorganization effective 4/1/18
- 182 title change and salary increase from Director of Box Office Services to Director of Box Office & Event Services Venues 183 new position reimbursed by AmeriCorps program up to 66%, renewed in 3-year cycles
- 184 salary increase ability to give shift premiums for afternoons and midnights
- 185 new positions manage the City's prioritized procedures, programs and tasks in compliance with Mayoral Executive Order No. 01-2016, Diversity Ordinance, and the city-wide Diversity and Inclusion Plan
- 186 new position to civilianize the logistics coordinator position 187 title change from Superintendent-Park Maintenance to Director of Facilities & Grounds
- 188 title change reclassifying three (3) Director of Marketing & Promotions employees to Director of Experience, Manager-Marketing, and Manager-Special Events
 189 salary increase review of the position determined the wage range needs to be increased to a more competitive range
- 190 new position this position will monitor, vet, and analyze social media while collaborating with other Crime Analysts and/or officers
- 192 salary increase bring salary in line with other Manager level positions within the Department of Community Investment
- 193 salary increase bring salary in line with other Manager level positions within the Department of Community Investment as level of high responsibility warrants it 194 new position assist in researching and developing programming designed to engage and empower residents

- 195 new positions positions necessary to establish City's own Planning Commission rather than relying on Area Plan Commission 196 salary increase bring salary in line with other Director level positions to allow for the hiring and retention of skilled employees 197 new position with the change in technology and equipment, we can better serve our customers with an installation technician

- 198 new position this position will inspect and bring into compliance all historic properties within the City
 199 title change and salary increase change Director of Solid Waste Operations to Director of Solid Waste, bring the compensation closer to the industry average for this position
- 200 salary increase increase compensation to appropriately match job responsibilities
- 201 new positions reorganization, positions will have increased responsibilities 202 title change Zoning and Business Services Administrator replaced with Business Services Administrator
- 203 salary increase increase compensation to appropriately match job responsibilities

- 204 salary increase increase compensation to appropriately match job responsibilities 205 new position to assist with implementing plan to be set forth based upon results of the Disparity Study 206 title change Director of Marketing Public Works replaced Public Works Public Information Officer
- 207 salary increase increase compensation to appropriately match job responsibilities 208 eliminated Alarm Specialist
- 209 title change/salary increase position change to better align with the goals of the reorganized building department