## City of South Bend



2016 Opening Budget Presentation August 17, 2015

## Context for the 2016 City Budget



- Growth and strength South Bend's economy and population are growing & civic energy is high, while financial reserves remain healthy
- Fiscal limitations despite economic growth, property tax revenues are flat while personnel costs are rising
- Major initiatives on track major initiatives like GVI, Vacant and Abandoned Properties, and Smart Streets are proceeding with funding form 2013-2015

## Vision Principles for 2016 Budget



## Continuing our Comeback

- Inclusion ensure everyone shares in progress on jobs, safety, and quality of life
- Innovation use updated practices and technologies to deliver better services more cost-effectively
- Sustainability manage costs and investments to sustain long-term fiscal stability



## 2016 Budget Kickoff Council Priorities

- ☐ Economic Development & Job Training
- □ Public Safety, Neighborhood Patrols & Shot Spotter Program
- Investment in Parks
- □ Neighborhood Infrastructure (Curbs, Sidewalks, Light Up South Bend Program)
- ☐ City Corridors (Western Avenue & Lincoln Way)
- □ In-Fill of Lots for Vacant & Abandoned Housing
- ☐ Code Enforcement (Illegal Dumping, Graffiti & Grass Program)
- □ Diversity in City Workforce at All Levels

### 2016 Budget Highlights

#### > Economic development, jobs and workforce development

- \$50 million (inclusive of TIF and Enterprise Funds) for Community Investment
- Ignition Park development
- \$70,000 for SMART workforce training program with Work One and Ivy Tech
- Up to \$50,000 for Bridges Out of Poverty Employee Resource Network
- New dual-credit firefighter training program with the SBCSC and Ivy Tech

#### Public safety

- \$76,365,255 for Police and Fire, 25% of overall City budget
- \$165,000 for Shot Spotter
- New Senior Human Resources Generalist to focus on Public Safety
- New Hazardous Materials Response vehicle to replace aging truck over 25 years

#### > Appropriate compensation

- Raising minimum wage for city employees to \$10.10 over three years.
- Using efficiency gains to enable a 2% increase to salary caps for all nonbargaining employee groups
- Accommodating a 20% increase in health insurance charged to all departments
- Consolidating temporary, part-time positions to create 5 full-time solid waste pickers

## 2016 Budget Highlights (cont.)

#### > Diversity, inclusion, and opportunity

- New Diversity and Inclusion Officer to drive strategic initiatives across the Administration and perform duties of former Diversity Compliance Officer
- Municipal IDs available to every City of South Bend resident

#### > Better, more efficient services through innovation

- \$3.2 million for Office of Innovation and Information Technology
- Innovative financing to leverage minimal taxpayer dollars to unlock \$5M of energy efficiency renovations at Century Center

#### Sustainable fiscal path

- Balanced budget for General Fund
- Keeping other funds on track for long term balance

#### > Investing in neighborhoods

- \$1,088,750 on Vacant Properties
- \$200,000 on Light Up South Bend
- \$750,000 on Curbs and Sidewalks
- \$228,000 (net of \$192,000 matching grant from State) on Safe Routes to School

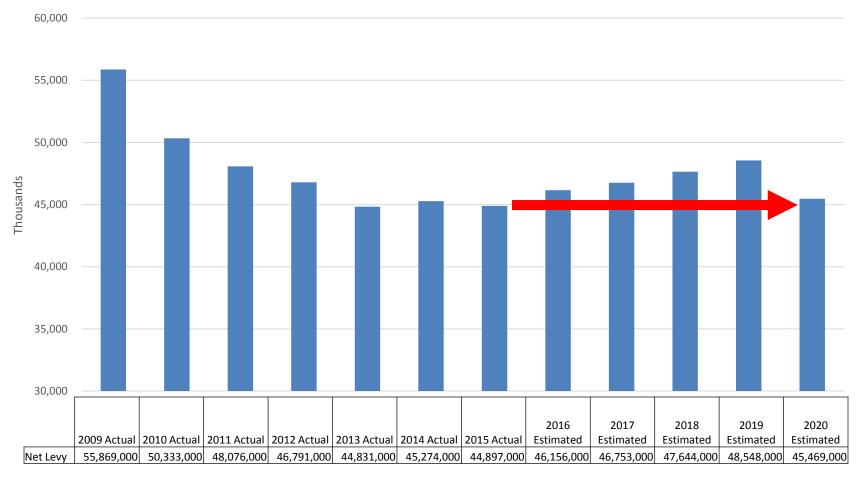
#### Parks & recreation for quality of life

- \$188,000 on Made Men Youth Mentoring Program
- Major upgrades planned for Howard Park Ice Rink and Charles Black Center using 2015 EDIT Park Bond Funds.



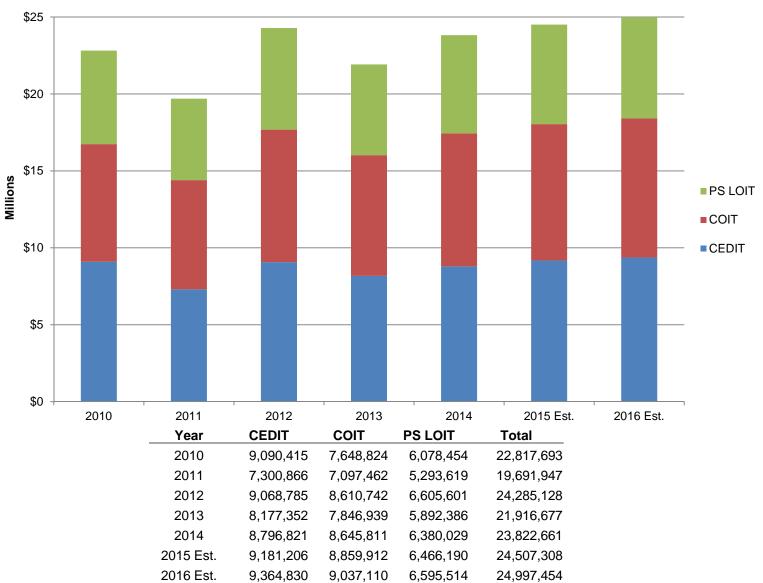
# Flat Projected Property Tax Revenues Due to State Circuit Breakers





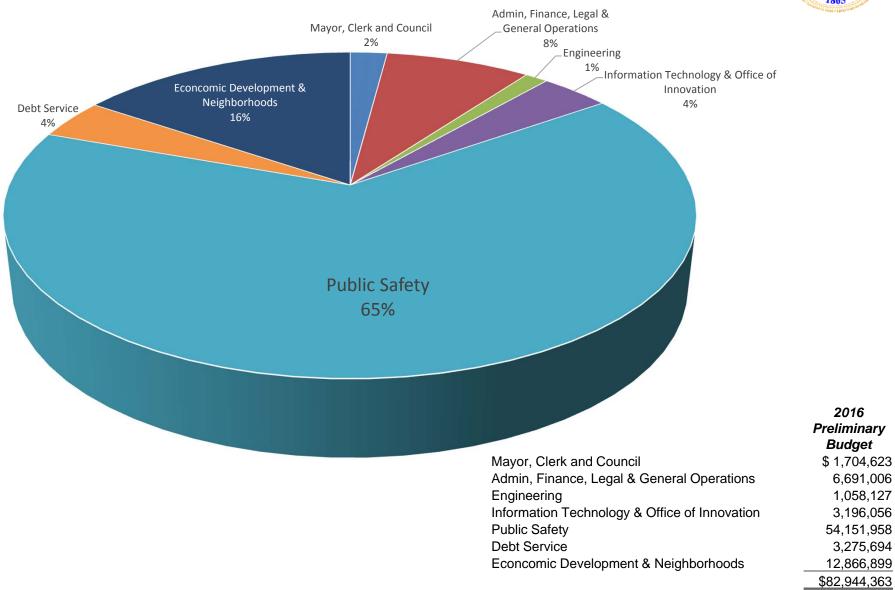
### Local Income Tax Revenue Trends 2010 - 2016





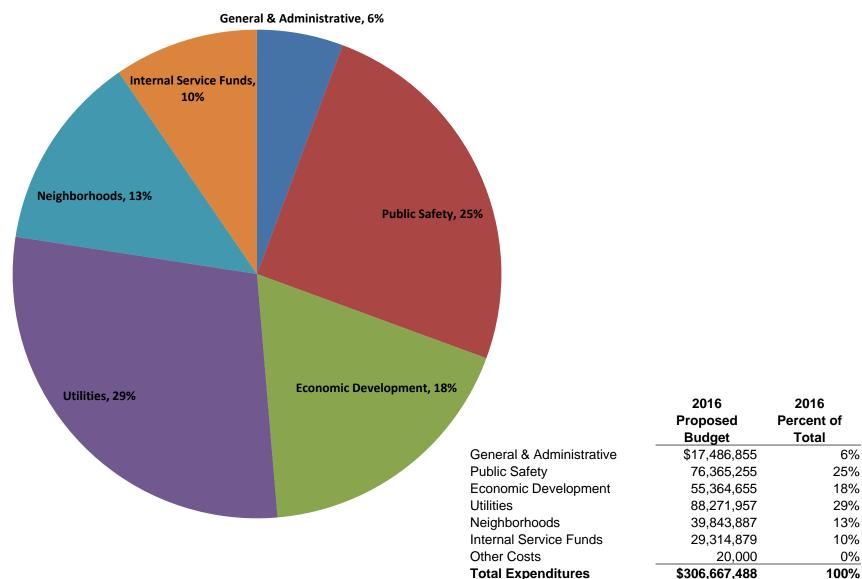
# General Fund, PS LOIT, COIT & EDIT 2016 Proposed Expenditures By Department





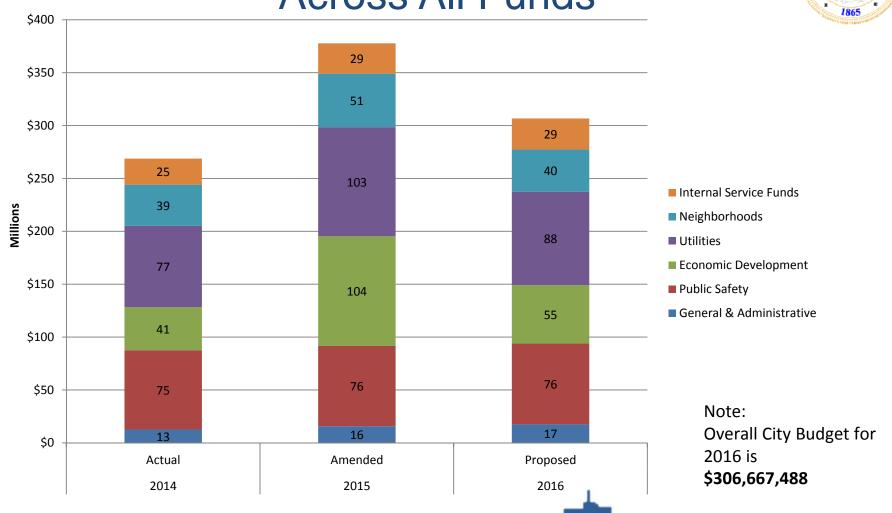
# 2016 Budgeted Expenditures Across All Funds





# 2016 Proposed Expenditures Across All Funds

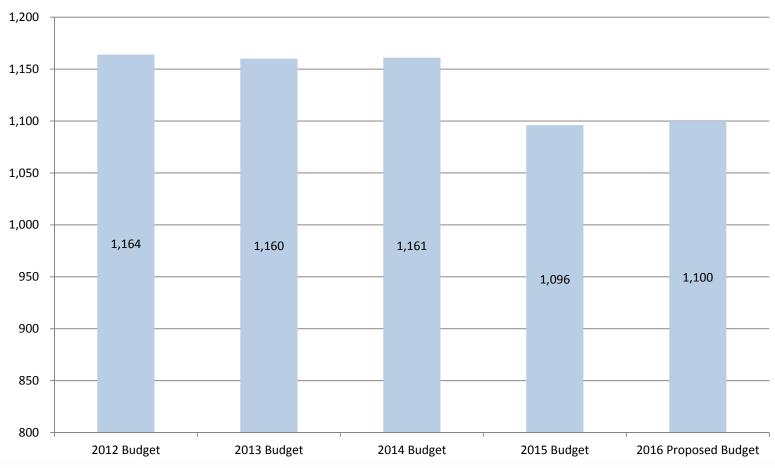




The said of the sa

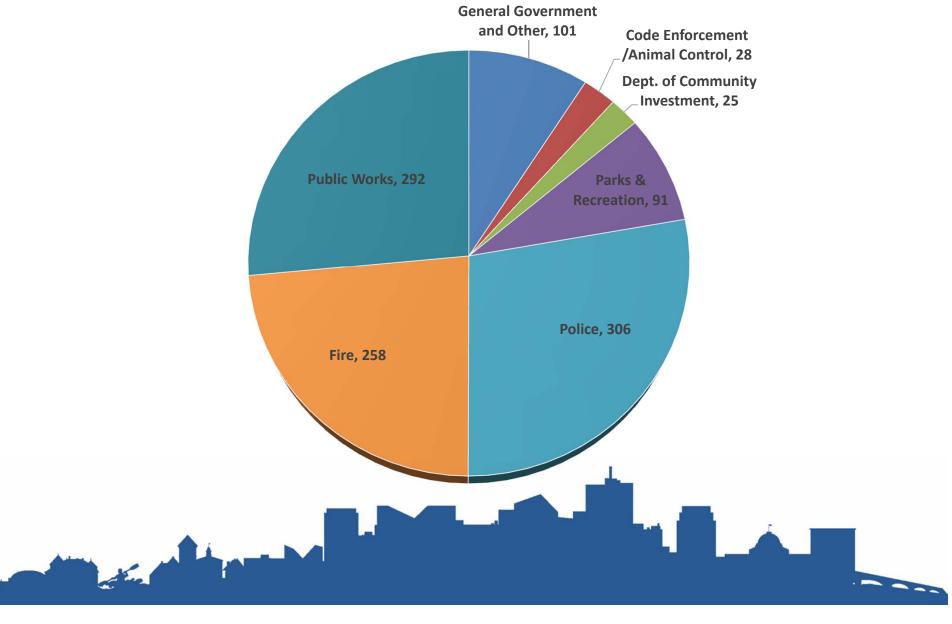
# OF SOUTH READ

## **Budgeted Full-Time Positions**



# 2016 Budgeted Full-Time Headcount Summary





### City of South Bend 2016 Proposed Budget Concluding Thoughts



- Overall City budget of \$306.7 million
  - reduced overall expenditure from 2015 due to lower capital spend
  - expenditures higher than revenue mostly due to timing of bond proceed usage for infrastructure investments
- General Fund budget of \$53.8 million is balanced (slight surplus)
- Reliance on COIT and EDIT to sustain key expenditures, while moving toward long-term balance
- City budget maintains our city's comeback through:
  - continued investment in our neighborhoods, city center, and people
  - use of technology and efficiency to drive results
  - maintaining resources needed to keep high levels of service
  - measuring our performance for continuous improvement
- We respectfully ask Council to approve our 2016 budget request

## **Appendix**



## Flat Projected Property Tax Revenues Due to State Circuit Breakers Due to State Circuit Breakers





# Flat Projected Property Tax Revenues Due to State Circuit Breakers Levies for TIF

