

Key

Existing Position, Standard Raise

Existing Position, Non-Standard Raise



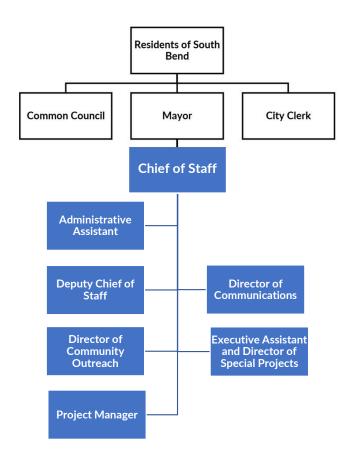
	2021 Adopted	2022 Adopted	2023 Adopted	2024 Proposed	YOY Variance
Mayor's Office					
Salaries & Wages	584,707	621,971	640,493	683,987	6.8%
Fringe Benefits	208,360	231,870	238,847	258,254	8.1%
Professional Services	7,000	7,000	7,000	7,000	0.0%
Education & Training	1,000	1,000	1,000	1,000	0.0%
Travel	5,000	3,500	5,000	5,000	0.0%
Advertising & Promotion	40,500	41,500	41,500	46,500	10.8%
Other Services & Charges	500	500	800	1,700	112.5%
Repairs & Maintenance	150	300	300	300	0.0%
Supplies	850	5,550	5,500	5,500	0.0%
Grand Total	848,067	913,141	940,440	1,005,589	7.3%

- All current staff members (8) proposed 3% increase to salary cap, including Mayor.
- Increase of intern budget from \$19k to \$40k
- Increases in membership and subscription fees









Key

Existing Position, Standard Raise

Existing Position, Non-Standard Raise




	2021 Adopted	2022 Adopted	2023 Adopted	2024 Proposed	YOY Variance
Mayor's Office					
Salaries & Wages	584,707	621,971	640,493	683,987	6.8%
Fringe Benefits	208,360	231,870	238,847	258,254	8.1%
Professional Services	7,000	7,000	7,000	7,000	0.0%
Education & Training	1,000	1,000	1,000	1,000	0.0%
Travel	5,000	3,500	5,000	5,000	0.0%
Advertising & Promotion	40,500	41,500	41,500	46,500	10.8%
Other Services & Charges	500	500	800	1,700	112.5%
Repairs & Maintenance	150	300	300	300	0.0%
Supplies	850	5,550	5,500	5,500	0.0%
Grand Total	848,067	913,141	940,440	1,005,589	7.3%

- All current staff members (8) proposed 3% increase to salary cap, including Mayor.
- Increase of intern budget from \$19k to \$40k
- Increases in membership and subscription fees









Key

Existing Position, Standard Raise

Existing Position, Non-Standard Raise




	2021 Adopted	2022 Adopted	2023 Adopted	2024 Proposed	YOY Variance
Mayor's Office					
Salaries & Wages	584,707	621,971	640,493	683,987	6.8%
Fringe Benefits	208,360	231,870	238,847	258,254	8.1%
Professional Services	7,000	7,000	7,000	7,000	0.0%
Education & Training	1,000	1,000	1,000	1,000	0.0%
Travel	5,000	3,500	5,000	5,000	0.0%
Advertising & Promotion	40,500	41,500	41,500	46,500	10.8%
Other Services & Charges	500	500	800	1,700	112.5%
Repairs & Maintenance	150	300	300	300	0.0%
Supplies	850	5,550	5,500	5,500	0.0%
Grand Total	848,067	913,141	940,440	1,005,589	7.3%

- All current staff members (8) proposed 3% increase to salary cap, including Mayor.
- Increase of intern budget from \$19k to \$40k
- Increases in membership and subscription fees









Key

Existing Position, Standard Raise

Existing Position, Non-Standard Raise




	2021 Adopted	2022 Adopted	2023 Adopted	2024 Proposed	YOY Variance
Mayor's Office					
Salaries & Wages	584,707	621,971	640,493	683,987	6.8%
Fringe Benefits	208,360	231,870	238,847	258,254	8.1%
Professional Services	7,000	7,000	7,000	7,000	0.0%
Education & Training	1,000	1,000	1,000	1,000	0.0%
Travel	5,000	3,500	5,000	5,000	0.0%
Advertising & Promotion	40,500	41,500	41,500	46,500	10.8%
Other Services & Charges	500	500	800	1,700	112.5%
Repairs & Maintenance	150	300	300	300	0.0%
Supplies	850	5,550	5,500	5,500	0.0%
Grand Total	848,067	913,141	940,440	1,005,589	7.3%

- All current staff members (8) proposed 3% increase to salary cap, including Mayor.
- Increase of intern budget from \$19k to \$40k
- Increases in membership and subscription fees









Key

Existing Position, Standard Raise

Existing Position, Non-Standard Raise




	2021 Adopted	2022 Adopted	2023 Adopted	2024 Proposed	YOY Variance
Mayor's Office					
Salaries & Wages	584,707	621,971	640,493	683,987	6.8%
Fringe Benefits	208,360	231,870	238,847	258,254	8.1%
Professional Services	7,000	7,000	7,000	7,000	0.0%
Education & Training	1,000	1,000	1,000	1,000	0.0%
Travel	5,000	3,500	5,000	5,000	0.0%
Advertising & Promotion	40,500	41,500	41,500	46,500	10.8%
Other Services & Charges	500	500	800	1,700	112.5%
Repairs & Maintenance	150	300	300	300	0.0%
Supplies	850	5,550	5,500	5,500	0.0%
Grand Total	848,067	913,141	940,440	1,005,589	7.3%

- All current staff members (8) proposed 3% increase to salary cap, including Mayor.
- Increase of intern budget from \$19k to \$40k
- Increases in membership and subscription fees









Key

Existing Position, Standard Raise

Existing Position, Non-Standard Raise




	2021 Adopted	2022 Adopted	2023 Adopted	2024 Proposed	YOY Variance
Mayor's Office					
Salaries & Wages	584,707	621,971	640,493	683,987	6.8%
Fringe Benefits	208,360	231,870	238,847	258,254	8.1%
Professional Services	7,000	7,000	7,000	7,000	0.0%
Education & Training	1,000	1,000	1,000	1,000	0.0%
Travel	5,000	3,500	5,000	5,000	0.0%
Advertising & Promotion	40,500	41,500	41,500	46,500	10.8%
Other Services & Charges	500	500	800	1,700	112.5%
Repairs & Maintenance	150	300	300	300	0.0%
Supplies	850	5,550	5,500	5,500	0.0%
Grand Total	848,067	913,141	940,440	1,005,589	7.3%

- All current staff members (8) proposed 3% increase to salary cap, including Mayor.
- Increase of intern budget from \$19k to \$40k
- Increases in membership and subscription fees









Key

Existing Position, Standard Raise

Existing Position, Non-Standard Raise




	2021 Adopted	2022 Adopted	2023 Adopted	2024 Proposed	YOY Variance
Mayor's Office					
Salaries & Wages	584,707	621,971	640,493	683,987	6.8%
Fringe Benefits	208,360	231,870	238,847	258,254	8.1%
Professional Services	7,000	7,000	7,000	7,000	0.0%
Education & Training	1,000	1,000	1,000	1,000	0.0%
Travel	5,000	3,500	5,000	5,000	0.0%
Advertising & Promotion	40,500	41,500	41,500	46,500	10.8%
Other Services & Charges	500	500	800	1,700	112.5%
Repairs & Maintenance	150	300	300	300	0.0%
Supplies	850	5,550	5,500	5,500	0.0%
Grand Total	848,067	913,141	940,440	1,005,589	7.3%

- All current staff members (8) proposed 3% increase to salary cap, including Mayor.
- Increase of intern budget from \$19k to \$40k
- Increases in membership and subscription fees









Key

Existing Position, Standard Raise

Existing Position, Non-Standard Raise




	2021 Adopted	2022 Adopted	2023 Adopted	2024 Proposed	YOY Variance
Mayor's Office					
Salaries & Wages	584,707	621,971	640,493	683,987	6.8%
Fringe Benefits	208,360	231,870	238,847	258,254	8.1%
Professional Services	7,000	7,000	7,000	7,000	0.0%
Education & Training	1,000	1,000	1,000	1,000	0.0%
Travel	5,000	3,500	5,000	5,000	0.0%
Advertising & Promotion	40,500	41,500	41,500	46,500	10.8%
Other Services & Charges	500	500	800	1,700	112.5%
Repairs & Maintenance	150	300	300	300	0.0%
Supplies	850	5,550	5,500	5,500	0.0%
Grand Total	848,067	913,141	940,440	1,005,589	7.3%

- All current staff members (8) proposed 3% increase to salary cap, including Mayor.
- Increase of intern budget from \$19k to \$40k
- Increases in membership and subscription fees









Key

Existing Position, Standard Raise

Existing Position, Non-Standard Raise




	2021 Adopted	2022 Adopted	2023 Adopted	2024 Proposed	YOY Variance
Mayor's Office					
Salaries & Wages	584,707	621,971	640,493	683,987	6.8%
Fringe Benefits	208,360	231,870	238,847	258,254	8.1%
Professional Services	7,000	7,000	7,000	7,000	0.0%
Education & Training	1,000	1,000	1,000	1,000	0.0%
Travel	5,000	3,500	5,000	5,000	0.0%
Advertising & Promotion	40,500	41,500	41,500	46,500	10.8%
Other Services & Charges	500	500	800	1,700	112.5%
Repairs & Maintenance	150	300	300	300	0.0%
Supplies	850	5,550	5,500	5,500	0.0%
Grand Total	848,067	913,141	940,440	1,005,589	7.3%

- All current staff members (8) proposed 3% increase to salary cap, including Mayor.
- Increase of intern budget from \$19k to \$40k
- Increases in membership and subscription fees









Key

Existing Position, Standard Raise

Existing Position, Non-Standard Raise




	2021 Adopted	2022 Adopted	2023 Adopted	2024 Proposed	YOY Variance
Mayor's Office					
Salaries & Wages	584,707	621,971	640,493	683,987	6.8%
Fringe Benefits	208,360	231,870	238,847	258,254	8.1%
Professional Services	7,000	7,000	7,000	7,000	0.0%
Education & Training	1,000	1,000	1,000	1,000	0.0%
Travel	5,000	3,500	5,000	5,000	0.0%
Advertising & Promotion	40,500	41,500	41,500	46,500	10.8%
Other Services & Charges	500	500	800	1,700	112.5%
Repairs & Maintenance	150	300	300	300	0.0%
Supplies	850	5,550	5,500	5,500	0.0%
Grand Total	848,067	913,141	940,440	1,005,589	7.3%

- All current staff members (8) proposed 3% increase to salary cap, including Mayor.
- Increase of intern budget from \$19k to \$40k
- Increases in membership and subscription fees









Key

Existing Position, Standard Raise

Existing Position, Non-Standard Raise




	2021 Adopted	2022 Adopted	2023 Adopted	2024 Proposed	YOY Variance
Mayor's Office					
Salaries & Wages	584,707	621,971	640,493	683,987	6.8%
Fringe Benefits	208,360	231,870	238,847	258,254	8.1%
Professional Services	7,000	7,000	7,000	7,000	0.0%
Education & Training	1,000	1,000	1,000	1,000	0.0%
Travel	5,000	3,500	5,000	5,000	0.0%
Advertising & Promotion	40,500	41,500	41,500	46,500	10.8%
Other Services & Charges	500	500	800	1,700	112.5%
Repairs & Maintenance	150	300	300	300	0.0%
Supplies	850	5,550	5,500	5,500	0.0%
Grand Total	848,067	913,141	940,440	1,005,589	7.3%

- All current staff members (8) proposed 3% increase to salary cap, including Mayor.
- Increase of intern budget from \$19k to \$40k
- Increases in membership and subscription fees









Key

Existing Position, Standard Raise

Existing Position, Non-Standard Raise




	2021 Adopted	2022 Adopted	2023 Adopted	2024 Proposed	YOY Variance
Mayor's Office					
Salaries & Wages	584,707	621,971	640,493	683,987	6.8%
Fringe Benefits	208,360	231,870	238,847	258,254	8.1%
Professional Services	7,000	7,000	7,000	7,000	0.0%
Education & Training	1,000	1,000	1,000	1,000	0.0%
Travel	5,000	3,500	5,000	5,000	0.0%
Advertising & Promotion	40,500	41,500	41,500	46,500	10.8%
Other Services & Charges	500	500	800	1,700	112.5%
Repairs & Maintenance	150	300	300	300	0.0%
Supplies	850	5,550	5,500	5,500	0.0%
Grand Total	848,067	913,141	940,440	1,005,589	7.3%

- All current staff members (8) proposed 3% increase to salary cap, including Mayor.
- Increase of intern budget from \$19k to \$40k
- Increases in membership and subscription fees









Key

Existing Position, Standard Raise

Existing Position, Non-Standard Raise




	2021 Adopted	2022 Adopted	2023 Adopted	2024 Proposed	YOY Variance
Mayor's Office					
Salaries & Wages	584,707	621,971	640,493	683,987	6.8%
Fringe Benefits	208,360	231,870	238,847	258,254	8.1%
Professional Services	7,000	7,000	7,000	7,000	0.0%
Education & Training	1,000	1,000	1,000	1,000	0.0%
Travel	5,000	3,500	5,000	5,000	0.0%
Advertising & Promotion	40,500	41,500	41,500	46,500	10.8%
Other Services & Charges	500	500	800	1,700	112.5%
Repairs & Maintenance	150	300	300	300	0.0%
Supplies	850	5,550	5,500	5,500	0.0%
Grand Total	848,067	913,141	940,440	1,005,589	7.3%

- All current staff members (8) proposed 3% increase to salary cap, including Mayor.
- Increase of intern budget from \$19k to \$40k
- Increases in membership and subscription fees









Key

Existing Position, Standard Raise

Existing Position, Non-Standard Raise




	2021 Adopted	2022 Adopted	2023 Adopted	2024 Proposed	YOY Variance
Mayor's Office					
Salaries & Wages	584,707	621,971	640,493	683,987	6.8%
Fringe Benefits	208,360	231,870	238,847	258,254	8.1%
Professional Services	7,000	7,000	7,000	7,000	0.0%
Education & Training	1,000	1,000	1,000	1,000	0.0%
Travel	5,000	3,500	5,000	5,000	0.0%
Advertising & Promotion	40,500	41,500	41,500	46,500	10.8%
Other Services & Charges	500	500	800	1,700	112.5%
Repairs & Maintenance	150	300	300	300	0.0%
Supplies	850	5,550	5,500	5,500	0.0%
Grand Total	848,067	913,141	940,440	1,005,589	7.3%

- All current staff members (8) proposed 3% increase to salary cap, including Mayor.
- Increase of intern budget from \$19k to \$40k
- Increases in membership and subscription fees









Key

Existing Position, Standard Raise

Existing Position, Non-Standard Raise




	2021 Adopted	2022 Adopted	2023 Adopted	2024 Proposed	YOY Variance
Mayor's Office					
Salaries & Wages	584,707	621,971	640,493	683,987	6.8%
Fringe Benefits	208,360	231,870	238,847	258,254	8.1%
Professional Services	7,000	7,000	7,000	7,000	0.0%
Education & Training	1,000	1,000	1,000	1,000	0.0%
Travel	5,000	3,500	5,000	5,000	0.0%
Advertising & Promotion	40,500	41,500	41,500	46,500	10.8%
Other Services & Charges	500	500	800	1,700	112.5%
Repairs & Maintenance	150	300	300	300	0.0%
Supplies	850	5,550	5,500	5,500	0.0%
Grand Total	848,067	913,141	940,440	1,005,589	7.3%

- All current staff members (8) proposed 3% increase to salary cap, including Mayor.
- Increase of intern budget from \$19k to \$40k
- Increases in membership and subscription fees









Key

Existing Position, Standard Raise

Existing Position, Non-Standard Raise




	2021 Adopted	2022 Adopted	2023 Adopted	2024 Proposed	YOY Variance
Mayor's Office					
Salaries & Wages	584,707	621,971	640,493	683,987	6.8%
Fringe Benefits	208,360	231,870	238,847	258,254	8.1%
Professional Services	7,000	7,000	7,000	7,000	0.0%
Education & Training	1,000	1,000	1,000	1,000	0.0%
Travel	5,000	3,500	5,000	5,000	0.0%
Advertising & Promotion	40,500	41,500	41,500	46,500	10.8%
Other Services & Charges	500	500	800	1,700	112.5%
Repairs & Maintenance	150	300	300	300	0.0%
Supplies	850	5,550	5,500	5,500	0.0%
Grand Total	848,067	913,141	940,440	1,005,589	7.3%

- All current staff members (8) proposed 3% increase to salary cap, including Mayor.
- Increase of intern budget from \$19k to \$40k
- Increases in membership and subscription fees









Key

Existing Position, Standard Raise

Existing Position, Non-Standard Raise




	2021 Adopted	2022 Adopted	2023 Adopted	2024 Proposed	YOY Variance
Mayor's Office					
Salaries & Wages	584,707	621,971	640,493	683,987	6.8%
Fringe Benefits	208,360	231,870	238,847	258,254	8.1%
Professional Services	7,000	7,000	7,000	7,000	0.0%
Education & Training	1,000	1,000	1,000	1,000	0.0%
Travel	5,000	3,500	5,000	5,000	0.0%
Advertising & Promotion	40,500	41,500	41,500	46,500	10.8%
Other Services & Charges	500	500	800	1,700	112.5%
Repairs & Maintenance	150	300	300	300	0.0%
Supplies	850	5,550	5,500	5,500	0.0%
Grand Total	848,067	913,141	940,440	1,005,589	7.3%

- All current staff members (8) proposed 3% increase to salary cap, including Mayor.
- Increase of intern budget from \$19k to \$40k
- Increases in membership and subscription fees









Key

Existing Position, Standard Raise

Existing Position, Non-Standard Raise




	2021 Adopted	2022 Adopted	2023 Adopted	2024 Proposed	YOY Variance
Mayor's Office					
Salaries & Wages	584,707	621,971	640,493	683,987	6.8%
Fringe Benefits	208,360	231,870	238,847	258,254	8.1%
Professional Services	7,000	7,000	7,000	7,000	0.0%
Education & Training	1,000	1,000	1,000	1,000	0.0%
Travel	5,000	3,500	5,000	5,000	0.0%
Advertising & Promotion	40,500	41,500	41,500	46,500	10.8%
Other Services & Charges	500	500	800	1,700	112.5%
Repairs & Maintenance	150	300	300	300	0.0%
Supplies	850	5,550	5,500	5,500	0.0%
Grand Total	848,067	913,141	940,440	1,005,589	7.3%

- All current staff members (8) proposed 3% increase to salary cap, including Mayor.
- Increase of intern budget from \$19k to \$40k
- Increases in membership and subscription fees









Key

Existing Position, Standard Raise

Existing Position, Non-Standard Raise




	2021 Adopted	2022 Adopted	2023 Adopted	2024 Proposed	YOY Variance
Mayor's Office					
Salaries & Wages	584,707	621,971	640,493	683,987	6.8%
Fringe Benefits	208,360	231,870	238,847	258,254	8.1%
Professional Services	7,000	7,000	7,000	7,000	0.0%
Education & Training	1,000	1,000	1,000	1,000	0.0%
Travel	5,000	3,500	5,000	5,000	0.0%
Advertising & Promotion	40,500	41,500	41,500	46,500	10.8%
Other Services & Charges	500	500	800	1,700	112.5%
Repairs & Maintenance	150	300	300	300	0.0%
Supplies	850	5,550	5,500	5,500	0.0%
Grand Total	848,067	913,141	940,440	1,005,589	7.3%

- All current staff members (8) proposed 3% increase to salary cap, including Mayor.
- Increase of intern budget from \$19k to \$40k
- Increases in membership and subscription fees









Key

Existing Position, Standard Raise

Existing Position, Non-Standard Raise



	2021 Adopted	2022 Adopted	2023 Adopted	2024 Proposed	YOY Variance
Mayor's Office					
Salaries & Wages	584,707	621,971	640,493	683,987	6.8%
Fringe Benefits	208,360	231,870	238,847	258,254	8.1%
Professional Services	7,000	7,000	7,000	7,000	0.0%
Education & Training	1,000	1,000	1,000	1,000	0.0%
Travel	5,000	3,500	5,000	5,000	0.0%
Advertising & Promotion	40,500	41,500	41,500	46,500	10.8%
Other Services & Charges	500	500	800	1,700	112.5%
Repairs & Maintenance	150	300	300	300	0.0%
Supplies	850	5,550	5,500	5,500	0.0%
Grand Total	848,067	913,141	940,440	1,005,589	7.3%

- All current staff members (8) proposed 3% increase to salary cap, including Mayor.
- Increase of intern budget from \$19k to \$40k
- Increases in membership and subscription fees

