



2015 Annual Report





www.sbpark.org

Who we are: Past, Present, and Future

We Build Community Through People Parks and Programs

Our Mission: Creating Community is more than an action plan for South Bend Parks and Recreation Department—it is a plan to reposition the diverse profession of parks and recreation for the future.

We, the parks and recreation profession, include commercial and for-profit organizations, such as health clubs and equipment vendors; nonprofit organizations, such as the YMCA and Boys and Girls Club; natural resource agencies, such as the U.S. Forest Service, Department of Natural Resources and county/state parks; therapeutic recreation agencies, such as hospitals, rehabilitation centers and long-term care facilities; community colleges and universities which prepare our future professionals; adult education providers who offer lifelong learning opportunities; park professionals who preserve the natural environment, enhance safety and protect our valuable resource investment; special districts and local recreation agencies that provide parks and recreation opportunities to local residents; students who are the professionals of the future; citizen volunteers who provide many direct services; and others. All are part of the vision for the future.

To **build** is to bring into being or to cause. This word emphasizes the active role of parks and recreation in the task of creating community.

Community is a sense of belonging, ownership and common purpose that develops among people who live or work together as a social unit. Within parks and recreation, a community may be a city, a hospital ward, a park and recreation district, a senior center, a neighborhood or a for-profit business or nonprofit agency. It includes both your co-workers and the people we serve.

Parks and recreation often delivers services through **people**—our staff and volunteers make connections with our clients and residents to improve lives. It is this person-to-person contact that relieves the loneliness of senior citizens, reduces the stress and isolation of working adults, and inspires and teaches youth to become productive community members. Parks and recreation professionals mobilize people to solve community problems—from building trails to coaching sports leagues to tutoring youth-at-risk. We are the essential connection to people and their needs in the communities and settings that we serve.

As a profession, we are known for our **parks** and open space. They create a green infrastructure that is essential to our area's economy—from the regional attractions to a pocket park in the midst of our neighborhood. We provide relief from urban development, preserve the environment and provide opportunities for recreation through our facilities. In addition to parks, we provide many types of facilities today to meet the needs of our customers—water spray splash pads, fitness centers, wilderness areas, skate parks, community centers, etc. In the vision statement the word "parks" can be interpreted as any facility provided by parks and recreation to meet needs.

Programs can be recreation activities, services or organizational structures designed to produce specific outcomes or benefits to our clients. Historically, our programs have also been an important means of connecting with clients and creating community. As such, these programs must be acknowledged in our vision statement.

We are entering 2016 ready for a new beginning. We wish the best to our past Executive Director, Phil St. Clair, and are thankful for all the great accomplishments during his 24 year tenure. He changed, realigned, and repurposed the department to become a recognized national leader in what we do.

We welcome new Executive Director, Aaron Perri, and look to build on these strengths and strive for:ExcellenceAccountabilityInnovationInclusionEmpowerment

City of South Bend Parks & Recreation

Program Participation 2015

O'Brien Fitness Center	86,779
Youth Classes & Camps	50,140
Golf (Erskine/Elbel)	48,376
Golf (Studebaker)	12,153
Special Events	46,253
Martin Luther King Recreation Center	42,943
Charles Black Recreation Center	42,379
Adult Sports	31,653
Aquatics	30,514
Youth Leagues and Programs	23,573
Howard Park Ice Rink	7,400
Logan Center	2,619
Rentals (Center Halls)	1,805
Skate Park (open use, est.)	. 920
Program Participation 2015 4	27,507
Pavilion Rentals	26,344
Picnic Rentals	14,600
Rentals 2015	40,944
Estimated instances of open	
use of parks, trails, and	
non-programmed features 1,	500,000
Estimated park use 2015 1,	968,451

City of South Bend Parks & Recreation

South Bend Parks & Recreation Department

Revenues and Expenses for All Funds

For the Twelve Months Ending December 31, 2015

REVENUES: Tax Revenue Other Revenue TOTAL REVENUE	Park Special Revenue Fund 201 \$8,153,779 2,878,162 \$11,031,941	enue Fund Nonreverting 201 Operating Fund 203 ,153,779 \$0 878,162 1,008,138		Coveleski Nonreverting Capital Fund 401 \$0 42,103 \$42,103	Zoo Endowment Fund 403 \$0 284 \$284
EXPENSES:					
Personal Services	6,875,781	\$506,540	\$0	\$0	\$0
Supplies	982,762	241,911	3,998	0	0
Services	2,754,589	248,342	0	0	0
Capital	0	0	0	0	0
Other Uses	0	3,550	0	0	0
TOTAL EXPENSE	\$10,613,131	\$1,000,343	\$3,998	\$0	\$0
OVER (UNDER)	\$418,809	\$7,795	(\$3,977)	\$42,103	\$284
EXPENSE	. ,	. ,		, ,	
FUND BALANCE AVAILABLE	\$793,970	\$166,676	\$270	\$16,721	\$10,015
REVENUES: Tax Revenue	Park Nonreverting Capital Fund 405 \$0	City Cemetery Trust Fund 730 \$0	Total \$8,153,779		
Other Revenue	پو 14,372	۵0 164	\$3,943,244		
TOTAL REVENUE	\$14,372	\$164	\$12,097,023	-	
	\$11,012	 	<i>Q12,001,020</i>	=	
EXPENSES: Personal Services	\$0	\$0	¢7 202 204		
Supplies	33,541	ф0 0	\$7,382,321 1,262,212		
Supplies	9,772	0	3,012,703		
Capital	22,499	0	22,499		
Other Uses	0	0	3,550		
TOTAL EXPENSE	\$65,812	\$0	\$11,683,285	-	
:				=	
OVER (UNDER) EXPENSE	(\$51,440)	\$164	\$413,738	-	
FUND BALANCE AVAILABLE	\$95,142	\$5,781	\$1,088,576	-	

City of South Bend Parks & Recreation

Maintenance & Operations

Maintenance Division responsibilities:

Bowman & City Cemetery, Central Mowing, East Race & Plaza Maintenance, Fleet Management, Forestry, Grafitti, Grounds & Athletics, Howard Park Ice Rink, Pools, Skilled trades

Maintained 1,300 acres of park land, 600,000+ square feet of facilities, and the 107,789 city trees

City events: I.S.C. Softball Tournament, facility maintenance; South Bend Country Fest; Celtic Fest; Kids' Traiathlon

Highlighted Projects

Location	Hours	Notes
Kelly Park	77.25	Installed, playground timbers and multiple pieces of playground equipment
Boland	113.25	Removed dated playground equipment and added 4 new pieces
Pinhook, Exterior	145	Painted and repaired the walkway, added landscaping and new LED lights
Potawatomi Restrooms	105	Painted interior, installed new sinks, toilets, hardware.
Leeper Tennis Concessions	703.5	Renovated storage room into new concessions. New cabinets, HVAC, painting, and lighting
Charles Black	264.75	Painted both restrooms, installed new partitions, counter tops, sinks, and LED lighting
Riverwalk	196	Installed LED lighting at Memorial shelter and boat launch, Riverwalk, Plaza park, and on Northside Blvd.

Maintenance & Operations

In conjunction with the Mayor's Administration and City Council's input, the 2015 \$5 Million Dollar Park Bond was designated to be split between park UP-GRADES, DEFERRED MAIN-TENANCE, and the CHARLES BLACK CENTER GYM ADDI-TION. To the right is the current approved and budgeted project list.

Jpgrades		
Location	Asset	Cost
Fremont	Splash Pad	\$85,875.00
Fremont	Basketball Court	\$15,000.00
Miracle Park	Special needs baseball field	\$100,000.00
MLK Center	Gym AC	\$90,000.00
General	Pavilion	\$100,000.00
Voorde	Irrigated Soccer Fields	\$38,000.00
Kennedy	Basketball Court	\$15,000.00
Kennedy	Playground	\$36,575.00
Kelly Park	Entire Project	\$44,000.00
Kennedy	Pavilion	\$22,000.00
Walker Field	Splash Pad	\$85,875.00
Walker Field	Pavilion	\$24,000.00
South East	Splash Pad	\$35,000.00
	Total:	\$691,325.00

Deferred Maintenance						
Location	Asset	Cost				
Pinhook	Roof	\$27,500.00				
Pinhook	New Boiler	\$30,000.00				
King Center	New Boiler	\$25,000.00				
Greenhouse	Glass Repairs	\$20,000.00				
Potawatomi	Playground Resurfacing	\$100,000.00				
Rum Village	Roof	\$70,000.00				
General	Playground wood surfacing	\$19,633.00				
General	Grills	\$26,028.00				
General	Trash Barrels	\$10,000.00				
General	Tables	\$30,500.00				
General	Drinking Fountains	\$7,500.00				
General	Benches, Portable	\$14,000.00				
General	Parking Lot Resurfacing	\$75,000.00				
General	Fencing Replacement	\$40,000.00				
General	Playground Repairs	\$200,000.00				
Rec. Centers	Misc. Repairs	\$40,000.00				
	TOTAL:	\$735,161.00				

Park Bond Projects

While the funding was not officially released until August, we were able to start on three selected Park Bond Projects. Kelly Park, Kennedy Basketball Court, and the Voorde Irrigation project all are under construction and will be finished by the 2nd quarter of 2016. By doing a portion of the work in house we have saved over \$12,000 alone in 2015. Additionally we estimate we can save more than \$15,000 on the Voorde project in 2016.

2015 Park Bond Expenditures							
Purchase Order #	Park	Project	Options: Choose One	Cost			
PB01	Kelly	Playground Timbers	Upgrades	\$	768.00		
PB02	Kennedy	Basketball Court	Upgrades	\$	32,900.00		
PB03	Kelly	Pavilion	Upgrades	\$	12,801.00		
	City						
PB04	Wide	Playground Mulch	Deferred	\$	19,820.00		
	City						
PB05	Wide	Drinking Fountains	Deferred	\$	7,730.00		
PB06	Kelly	Excavation	Upgrades	\$	5,000.00		
PB07	Kelly	Basketball Court	Upgrades	\$	-		
PB08	Kelly	Concrete for Playground	Upgrades	\$	2,350.00		
PB09	Kelly	Concrete Phase 1	Upgrades	\$	2,600.00		
PB10	Kelly	<mark>Fence</mark>	Upgrades	\$	2,790.00		
PB11	<mark>Kelly</mark>	Macro fiber for concrete	Upgrades	\$	430.00		
<mark>РВ 12</mark>	<mark>Voorde</mark>	Irrigation	Upgrades	\$	12,937.59		

Remaining	Ba	lances				
Items		Budgeted	Remaining Balance	Percentage	Items	Total Budget Expenditure
Upgrades	\$	691,325.00	\$631,686.00	91	Upgrades	\$59,639.00
Deferred					Deferred	
Maintenance	\$	735,161.00	\$707,611.00	96	Maintenance	\$27,550.00
Charles Black					Charles Black	
Center	\$	3,541,799.00	\$3,541,799.00	100	Center	\$0.00
TOTAL	\$	4,968,285.00	\$4,881,096.00	98.2%		\$87,189.00

Maintenance & Operations





CONSTRUCTION UNDERWAY!

Kennedy Basketball Court

The result of a private public partnership between residents, the Rotary Club, and Parks has resulted in a brand new concrete basketball court.

Grounds Maintenance Heavy Equipment Operators saved the project over \$5,000 in excavation fees by doing the subgrade work in house with a total of 96.5 hours worked on the project.

In the 2nd quarter of 2016, the Rotary Club will be donating and installing a rubberized surface for the court, painting it, adding a logo, and installing player benches.

Kelly Park

Started in 2014, the Kelly Park project suffered a serious setback when its private funding fell apart. However with a renewed private effort lead by the neighborhood, new Park Bond funding, and Parks Skilled Trades labor, Kelly Park's reconstruction is moving forward.

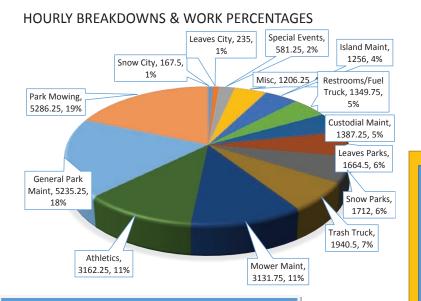
Skilled Trades has installed the donated playground equipment and we are on track to add a pavilion, basketball courts, and other infrastructure in the 2nd quarter of 2016.

7

Maintenance & Operations

Grounds & Athletics Maintenance

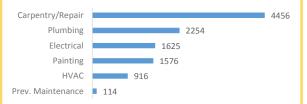
Responsible for over 53 Parks, 1,300 Acres, 140 Street Islands, 100+ trash cans, and 104 outdoor athletic surfaces the Parks grounds crews perform a wide variety of services for the City. Staff duties go beyond park property, working directly with the residents and being the backbone of every special event from SB150 to weekend pavilion rentals. From grounds management to landscape construction, Grounds & Athletics does it all.



Skilled Trades

With 1,728 work orders and a 99.3% completion rate in 2015, the Skill Trades Division performs tasks critical to the 8,751 identified assets in the park system. They are responsible for the repair and installation over 600,000 Sq. Ft. of facility infrastructure, and must consistently balance custom designing parts at the 52 year old Potawatomi pool, to modern green solutions like energy efficient LED lighting along our 11 miles of river walks.

On The Job Hours



In house installations of HVAC units, electrical work for the IT department, custom painting, plumbing, masonry, welding and carpentry allowed the Parks Department to save over \$28,000 in contractor fees in 2015.



OLD VS NEW

With only a \$10,000 Capital Construction budget it is important to stretch every dollar. Skilled Trades let us capitalize on partnerships and donations with organizations like Bike the Bend.

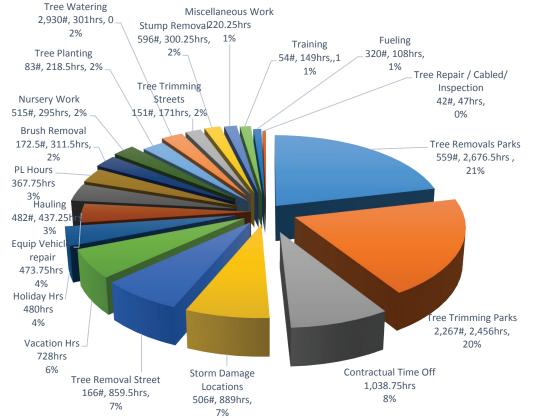
We were able to remove the aged lumber on the East Race Head Gates and replace it with new composite decking. A donation of \$5,000 in materials alone.

Forestry

The Parks Forestry Division is responsible for the 107,789 estimated trees within the City limits. Forestry has been crucial to maintaining South Bend's "Arbor City" award for the past 17 straight years.

Using GIS technology, Forestry has logged 292 hours in 2015 creating a detailed Tree Inventory Map which maps out the location of a tree, as well as its species, size, and past work records.



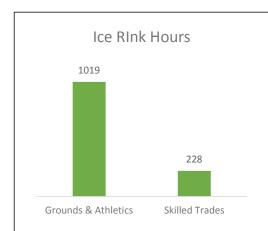




With over 394,000 gallons of combined water, the Potawatomi and Kennedy Pools operate for 3 months out of the year. In 2015 we were forced to close Potawatomi main Pool for 5 days and the Wading Pool for 3 days, giving us an 87% rate of being open vs mechanical failures. At the Kennedy Pool we maintained a solid 100%. Please see a separate report for further Pool information.

Pool	Accomplishments
Potawatomi	Painting of water features & building
Kennedy	Installation of new impeller in the main pool pump
Potawatomi	Installation of new diving board
	Installation of new doors for the basement and chemical
Kennedy	room

Howard Park Ice Rink



Coming in 2016 the Mayor's Office and the Re-development Commission have dedicated \$1,550,000 in River-East TIF funds for the design and construction of a new Howard Park Ice Rink. With over 16,400 feet of pipe, our 60 year old ice rink has doubled the normal life expectancy. Below is a cross section of an 8" return line showing what 60 years of use looks like.

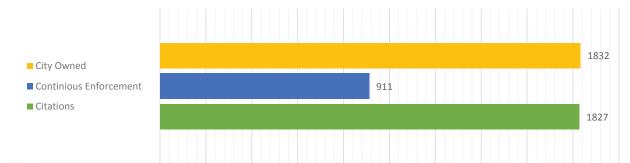


Funded completely by the Department of Code Enforcement and Community Investment, the Centralized Mowing Program is responsible for the mowing of all residential properties found to be in violation of the City's 9" grass ordinance. Additionally they maintained 598 properties for the City of South Bend. These properties range from Ignition Park to tree lawns on Hill & Colfax.

Centralized Mowing



Total Number of Cuts: 4,570 Total Acres Mowed: 1974



East Race & Plaza



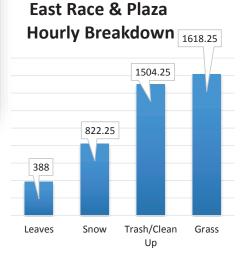
Highlights

Installing new composite decking on the Head Gates walkway. Donated by Bike the Bend

Painting the mechanical boxes of the Head Gates. Donated by Bike the Bend

Hauled 256 flatbed loads of snow out of the plaza

The maintenace staff was on hand to work 10 weekends and 11 Raceway events At the heart of downtown, the Plaza and East Race Waterway has yearlong maintenance needs. From local shops who need plowing in the winter to flowers and mowing along the race way in the summer.



Some of the many accomplishments of the division/department this past year have included:

* The SB150 Celebration was held May 23rd & 24th. Our department played a major role in this celebration. Our division was responsible for 3 major venues. The Children's area which included; The Children's Stage with 24 different acts, The Climbing Wall, Eight of our Bounce Houses and numerous games for families to participate in. Lines were formed from the time we opened until the time we closed. The Gus Macker Tournament which our staff organized and implemented and there were 116 teams in the tournament with several hundred spectators. The East Race Waterway was opened for this special celebration before our normal season and we had 748 rafters that weekend. Key staff assisted in some of the pre-planning of this yearlong celebration.

* City Wellness Program:

Our division played an integral role in developing and implementing the Employee City Wellness Program.


This included: over **384** employees being educated through Lunch & Learns

284 employees entering Employee Contests511 employees joining the O'Brien Fitness Center with Memberships

2,417 employee visits utilizing the fitness center381 employees participating in O'Brien GroupFitness Classes

The City added the spouses as an addition in 2014.

There were **102** employee spouses who joined the O'Brien Fitness Center in 2015 with memberships; **866** employee spouses who utilized the fitness center; and **254** employee spouses who participated in O'Brien Group Fitness Classes.



* The City of South Bend through our wellness program was awarded the 4 Star AchieveWELL Award from the Wellness council of Indiana.

* The City of South Bend was the first city in Indiana to achieve gold medals in all 5 categories in the Let's Move City initiative. South Bend Parks and Recreation Department sat on the committee and were integral in achieving these 5 standards.

Volunteer Program and Numbers

The South Bend Parks and Recreation Department Volunteer program is utilized for programs, special events, park improvement and by park centers throughout the year. For 2015 the Recreation Division utilized both individuals and groups for over 13,078.50 hours this is worth an equivalent of \$284,185.77 in labor. These hours and the dollar value include both layperson and professional labor as volunteer hours.

* At the 2015 IPRA Annual Conference the Recreation Division received the Award of Excellence in Programming for the 55+ Fitness classes that are a collaboration with St. Joseph Regional Medical Center.

* At the 2015 IPRA Annual Conference the City of South Bend/South Bend Parks and Recreation Department received the Award of Excellence – Good to Great for CityVoice for Parks.

* The success of the "Made Men" program ran through the Martin Luther King, Jr. Center turned into 2 full time program coordinator positions.

* The success of the young adult intern program which provides 25 young adults jobs, 15 at the Martin Luther King, Jr. Center and 10 at the Charles Black Sr., Center became a permanent part of the centers budgets

* Implementation of the first International Softball Congress (ISC) World Fastball Tournament in South Bend was held August 8th – 15th. This eight day tournament had 53 team's participant, 795 players and 14,000 spectators. The Economic Impact was \$832,165

The Charles Black Sr. Recreation Center and LaSalle Park

• Located on South Bend's far west side at 3419 W. Washington Ave. The annual attendance for 2015 was 42,379.

• We introduced three summer programs that were sponsored by South Bend Parks and Recreation and The Mayor's Office. A summer basketball league for kids called Hoopfest, a girls (Powder Puff) and boy's flag football league. These summer programs targeted ages 5 to 12 years old.

• Special events for 2015 include P.J. Fashionista Just for Girls, Birthday Party Packages, Lavender Tea Party for Senior Women, Charles Black Scholarship Fundraising Campaign, Mother & Daughter Canvas Luncheon, and Father's Day Cook-off Weekend, Back to School Tailgater, Halloween Party, Thanksgiving Dinner and Christmas Party.

Martin Luther King Jr. Recreation Center

The annual attendance for the Martin Luther King, Jr. Center was 42,943. This includes adult programs such as full and half-court basketball, fitness center, weight lifting, ladies walking club, and a variety of special events. The Seabe Gavin, Sr. Softball Field had its second season of usage. King Center is the home of the Soldiers basketball teams.



Programs for elementary students include both an after school program and a Summer Camp that focuses on academic enrichment, youth sports, and life leadership awareness classes for youth for free. Intermediate and high school students are offered basketball programs, game room activities, computer lab, movies and other special events. The Made Men programs continued in two area high schools. This program focuses on self-improvement, life skills, leadership skills, financial independence, building productive relationships, and living "alive and free".

Customer Service Satisfaction

In 2015, the Recreation Division collected 2,356 program and facility evaluations. The overall customer satisfaction index resulting from these evaluations was 4.78. The index number is a weighted average score derived from evaluations on a 1-5 scale; with one being the lowest score, and five being the highest.

A second method used to obtain customer feedback is the South Bend Parks and Recreation Facebook page. This service has enabled the public to express appreciation and matters of concern to our staff. All private messages that were considered "areas of concern" were corrected within a 24 hour period.

O'Brien Fitness Center Numbers

	2007	2008	2009	2010	2011	2012	2013	2014	2015
New Memberships	1,976	2,089	1,600	849	1,325	766	1,244	1,388	1,355
Fitness members center use	59,353	70,198	74,324	60,118	67,408	61,002	67,166	67,428	64,547
Fitness Classes	9,852	11,391	15,085	16,302	15,727	16,527	18,035	22,195	22,208
Massages	77	56	84	75	102	70	11	0	0

City Wellness Program

In 2015 the Parks and Recreation Department continued to coordinate Lunch 'N Learns, contests, and other programs for the City Wellness Program. Each month there was a contest to encourage healthy habits such as eating more fish, making half your grains whole, and no fast food. There were 284 employees who participated. 384 employees attended Lunch N' Learns throughout the year learning about different wellness topics such as cold and flu prevention, taking care of an elderly parent, financial wellness, healthy cooking and preventing injuries. The City was also able to provide fitness trackers and desk cycles to employees at a discounted rate.

County Wellness Program

2015 was the third year that St. Joseph County continued their membership with the O'Brien Fitness Center for their employee Wellness Program. This includes: 254 county employees joining the O'Brien Fitness Center with memberships, with 3,762 county employee visits utilizing the fitness center (which is reflected in the total visits for the O'Brien Fitness Center); and 736 county employees participated in O'Brien Group Fitness Classes.

Silver Sneakers Program

The Silver Sneakers Program continued in 2015 at the O'Brien Fitness Center. This is a wellness program for people who have Medicare and have a Medicare supplement from AARP, Anthem Blue Cross & Blue Shield, Harmony Health Plan of Illinois or Humana. There were 180 memberships to the O'Brien Fitness Center processed with 4,397 visits utilizing the O'Brien Fitness Center.



Aquatics Programs

East Race Waterway

The raceway was open for special hours during the SB150 birthday celebration and had 748 people raft that weekend. It then opened for public use on June 6th and closed August 9th. We were open Saturdays from noon to 5:00 p.m. and Sundays from 12:30 to 4:30 p.m. We hosted corporate rafting events with 2,830 participants. In 2015, East Race attendance was 7,450.

Lifeguard Classes / Water Awareness Program

We held four lifeguard classes at various locations in the county with a total of 41 students. There were also two, five week Water Safety Programs held at the University of Notre Dame for Holy Cross and Holy Family grade schools. Instruction was provided by the South Bend Parks and Recreation, South Bend Fire Department, Penn Township Fire Department, and the Indiana Department of Natural Resources. Approximately 59 students participated.

Kennedy Water Playground and Potawatomi Pool

Kennedy Water Playground was open from June 8th to August 7th with an attendance of 5,188. Potawatomi Pool was open from June 11th to August 13th with an attendance of 5,931. Potawatomi had 255 in attendance in rentals before the pool was open to the public. We continued testing the lifeguard readiness with Red Ball Drills, internal and external audits.

Children's Learn to Swim Program

Lessons were offered in the Spring and Summer at Riley and Clay High Schools. Overall participation for Learn to Swim was 386 in 2015.

Gone Fishing

This program had a one day FREE Fishing Day for 7 to 17 year olds held at Pinhook Park. The Indiana Department of Natural Resources had different departments come out to help teach boating safety and fishing techniques on this cold and rainy day. Breakfast was provided by Invision Eye Center and lunch was provided by the South Bend Cubs and the Park Foundation. There were a total of 62 participants and 120 spectators.

Aqua Aerobics

We offer year round water fitness. We have Spring and Fall classes at Clay and Riley High Schools. There were a total of 63 participants in 2015. In the summer we have daily classes at Potawatomi Pool and had 386 participants.

South Bend Swim Club

The South Bend Swim Club had a total of 268 members in 2015. SBSC had swimmers participate in Senior State, Speedo sectionals, Age Group State; as well as host the NCISC championship meet. SBSC is a USA Swimming's Level 1 Club and a USA Swimming Bronze Medal for Club Excellence. The swimmers set 41 new individual and 12 new relay records in the 2015 Summer Season and has set 16 individual team and 10 relay records in this Fall Season. Abby Kirkpatrick participated in 2015 Junior Nationals in San Antonio, TX. The South Bend Swim Club was honored to host another the Fitter and Faster Clinic for the Michiana area, this one was led by national team members Tom Jaeger and Megan Romano. The South Bend Swim Club is the only local club to place in the top 25 in both the short course and long course state meets which consist of Age Group State (14 and under) and Senior State (15 and over).

Marketing Division

Marketing Division 2015 Highlights

• The Marketing Division has re-activated the Activity Brochure, on behalf of the department. There will be a total of 8,000 copies printed three times annually: Winter/Spring; Summer; Fall/Winter. These will then be distributed throughout the community at South Bend Parks and Recreation Department facilities, City of South Bend Departments, St. Joseph County and Mishawaka Public Library locations, and South Bend/Mishawaka parochial schools, as well as on line.

• The email based weekly bulletin titled "What's Up in South Bend Parks?" continues to be an important promotional medium. The overall outreach is currently over 11,000 email subscribers. The bulletin features information on programs, events, projects, little known facts, and many other departmental tidbits. The bulletin has resulted in a number of positive media reports, and unexpected partnerships with organizations that receive the piece.

• Our department continues to play a leadership role in the community's health and wellness efforts. These partnerships connect the South Bend Parks and Recreation Department to health and activity concerns for children in our community. This initiative continues to be a powerful partnership of interested stakeholders in childhood development and community involvement. South Bend Parks and Recreation Department is involved in South Bend's Let's Move city initiative, Reducing Obesity Coalition of the St. Joseph County Health Department, and the county's Health Improvement Alliance.

• In 2015 we saw a substantial increase in connection with the community by the utilization of social media. The frequent uploading of event pictures, commentary, and communication with followers, has resulted in the increase of our brand's reach to our targeted market. The department is able to boast a total of 45,982 followers; post reach of 220,879; and engagements of 19,381.



• Work on the Master Plan and Community Assessment Committee was instrumental in achieving a \$5 million park bond for renovations and improvements. This is the first park bond for the department in almost 40 years.

• The division/department played a prominent role in the success of SB150 birthday weekend.

• The Marketing and Development Division worked closely with staff to achieve 2,356 complet ed program and facility evaluations. In total, overall customer satisfaction of 4.78 out of a possible 5.

Marketing Division

• Continual involvement in the IPRA, and the NRPA National Conference, has resulted in the department receiving the following awards:

* Family Passport to Play

• The division participated in over 50 community meetings this year. Our involvement has given us input and feedback from neighborhood associations and citizen groups on various associated topics. More specifically, the feedback gave us insight into bicycle use on our streets, trail development, and afterschool programs among other important health and wellness, as well as environmental issues. Specific community groups include: Green Ribbon Commission, River Access Committee, Bike South Bend, and Indiana Trails.





2015 Superintendent's Golf Scramble

- In 2015, we experienced the following website activity:
- o 630,946 Page views; increase of 8,188
- o 220,549 Sessions (Visits); increase of 14,893
- o 150,067 Users (Unique Visitors); increase of 20,062



Golf Division



Overall Key Performance Indicators

For 2015, there was an increased emphasis and focus on enhanced service levels in the golf entire golf operation. A primary area was improving both the level and consistency of service in all areas, especially outside operations.

Annual rounds played at Elbel Park totaled 22,626 was a decrease of 2% over our 2014 rounds played figure of 23,189. Erskine annual rounds played total 25,750, down a minor amount from the previous year total of 25,861.

Green Fees / Membership

It was a very hard year. The drop in rounds played in 2015 resulted in a decrease in green fee revenue at Elbel of \$7,754 under 2014. This was due primarily to the uncertainty of pending sale.

Merchandising

For 2015, a number of initiatives were put in place to increase sales and profitability of the merchandising program. One key initiative was a cooperative effort with the local high schools and universities. This would include providing uniforms and bags for their golf reams. Also re-evaluating the product assortment and establishing more competitive price points; sales techniques like encouraging add on sales when a member or guest registered to play or made a purchase. The end result at Elbel was 416,366 increase in merchandise from \$58,364 to \$74,730, which increased our Sales per round from 42.51 to \$3.30.

Staffing

The golf division for 2015 staffed 64 seasonal employees for Elbel, Erskine and Studebaker. All though we work as one department, budgets and staffing are broken down to eight divisions. Elbel Pro Shop, Elbel Concessions, Elbel Maintenance, Erskine Pro Shop, Erskine Concessions, Erskine Maintenance, Studebaker Pro Shop and Studebaker Maintenance. Listed below is a breakdown of employees, work hours and payroll totals.

Park Rangers

The South Bend Parks and Recreation Department Security Division had eight employees, consisting of one full time park ranger supervisor, two full time park rangers and five part time park rangers. The Security Division works from 6:00 A.M. until 10:00 P.M. seven days a week. The Park Rangers logged over 50,000 miles on our fleet of four trucks while preforming our duties.

One of the duties of the Park Ranger is daily patrol of the city parks. While on patrol Park Rangers try to assist park patrons with questions or issues they may have with the city parks. The Park Rangers had over 5600 self-initiated or park patrons approached contacts while on patrol for this year. Patron approached calls are some of the most common: "where is an opened picnic spot?"; "can you tell me where my picnic spot is?"; "where can I park?", "this splash pad is not working!"; "where can I find this?" The South Bend Park Security Division has over 275 South Bend Police Dispatched calls for the 2015 year. Some of these calls consist of parking violations, picnic area disputes, burglar alarms, fire alarms, suspicions persons in the park and trees down by storm damage.

Another duty of the Park Rangers is providing security as needed at special park department events. In the past year the park rangers have worked over 500 hour of time in special events including providing 24 hour a day security. The Park Rangers perform daily bank deposit pick up from all park locations requiring a bank deposit. This is done in conjunction with daily patrols.

New for 2015 the Park Rangers instituted a park inspection program in conjunction with park patrols. The goal is to inspect each park once every five weeks. Rangers are looking for any signs of damage, trash in the park, the height of grass and the area if any that need trimming, weeds/weed control, safety of playground & playground equipment, and other issues within that park. With this new inspection the park rangers have brought several key issues and problems to the parks department attention for a quicker repair time and less complaint from the public. Since the start of this program park ranger have performed over 350 park inspections.

Another duty of the South Bend Park Department is opening and closing of gates, restrooms and facility's as needed. The park rangers are very good at multi-tasking and time management as this is another duty done while on routine patrol. Park Rangers also assist the city forester with storm damage by scouting out damage calls and moving small debris to the curb line. All full time park rangers attended a chain saw class and became certified to operate a chain saw.

Park Rangers are responsible for responding as key holders to burglar and fire alarms 24 hours a day 7 days a week. The park ranger supervisor takes all after hours calls, with the exception of 10 days the past year. In 2015 there were 938 phone calls from the security company, 603 of these calls after hours. Of the 938 calls 109 were actual alarm calls, 86 of these were after hours for the park ranger supervisor. Of the 109 alarm calls, 67 were responded to by park rangers on duty. Of the 109 alarm calls 92 were burglar, 17 fire alarm calls. Of the 92 burglar alarm calls 89 were false alarms. The three true alarms came from Studebaker golf course, two of the three were actual burglaries or vandalism. Of the 17 fire alarms all were false alarms 10 were while a park ranger was working and 7 were after hours. In this entire alarm calls park rangers have over 300 hours of time invested.

