

2024 Budget Presentation

AMY HILL – General Manager & CEO

CHRIS KUBASZAK - Controller

Brief Overview



- . 108 Employees
- Local, State, Federal Funding
- 50 fixed route buses
- 20 paratransit vans
- Serving the cities of South Bend & Mishawaka



2023 At A Glance

Accomplishments

- Fleet Replacement Program
 - 10 Fixed Route Replacement Buses total of 50 CNG buses
 - 100% CNG as of May 2023

CONNECT Transit Plan

- Regional Partnership with MACOG (Interurban Trolley) for comprehensive operational analysis resulting in a Short-Term Network & Additional Funding Network
- Technology Upgrades
 - Security Camera System Replacement at all facilities
 - Fixed Route Technology real time information, bus tracking and automated next stop / ADA announcements coming soon



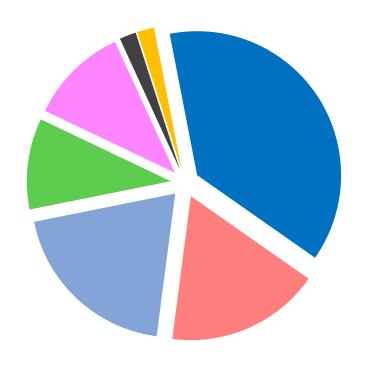
2023 At A Glance

Accomplishments

- Expanded Ridership Programs
 - University of Notre Dame, Saint Mary's College, Holy Cross College,
 IU South Bend, Ivy Tech Community College
 - South Bend Community School Corporation, School City of Mishawaka, Purdue Polytechnic High School, Saint Joseph High School
- National Transit Operator / Maintenance Shortage
 - Increased hiring with new CBA effective in August 2023
 - Dramatically reduced the number of missed trips and maintained service levels



2024 Revenue

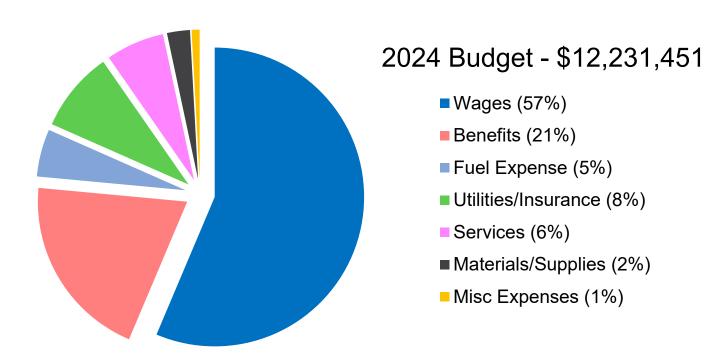


2024 Budget - \$12,231,451

- Local Tax Revenue (38%)
- State Assistance (18%)
- Federal Operating Assistance (19%)
- Federal Prev. Maint. (10%)
- Passenger Fares (11%)
- Lease Revenue (2%)
- Advertising/Interest/Misc. (2%)

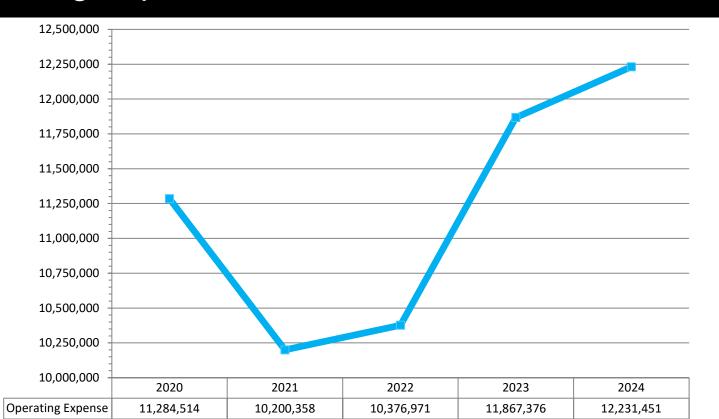


2024 Expenses



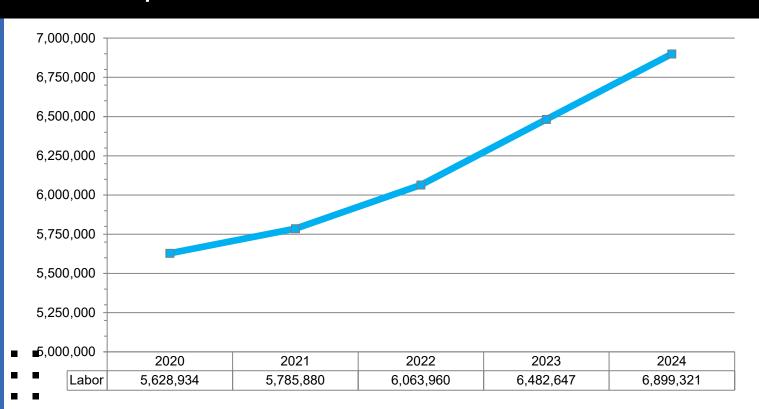


Operating Expenses





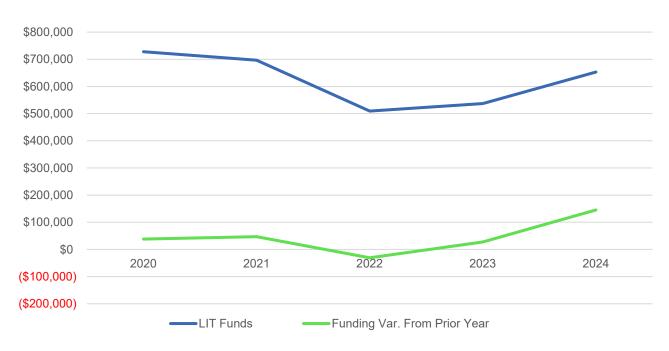
Labor Expenses





Local Income Tax

LIT Funding





Challenges

- Staffing Shortage
 - Actively recruiting fixed route operators, mechanics and service line
- Funding Uncertainty
 - Local Funding
 - Indiana's Public Mass Transportation Fund (PMTF)
 - Long-term Federal Funding for Public Transportation
- Increasing Employee Expenses insurance, benefits



Challenges

Ridership Recovery

- Prior to March 2020, Transpo had five months of increasing ridership
- Dramatic decrease in ridership due to COVID-19

```
2019 - 1,507,077
```

$$2020 - 889,110$$

$$2021 - 937,678$$

$$2022 - 1,085,303$$

Requests for additional service



Opportunities

- CONNECT Transit Plan connecttransitplan.com
 - Short-Term Network implementation spring 2024
- Outreach / Partnerships to increase accessibility across the region
- Employment Opportunities
 - Drivers, Mechanics, Service Line, Administrative positions



Thank you!

AMY HILL – General Manager & CEO

CHRIS KUBASZAK - Controller

