# **Regional Sustainability**



South Bend Joint Common Council Committee Meeting 2/27/2019

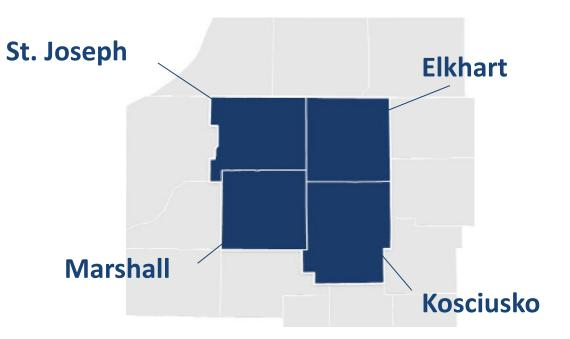


#### **MACOG's Vision**

- Advance the Region's economic vitality,
- Enhance quality of life,
- Build strong sense of place,
- Expand opportunities that attract and retain talent.


#### How?

*By studying and attempting to resolve interlocal issues: Transportation, transit, economic development, environment, etc.* 



Leah Thill Environmental Planner











# Sustainability

## Transportation

• Energy - Solar • Water - SJRBC

• Land

• Air

#### **Transportation: Air Quality Improvement Projects**







# **Active Transportation**



http://www.macog.com/activetransportation/



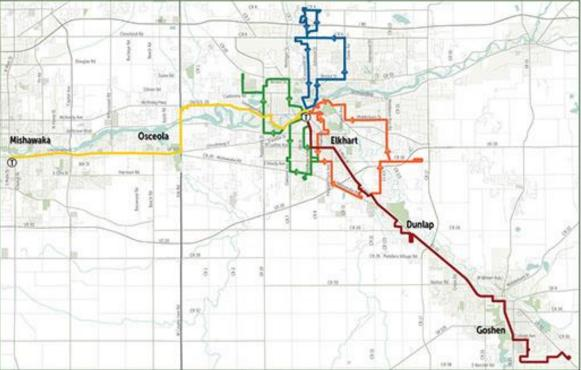
#### Active Transportation: Regional Trail Branding / Walk to School Day





#### **Transportation: Public Transit**







#### **Transportation: Alternative Fuels, Advanced Vehicles**









## **Air - Partners for Clean Air**

CLEAN AIR





Air Quality Index Levels of Health Concern (AQI) Values

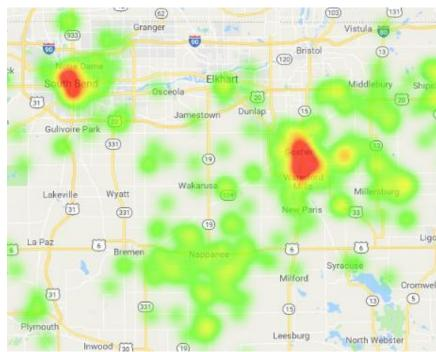
301 to 500	Hazardous
201-300	Very Unhealthy
151-200	Unhealthy
101-150	Unhealthy for Sensitive Groups
51-100	Moderate
0 to 50	Good



## **Clean Energy – Solar**







https://www.sirensolar.org/solar-map



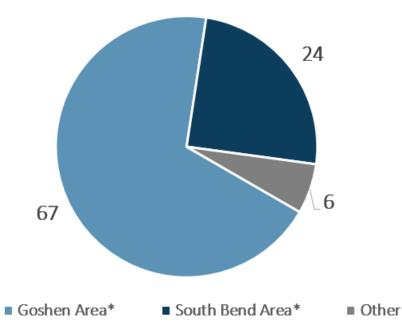






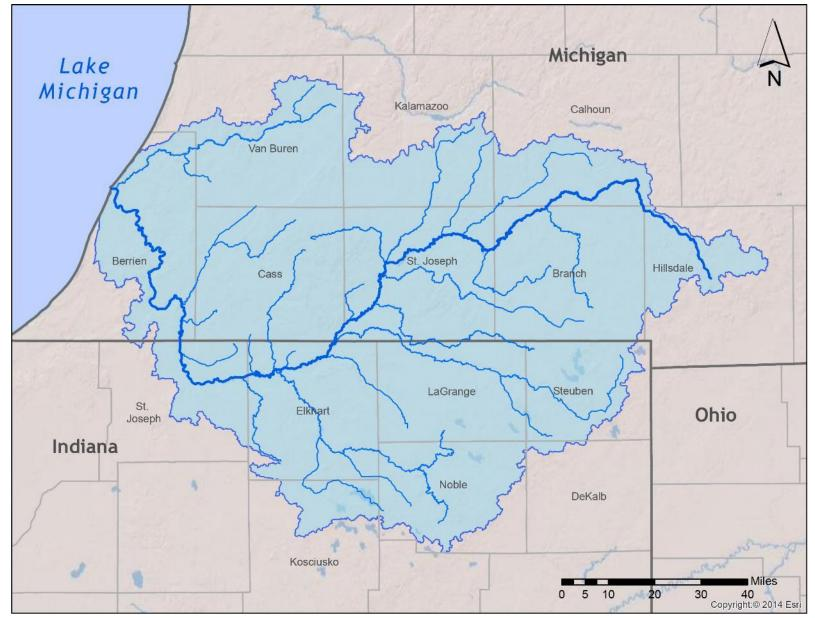


Number of Installed Projects, by Location



#### Water – St. Joseph River Basin Commission





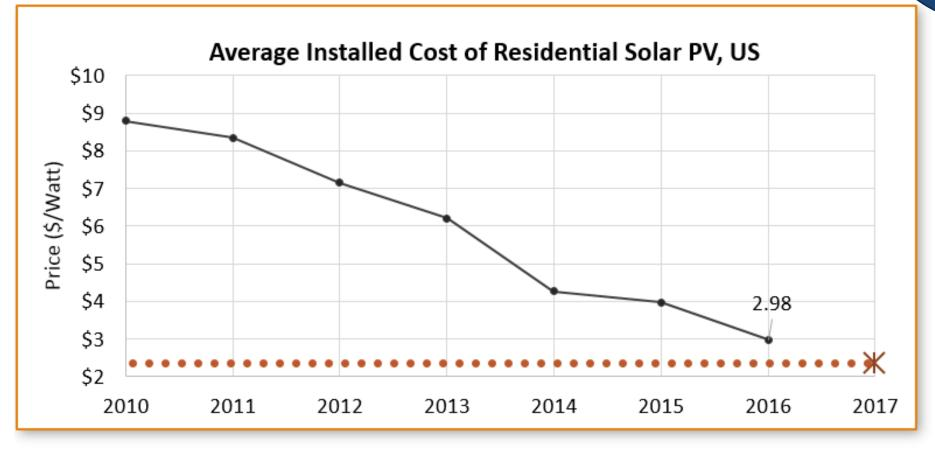




# Appendix



# The cost of solar is now within reach for many people.



Avg. National Price,Q3 2016: \$2.98/W (SEIA)

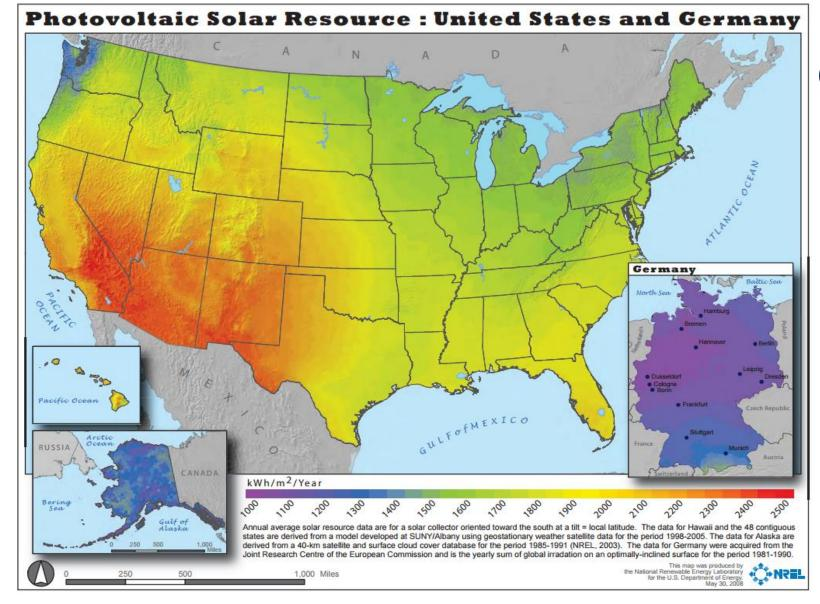
Solarize Price for 5kW

Standard Panel: \$2.35/W Performance: \$2.58/W



Isn't it too

expensive?



### Do we get enough sun?

Source: National Renewable Energy Laboratory

