

CITY OF SOUTH BEND, IN JAMES MUELLER, MAYOR DEPARTMENT OF ADMINISTRATION AND FINANCE

2022 PROPOSED BUDGET

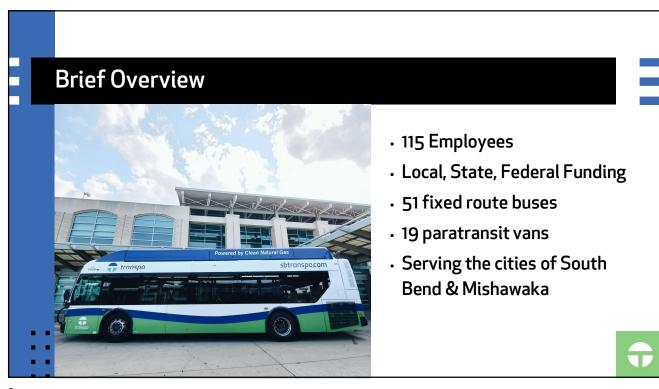
Budget Hearing #7: Transpo & Salary Ordinances

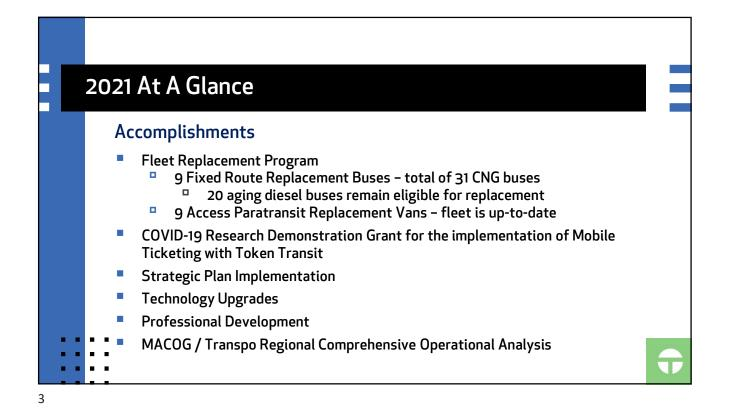
September 22, 2021

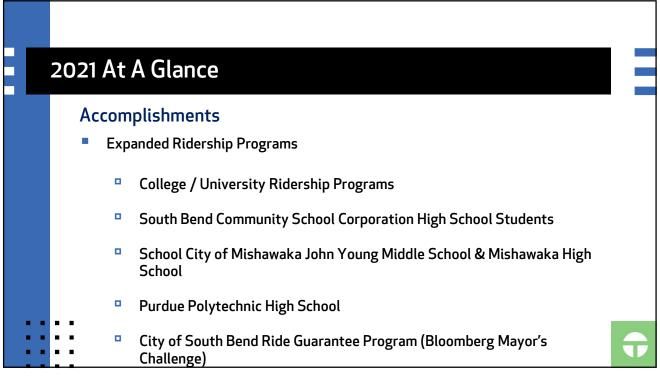
Budget Packet Contents

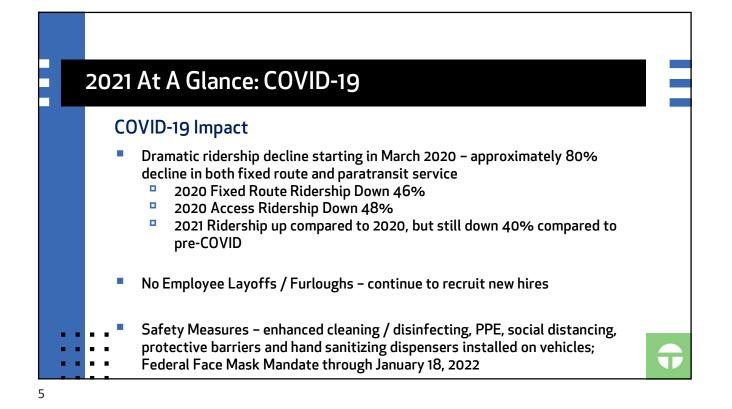
2022 Transpo Budget Presentation Slides	2-8
2022 Salary Ordinance Presentation Slides	9-28

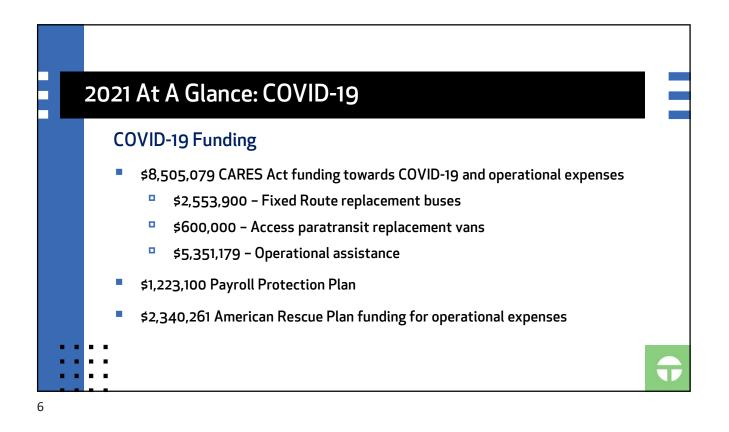


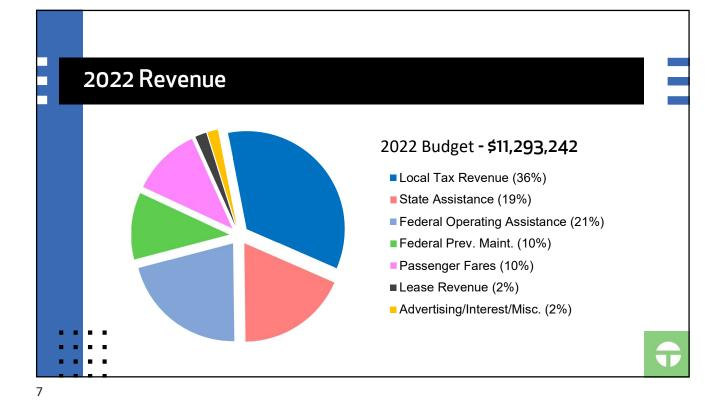


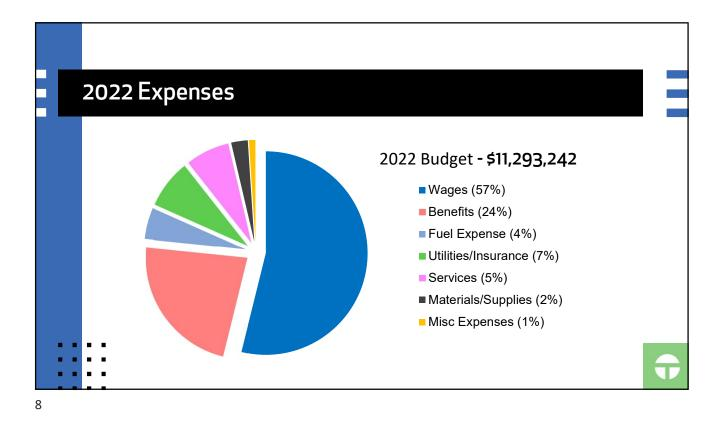


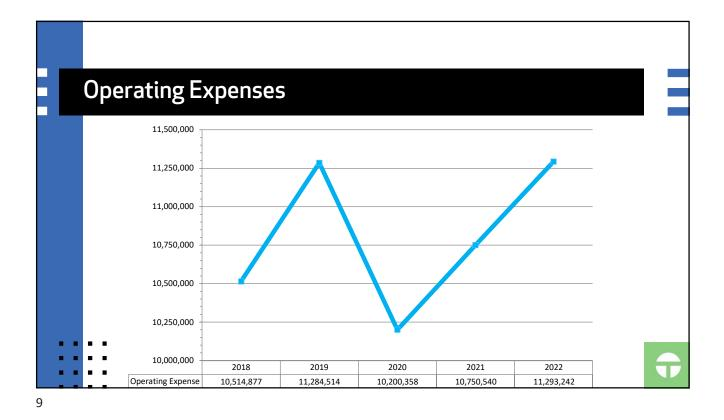


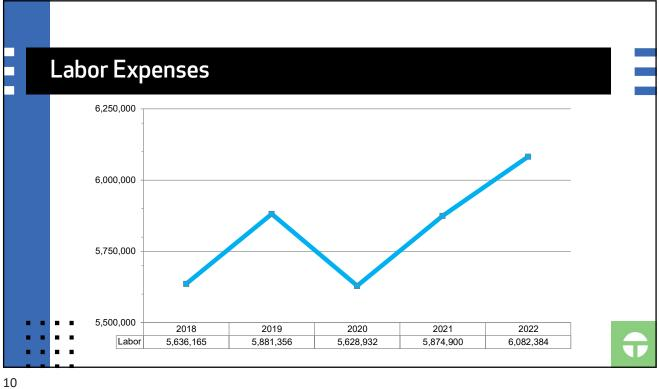


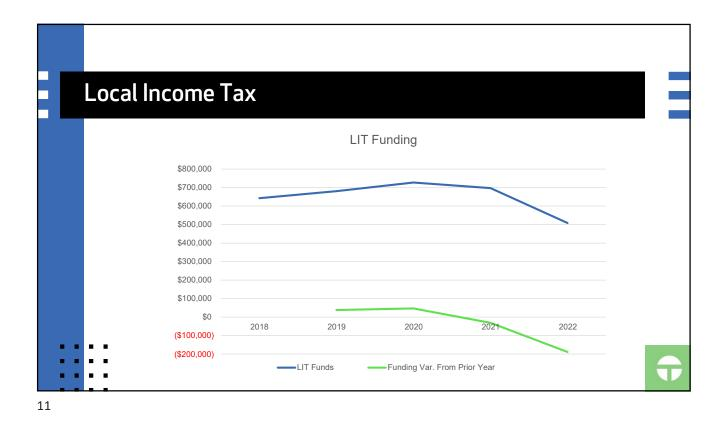


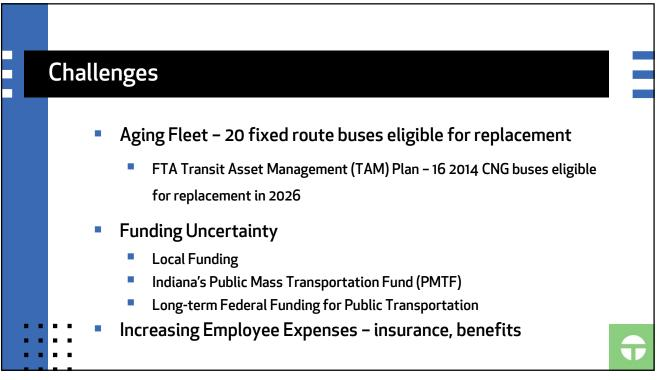












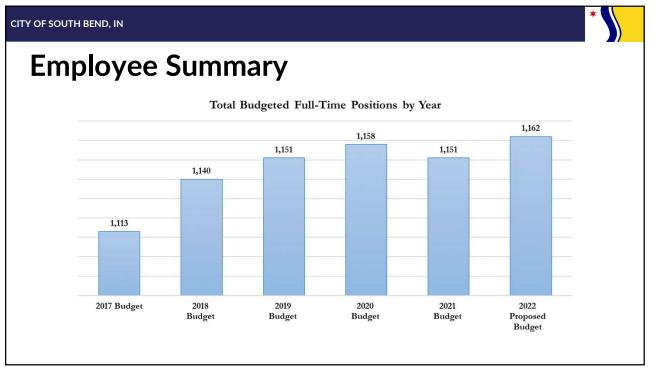


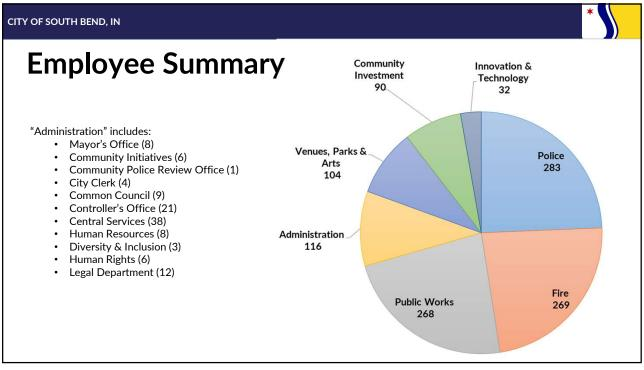


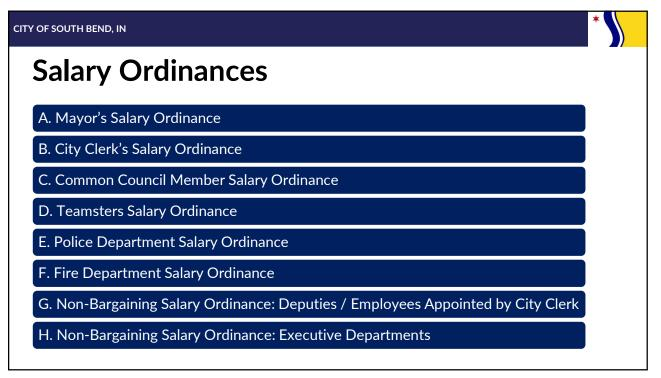
2022 Salary Ordinances

September 22, 2021

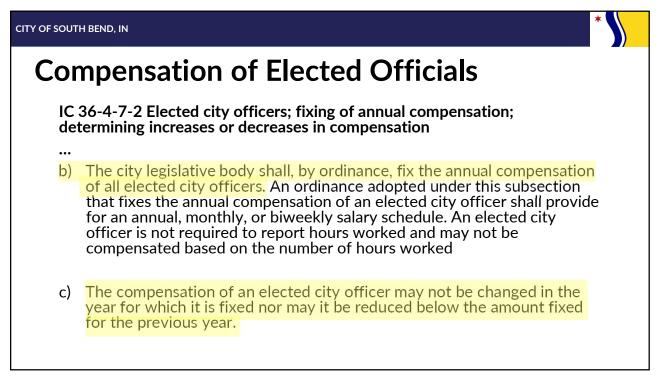
1





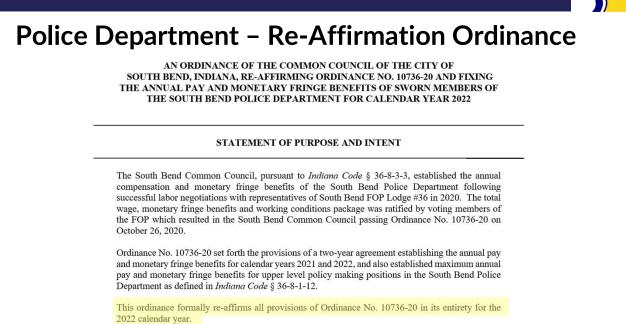






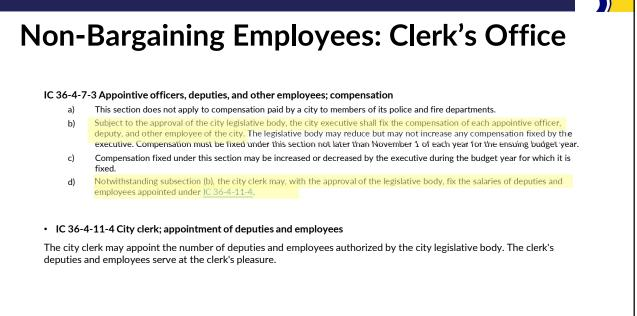


CITY OF SOUTH BEND, IN Salary Ordinances A. Mayor's Salary Ordinance B. City Clerk's Salary Ordinance C. Common Council Member Salary Ordinance D. Teamsters Salary Ordinance B. Floice Department Salary Ordinance G. Non-Bargaining Salary Ordinance: Deputies / Employees Appointed by City Clerk H. Non-Bargaining Salary Ordinance: Executive Departments

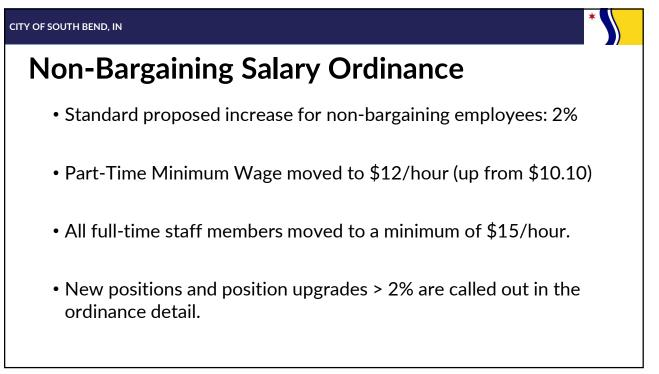


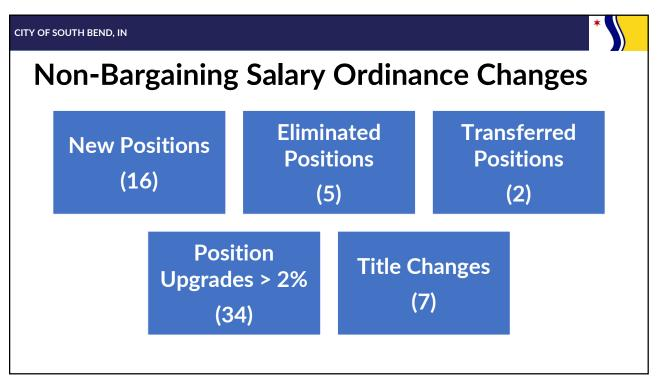
CITY OF SOUTH BEND, IN	*
Salary Ordinances	
A. Mayor's Salary Ordinance	
B. City Clerk's Salary Ordinance	
C. Common Council Member Salary Ordinance	
D. Teamsters Salary Ordinance	
E. Police Department Salary Ordinance	
F. Fire Department Salary Ordinance	
G. Non-Bargaining Salary Ordinance: Deputies / Employees Appointed by City Clerk	
H. Non-Bargaining Salary Ordinance: Executive Departments	

CITY OF SOUTH BEND, IN



ITY OF SOUTH BEND, IN	*
Salary Ordinances	
A. Mayor's Salary Ordinance	
B. City Clerk's Salary Ordinance	
C. Common Council Member Salary Ordinance	
D. Teamsters Salary Ordinance	
E. Police Department Salary Ordinance	
F. Fire Department Salary Ordinance	
G. Non-Bargaining Salary Ordinance: Deputies / Employees Appointed by City Clerk	
H. Non-Bargaining Salary Ordinance: Executive Departments	





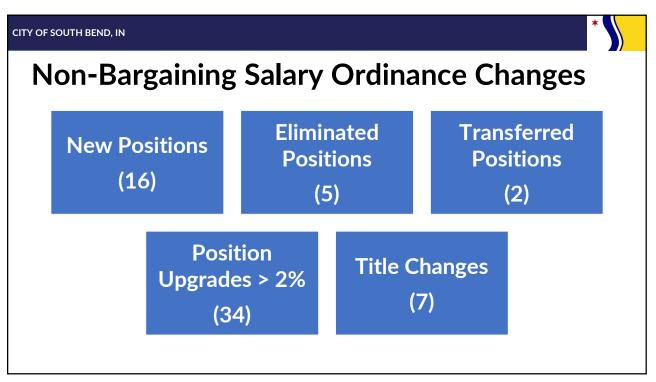
CITY OF SOUTH BEND, IN



Non-Bargaining Salary Ordinance Changes

Dept	Division / Subdivision	Current Title	Requested Title	Position Filled?	FTE Count Change	2021 Salary Cap	2022 Salary Cap	Proposed Change	% Change
		PROPOSE	ED NEW FULL TIME POSITIONS						
Mayor's Office	Community Initiatives	N/A	Administrative Assistant II	N/A	1	-	44,410	44,410	100.00%
Mayor's Office	Community Initiatives	N/A	Violence Prevention Coordinator II	N/A	1	-	42,915	42,915	100.00%
Administration & Finance	Controller's Office	N/A	Director of City Finance	N/A	1	-	85,152	85,152	100.00%
Public Works	Engineering	N/A	Engineer II	N/A	1	-	78,725	78,725	100.00%
Public Works	Solid Waste	N/A	Solid Waste Driver	N/A	1	-	39,478	39,478	100.00%
Innovation & Technology	311 Call Center	N/A	311 Customer Service Liaison	N/A	1	-	47,595	47,595	100.00%
Innovation & Technology	Information Technology	N/A	Specialist of Services	N/A	1	-	59,372	59,372	100.00%
Community Investment	Community Investment	N/A	Assistant Director of Opportunity	N/A	1	-	76,834	76,834	100.00%
Community Investment	Community Investment	N/A	Deputy Director - Community Investment	N/A	1	-	103,691	103,691	100.00%
Community Investment	Community Investment	N/A	Project Manager-EEE	N/A	1	-	57,845	57,845	100.00%
Community Investment	Community Investment	N/A	Manager - Neighborhood Housing Programs	N/A	1	-	69,967	69,967	100.00%
Community Investment	Community Investment	N/A	Workforce Development Manager	N/A	1	-	69,967	69,967	100.00%
Community Investment	Community Investment	N/A	Neighborhood Grant Specialist	N/A	1	-	53,341	53,341	100.00%
Community Investment	Community Investment	N/A	Neighborhood Program Specialist	N/A	1	-	53,341	53,341	100.00%
Community Investment	Community Investment	N/A	Property Inspector	N/A	1	-	59,681	59,681	100.00%
Venues, Parks & Arts	Park Maintenance	N/A	Group Leader - Parks	N/A	1	-	40,394	40,394	100.00%
					<u>16</u>				

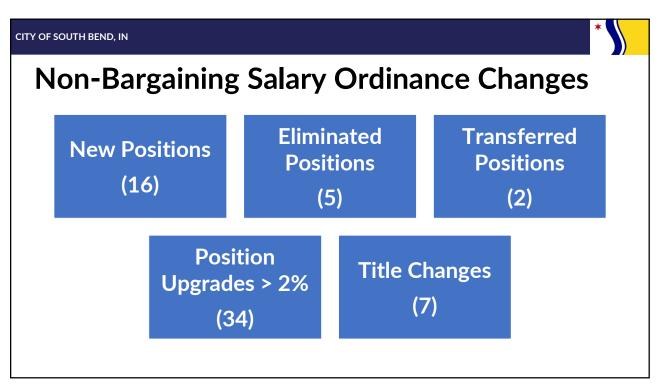
15



Non-Bargaining Salary Ordinance Changes

Administration & Finance Controller's Office Director of Finance - Water Works N/A No -1 69,451 (6		-100.09
Administration & Finance Controller's Office Director of Finance - Water Works N/A No -1 69,451 - (6		-100.0
	1451)	
Community Investment Office of Sustainability Manager Operations - AmeriCorps N/A	,431)	-100.0
Wanager Operations - Anericorps IN/A 10 -1 32,000 - (3	2,000)	-100.0
Community Investment Neighborhood Svcs/Enfrcmnt Operations Analyst (Code) N/A No -1 56,711 - (5	5,711)	-100.0
Venues, Parks & Arts Morris Performing Arts Center Custodian N/A No -1 30,090 - (3)	0,090)	-100.0
<u> </u>		

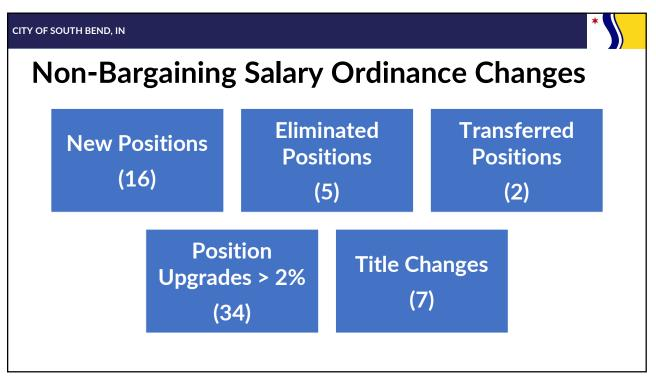
17



Non-Bargaining Salary Ordinance Changes

Dept	Division / Subdivision Current Title		Division / Subdivision Current Title Requested Title Position Filled?		FTE Count Change	2021 Salary Cap	2022 Salary Cap	Proposed Change	% Change
		PROPOSED POSITION	RANSFERS (INTERDEPARTMENTAL)						
City Clerk's Office	City Clerk's Office	Ordinance Violations Bureau Clerk	N/A	Yes	-1	50,000	-	(50,000)	-100.0%
Administration & Finance	Controller's Office	N/A	Ordinance Violations Bureau Clerk	N/A	1	-	51,000	51,000	100.0%
Administration & Finance	Controller's Office	Administrative Assistant I	N/A	Yes	-1	42,289	-	(42,289)	-100.0%
Administration & Finance	Human Resources	N/A	Human Resources Specialist III	N/A	1	-	48,500	48,500	100.0%
					<u>0</u>				

19



CITY OF SOUTH BEND, IN



Non-Bargaining Salary Ordinance Changes

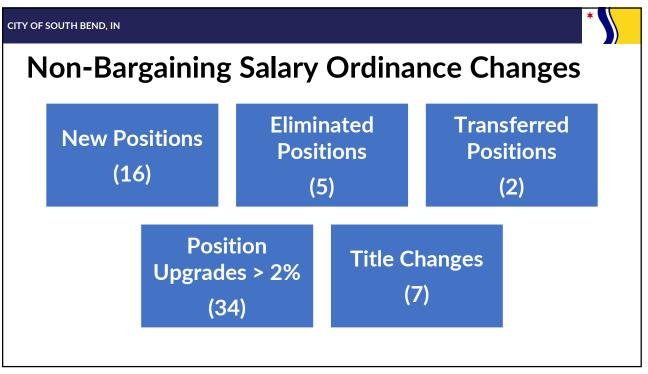
Dept	Division / Subdivision	Current Title	Requested Title	Position Filled?	FTE Count Change	2021 Salary Cap	2022 Salary Cap	Proposed Change	% Change
		PROPOS	SED POSITION UPGRADES						
Administration & Finance	Controller's Office	Director of Finance - Public Works	Director of Department Finance - PW	Yes	0	69,451	76,637	7,186	10.35%
Administration & Finance	Controller's Office	Director of Finance - DCI	Director of Department Finance - DCI	Yes	0	69,451	76,637	7,186	10.35%
Administration & Finance	Controller's Office	Director of Finance - Venues	Director of Department Finance - Venues	Yes	0	69,451	76,637	7,186	10.35%
Administration & Finance	Controller's Office	Director of Finance - VPA	Director of Department Finance - VPA	Yes	0	69,451	76,637	7,186	10.35%
Administration & Finance	Controller's Office	Director of Finance - Public Safety	Director of Department Finance - PS	Yes	0	69,451	76,637	7,186	10.35%
Administration & Finance	Controller's Office	Director of Finance - Admin	Director of Department Finance - Admin	Yes	0	69,451	76,637	7,186	10.35%
Administration & Finance	Controller's Office	Director of Accounting & Budget	Director of Accounting & Budget	Yes	0	77,914	85,152	7,238	9.29%
Administration & Finance	Controller's Office	Director of Treasury	Director of Treasury	Yes	0	79,473	85,152	5,679	7.15%
Administration & Finance	Controller's Office	Supervisor - Accounts Payable	Supervisor - Accounts Payable	Yes	0	51,180	54,763	3,583	7.00%
Administration & Finance	Human Resources	Deputy Director of Human Resources	Deputy Director of Human Resources	Yes	0	79,830	89,000	9,170	11.49%
Administration & Finance	Human Resources	Human Resources Generalist	Human Resources Specialist IV	Yes	0	43,427	51,423	7,996	18.41%
Administration & Finance	Central Services	Chief Administration Officer	Director of Central Services	Yes	0	101,658	94,500	(7,158)	-7.04%
Legal Department	Legal Department	Administrative Assistant I	Administrative Assistant II	Yes	0	42,289	44,410	2,121	5.02%
Public Works	Streets & Sewers	Signal Technician I	Signal Technician II	Yes	0	39,957	41,725	1,768	4.42%
Public Works	Water Works	Meter Serviceman IV	Manager Cross Connection / Water Loss	Yes	0	38,813	69,765	30,952	79.75%
Public Works	Water Works	Quality Assurance Distribution Technician	Water Quality Specialist	Yes	0	44,488	62,363	17,875	40.18%
Public Works	Water Works	System Specialist III	System Specialist IV	Yes	0	63,126	71,931	8,805	13.95%

21

CITY OF SOUTH BEND, IN

Non-Bargaining Salary Ordinance Changes

Dept	Dept Division / Subdivision Current Title		Requested Title F			2021 Salary Cap	2022 Salary Cap	Proposed Change	% Change
		PROPOSEE	POSITIONUPGRADES						
Innovation & Technology	Information Technology	Applications Developer	Applications Developer II	Yes	0	59,920	66,511	6,591	11.00%
Innovation & Technology	Information Technology	Manager - Applications	Manager - Applications	Yes	0	70,521	76,163	5,642	8.00%
Police Department	Police Department	Crime Intelligence Analyst (Social Media)	Police Crime Intelligence Analyst	Yes	0	51,153	59,337	8,184	16.00%
Police Department	Police Department	Police Facility Operations Technician I	Police Facility Operations Technician II	Yes	0	38,022	38,785	763	2.01%
Fire Department	Fire Department	Preventative Maintenance Coordinator	Preventative Maintenance Coordinator II	Yes	0	43,969	47,000	3,031	6.89%
Fire Department	Fire Department	Community Para-Medicine	Community Para-Medicine	Yes	0	61,504	67,820	6,316	10.27%
Community Investment	Community Investment	Director of Planning	Chief Planner	Yes	0	82,511	97,851	15,340	18.59%
Community Investment	Community Investment	Economic Empowerment Specialist	Manager-Neighborhood Housing Dvlpmnt	Yes	0	58,511	69,967	11,456	19.58%
Community Investment	Community Investment	Exec. Director - Community Investment	Exec. Director - Community Investment	Yes	0	108,877	118,676	9,799	9.00%
Community Investment	Community Investment	Business Resource Specialist	Credit & Finance Manager	Yes	0	58.511	69.967	11.456	19.58%
Community Investment	Community Investment	Historic Preservation Specialist	Historic Preservation Specialist	No	0	43,828	53,341	9,513	21.71%
Community Investment	Neighborhood Svcs/Enfrcmnt	Program Coordinator	Neighborhood Program Specialist	Yes	Ø	30,976	53,341	2,365	4.64%
Community Investment	Building Department	Administrative Assistant I	Administrative Assistant I	Yes	0	42,289	43,135	846	2.00%
Community Investment	Building Department	Assistant Manager - Customer Service	Assistant Manager - Customer Service	Yes	0	49,495	50,485	990	2.00%
Community Investment	Building Department	Building Commissioner	Building Commissioner	Yes	0	95,932	84,161	(11,771)	-12.3%
Venues, Parks & Arts	Park Maintenance	Director of Facilities & Grounds	Director of Facilities & Grounds	Yes	0	76,730	84,000	7,270	9.47%
Venues, Parks & Arts	Century Center	Custodian	Custodian	Yes	0	30,090	31,200	1,110	3.69%



city of south Non		ning Salar	y Ordinano	ce	Cł	nan	ges	*	
Dept	Division / Subdivision	Current Title	Requested Title	Positio n Filled?	FTE Count Change	2021 Salary Cap	2022 Salary Cap	Proposed Change	% Chang
		TITLE CHANGE	ONLY (NON-BARGAINING)						
Mayor's Office	Community Initiatives	GVI Program Manager	OVP Program Manager	Yes	0	50,150	51,153	1,003	2.00%
Community Investment	Community Investment	Director of Business Development	Director of Growth & Opportunity	Yes	0	82,511	84,161	1,650	2.00%
Community Investment	Community Investment	Director of Neighborhood Development	Director of Neighborhood Health/Housing	Yes	0	82,511	84,161	1,650	2.00%
Community Investment	Community Investment	Lead Grant Administrator	Neighborhood Program Specialist - Lead	Yes	0	53,000	54,060	1,060	2.00%
Community Investment	Office of Sustainability	Program Director - AmeriCorps	Project Manager - Sustainability	Yes	0	56,711	57,845	1,134	2.00%
			Director-Neighborhood Svcs & Enfrcemnt	Yes	0	82,178	83,822	1,644	2.00%
Community Investment	Neighborhood Svcs/Enfrcmnt	Director of Code Enforcement Services	Bireccor ricignbornood over a Enricemine						

Staffing Summary - Overall

Department	2016 Budget	2017 Budget	2018 Budget	2019 Budget	2020 Budget	2021 Budget	2022 Proposed Budget	Variance 2021 - 2022
Mayor's Office	7	7	7	8	10	13	15	2
Clerk's Office	5	5	5	5	5	5	4	(1)
Common Council	9	9	9	9	9	9	9	-
Admin & Finance / Human Resources	65	66	67	67	67	67	67	-
Diversity & Inclusion / Human Rights	6	6	6	7	8	9	9	-
Legal	11	11	11	11	12	12	12	-
Public Works	267	254	264	264	266	266	268	2
Innovation & Technology	10	24	27	30	30	30	32	2
Police	294	287	291	288	288	283	283	-
Fire	258	266	270	270	269	269	269	-
DCI	63	66	70	78	80	84	90	6
Venues Parks & Arts	106	112	114	114	114	104	104	-
Grand Total	1,101	1,113	1,141	1,151	1,158	1,151	1,162	11

