

Period Ending: December 31, 2017

Issued By: Administration & Finance

City of South Bend Annual Licensing & Fee Report

On or before November 1st of each year, the City Controller shall provide a written "Annual Licensing & Fee Report" to the City of South Bend Common Council. Attached is the report for the year ended December 31, 2017. The report provides a listing of each licensing fee charged and includes a summary of revenue and number of licenses sold trends for the years 2008 through 2017.

Page	Contents
2 - 4	Summary - Revenue and Number Sold - 2008 thru 2017
5	Analysis
6	Licensing & Fee Revenue - 2008 thru 2017
6	Number of Licenses/Fees - 2008 thru 2017
7	2017 Licensing & Fee Revenue by Type

Michelle Adams

Distribution

Business License Administrator

Mayor Pete Buttigieg
Chief of Staff Laura O'Sullivan
Deputy Chief of Staff Suzanna Fritzberg
Common Council
Department Heads
Fiscal Officers

	2000	2000	2040	2011	2042	2042	2014	2015	2046	2017
	2008 Actual \$	2009 Actual \$	2010 Actual \$	2011 Actual \$	2012 Actual \$	2013 Actual \$	Actual \$	Actual \$	2016 Actual \$	Actual \$
License Type	Revenue	Revenue	Revenue	Revenue	Revenue	Revenue	Revenue	Revenue	Revenue	Revenue
Animal Surrenders/Euthanasia Fee (Animal Control)	2,175	4,422	3,841	4,180	5,708	7,349	7,787	9,729	10,081	7,785
Adult Business	2,525	3,590	1,560	2,020	2,525	2,525	2,020	2,020	2,020	2,020
Alarm Agents	1,815	3,005	2,363	2,985	4,523	5,341	5,711	5,906	5,775	5,486
Animal Adoption Fee (Animal Control)	32,996	24,819	21,958	16,209	11,164	11,583	11,982	13,910	16,924	25,236
Arborist/Tree Service	2,541	2,738	3,479	2,769	3,394	3,634	3,423	3,628	3,838	3,684
Automotive Repair/Service Center	17,765	23,685	19,870	14,360	19,535	19,280	18,410	19,055	17,950	17,700
Busker or Sidewalk Performer	-	_		-	-	-	275	-	-	-
Carnivals & Circuses	-	-	-	-	-	-	-	-	-	115
Charitable Solicitation	610	455	560	583	765	460	610	660	700	310
Dangerous Dog License Fees (Animal Control)	2,577	3,430	3,560	2,196	2,640	1,215	615	-	-	-
Food Vending Machines (per location)	-	-	-	-	-	-	-	5,100	5,584	5,780
Food Vending Vehicle (per vehicle)	103	943	1,282	835	647	707	717	647	712	433
Hotel & Motel (per establishment)	1,587	2,485	1,762	1,342	1,729	1,629	1,805	1,710	1,662	1,810
Itinerant Restaurant	15	10	10	10	5	5	5	5	5	5
Lawn Parking (10 or more cars) flat rate	2,730	3,864	6,445	6,730	7,779	7,865	6,820	7,333	7,578	9,308
Lawn Parking (under 10 cars) per parking space	1,894	2,185	3,171	4,549	3,829	2,455	3,215	3,586	2,842	2,661
Massage Establishment	565	1,531	1,279	1,685	1,911	1,605	1,865	2,365	1,635	1,440
Massage Technician	1,063	1,396	1,150	1,141	1,239	1,120	1,048	1,483	1,478	1,685
Micro Chipping for Pets (Animal Control)	2,944	3,445	3,829	3,386	3,048	2,156	3,660	4,161	3,255	4,100
Mobile Food Truck	-	-	-	-	-	-	-	-	2,120	3,655
Open Air Business (per location)	510	520	634	403	543	713	2,840	2,405	1,670	1,783
Outdoor Motion Picture Theatre	-	-	-	-	-	5	-	-	-	-
Peddlers/Canvassers	1,998	1,835	2,770	4,425	4,305	2,671	2,745	2,325	910	780
Performing Animal Exhibitions	-	-	-	-	-	-	48	-	-	-
Pet Licenses (Animal Control)	9,561	17,830	16,819	17,668	17,792	17,244	15,993	22,035	19,545	25,178
Pet Shops	435	753	440	145	580	580	580	580	290	159
Pick Up Fees (unwanted pets) Animal Control	408	260	505	260	80	2,347	2,682	460	690	480
Pool Halls	105	105	110	100	-	-	-	-	-	-
Precious Metal Dealer	648	650	686	330	1,183	973	1,048	568	568	568
Public Parking Facility (per facility)	1,360	1,456	1,363	1,715	991	690	680	709	781	704
Reclaim Fee for Impounded Pets (Animal Control)	6,872	10,931	9,659	10,230	5,337	2,805	4,778	3,934	4,750	6,375
Restaurant	32,506	39,629	39,588	40,482	41,249	39,624	39,509	39,793	40,298	41,991
Rubbish/Garbage Removal	6,542	8,240	3,277	9,764	6,540	6,087	6,725	6,868	7,206	7,456
Scrap Metal/Junk Dealers	4,088	4,795	4,380	4,443	4,085	4,070	3,065	3,300	2,810	2,560
Scrap Metal/Junk Dealers Second Hand Dealers (per year)	2,434	3,837	4,380	2,032	3,893	4,670	4,852	4,456	3,897	3,700
Self Service Laundry	1,723	1,984	1,770	1,711	1,836	1,907	1,854	2,048	1,920	2,078
Tattoo Artists	1,123	1,904	1,770	1,711	1,030	520	495	2,048 468	480	965
Tattoo Establishments	-	-	-	-	-	255	155	155	155	410
Taxicab - Companies (Central Services)	250	250	300	350	800	1,100	800	800	700	490
Taxicab - Drivers (Central Services)	2,634	3,119	2,814	2,720	3,205	3,347	2,481	2,557	2,176	1,366
Taxicab - Vehicles (Central Services)	7,480	8,085	7,865	8,920	9,350	9,350	7,915	9,110	8,130	3,750
Transient Merchant	625	910	1,180	905	1,325	1,310	750	895	625	755
Vehicle Removal Service	780	663	1,055	730	923	663	923	935	990	780
Total	\$ 154,864	\$ 187,855	\$ 175,447	\$ 172,313	\$ 174,458	\$ 169,880	\$170,885	\$ 185,696	\$ 182,748	\$ 195,539
General Fund	86,967	111,264	104,297	106,194	115,334	111,384	112,193	119,000	116,497	120,779
Animal Care and Control (Consolidated Bldg Fund)	57,533	65,137	60,171	54,129	45,769	44,699	47,497	54,229	55,245	69,154
Central Services Fund	10,364	11,454	10,979	11,990	13,355	13,797	11,196	12,467	11,006	5,606
Total	\$ 154,864	\$ 187,855	\$ 175,447	\$ 172,313	\$ 174,458	\$ 169,880	\$170,885	\$ 185,696	\$ 182,748	\$ 195,539

Note: Business license actual revenue includes application fee transactions and late charges if applicable.

applicable.

* Pet Licensing Fees: Residential Altered annual fee: 1 pet \$15 / 2-4 pets \$25 / 5-8 pets \$50 / 9-12 pets \$10 / 13-16 pets \$125 / 17-19 pets \$150, Residential Non-altered annual fee: 1 pet \$50 / up to 3 pets \$300

³ pets \$300

** Return to Owner Fees: 1st redemption \$15 / 2nd
\$50 / 3rd \$75 / 4th and subsequent \$100

License Type	2008 Actual No. Sold	2009 Actual No. Sold	2010 Actual No. Sold	2011 Actual No. Sold	2012 Actual No. Sold	2013 Actual No. Sold	2014 Actual No. Sold	2015 Actual No. Sold	2016 Actual No. Sold	2017 Actual No. Sold
Animal Surrenders/Euthanasia Fee (Animal Control)	1,304	925	1,038	1,013	852	650	389	460	455	390
Adult Business	5	5	5	5	5	5	4	4	4	4
Alarm Agents	25	28	28	45	58	64	70	73	71	67
Animal Adoption Fee (Animal Control)	437	357	332	247	195	257	296	284	261	383
Arborist/Tree Service	35	34	36	40	46	47	42	43	47	44
Automotive Repair/Service Center	92	108	94	95	99	93	94	95	89	85
Busker or Sidewalk Performer	-	-	-	-	-	-	12	-	-	-
Carnivals & Circuses	-	-	-	-	-	-	-	-	-	1
Charitable Solicitation Dangerous Dog License Fees (Animal Control)	13	10	11	16	16	11	13	14	14	8
Food Vending Machines (per location)	- 42	- -	53 -	36 -	- 38	- 18	- 8	4	4	4
Food Vending Vehicle (per vehicle)	1	5	6	6	2	2	2	2	2	2
Hotel & Motel (per establishment)	18	17	19	19	17	18	18	17	17	19
Itinerant Restaurant	3	2	2	2	1	1	1	1	1	1
Lawn Parking (10 or more cars) flat rate	110	148	83	70	65	83	40	70	71	62
Lawn Parking (under 10 cars) per parking space	197	235	72	46	34	28	30	31	28	21
Massage Establishment	5	11	10	16	15	9	9	13	8	8
Massage Technician	18	25	18	22	21	15	13	21	19	22
Micro Chipping for Pets (Animal Control)	147	172	191	924	702	118	183	203	163	226
Mobile Food Truck	-	-	-	-	-	-	-	-	4	11
Open Air Business (per location)	16	15	24	15	17	19	85	66	48	44
Outdoor Motion Picture Theatre	-	-	-	-	-	1	-	-		-
Peddlers/Canvassers	41	56	69	83	87	63	59	54	26	21
Performing Animal Exhibitions	-				-		1	-		-
Pet Licenses (Animal Control)	1,212	1,485	1,381	1,390	1,426	1,296	1,202	816	700	769
Pet Shops	3	3	4	3	4	4	4	4	2	1
Pick Up Fees (unwanted pets) Animal Control	- ,			- ,	-	-	-	12	18	12
Pool Halls	1	7	1	1	-	-	- 40			
Precious Metal Dealer Public Parking Facility (per facility)	7 16	16	7 15	11 15	16 11	15 10	13 9	7 9	7 9	7 8
Reclaim Fee for Impounded Pets (Animal Control)	300	413	418	405	316	342	148	202	215	275
, , ,										
Restaurant	428	494	487	517	518	502	517	505	510	521
Rubbish/Garbage Removal	17	23	18	19	19	15	13	11	12	10
Scrap Metal/Junk Dealers	23	18	17	17	17	15	13	13	12	11
Second Hand Dealers (per year)	18	29	25	32	31	33	37	34	29	28
Self Service Laundry	8	10	9	9	9	9	9	9	9	10
Tattoo Artists	-	-	-		-	4	6	6	6	9
Tattoo Establishments	-	-	-	ı	-	1	1	1	1	2
Taxicab - Companies (Central Services)	11	11	12	12	8	11	8	8	7	6
Taxicab - Drivers (Central Services)	173	205	184	175	158	165	124	126	104	65
Taxicab - Vehicles (Central Services)	136	147	142	180	170	180	168	165	147	68
Transient Merchant	9	10	9	9	12	8	6	7	7	7
Vehicle Removal Service	6	5	8	7	7	5	7	7	8	6
Total	4,877	5,077	4,828	5,502	4,992	4,117	3,654	3,397	3,135	3,238
General Fund	1,115	1,315	1,077	1,120	1,127	1,080	1,128	1,121	1,065	1,044
Animal Care and Control (Consolidated Bldg Fund)	3,442	3,399	3,413	4,015	3,529	2,681	2,226	1,977	1,812	2,055
Central Services Fund	320	363	338	367	336	356	300	299	258	139
Total	4,877	5,077	4,828	5,502	4,992	4,117	3,654	3,397	3,135	3,238

Note: Business license actual revenue includes application fee transactions and late charges if applicable.

applicable.

* Pet Licensing Fees: Residential Altered annual fee: 1 pet \$15 / 2-4 pets \$25 / 5-8 pets \$50 / 9-12 pets \$10 / 13-16 pets \$125 / 17-19 pets \$150, Residential Non-altered annual fee: 1 pet \$50 / up to 3 pets \$300

³ pets \$300

** Return to Owner Fees: 1st redemption \$15 / 2nd
\$50 / 3rd \$75 / 4th and subsequent \$100

License Fee animal (Pre 8-1-14: \$10) r year year year s, \$100/Puppies, \$65/Cats -14: \$75/Dogs, \$60/Cats) year, \$3.50 vehicle r year 014; no longer in existence r year year bus Dog License eliminated in 2015 machine (4 businesses with machines in ocations) wehicle (2 companies with multiple) year game (10% discount for season) pace (10% discount for season) r year year year year year attion fee, license cost recorded with not fee revenue game (10% discount for season) r year year year year year year year year		### Company of the co		98 38 38 38 38 38 38 232 38 29 29 38 38 38
animal (Pre 8-1-14: \$10) r year year year s, \$100/Puppies, \$65/Cats -14: \$75/Dogs, \$60/Cats) year, \$3.50 vehicle r year 014; no longer in existence r year us Dog License eliminated in 2015 machine (4 businesses with machines in ocations) vehicle (2 companies with multiple) year cation fee, license cost recorded with nt fee revenue game (10% discount for season) pace (10% discount for season) r year year year year year year year year	\$ \$ \$ \$ \$ \$ \$ \$ \$ \$ \$ \$ \$ \$ \$ \$ \$ \$ \$	20 505 82 66 84 208 115 39 1,445 216 95 5 150 127 180 77 18 332	\$ \$ \$ \$ \$ \$ \$ \$ \$ \$ \$ \$ \$ \$ \$ \$ \$ \$ \$	6 98 38 38 38 38 38 232 29 29 38 388 3 38 3
r year year s, \$100/Puppies, \$65/Cats -14: \$75/Dogs, \$60/Cats) year, \$3.50 vehicle r year 014; no longer in existence r year use Dog License eliminated in 2015 machine (4 businesses with machines in ocations) vehicle (2 companies with multiple) year cation fee, license cost recorded with nt fee revenue game (10% discount for season) pace (10% discount for season) r year year pet year, \$50/1 day, \$130/30 days, \$200/90 ate property, \$40 public (Open air ses are donation boxes or an individual sess setting up a stand or tent to sell utdoors)	\$ \$ \$ \$ \$ \$ \$ \$ \$ \$ \$ \$ \$ \$ \$ \$ \$ \$ \$	505 82 66 84 208 115 39 1,445 216 95 5 150 127 180 77 18 332	\$ \$ \$ \$ \$ \$ \$ \$ \$ \$ \$ \$ \$ \$ \$ \$ \$ \$ \$	38 158 308 38 38 38 232 38 29 29 29 38 38 38
year s, \$100/Puppies, \$65/Cats -14: \$75/Dogs, \$60/Cats) year, \$3.50 vehicle r year 014; no longer in existence r year year bus Dog License eliminated in 2015 machine (4 businesses with machines in ocations) wehicle (2 companies with multiple) year cation fee, license cost recorded with nt fee revenue game (10% discount for season) pace (10% discount for season) r year year year year year year year year	\$ \$ \$ \$ \$ \$ \$ \$ \$ \$ \$ \$ \$ \$ \$ \$ \$ \$ \$	82 66 84 208 115 39 1,445 216 95 5 150 127 180 77 18 332	\$ \$ \$ \$ \$ \$ \$ \$ \$ \$ \$ \$ \$ \$ \$ \$ \$ \$ \$	38 38 38 38 38 38 38 232 29 29 29 38 38 38
s, \$100/Puppies, \$65/Cats -14: \$75/Dogs, \$60/Cats) year, \$3.50 vehicle r year 014; no longer in existence r year us Dog License eliminated in 2015 machine (4 businesses with machines in ocations) vehicle (2 companies with multiple) year cation fee, license cost recorded with nt fee revenue game (10% discount for season) pace (10% discount for season) r year year year year tear, \$50/1 day, \$130/30 days, \$200/90 tate property, \$40 public (Open air tees are donation boxes or an individual tess setting up a stand or tent to sell utdoors)	\$ \$ \$ \$ \$ n/a \$ \$ \$ \$ n/a \$ \$ \$ \$ \$ \$ \$ \$ \$ \$ \$ \$ \$ \$ \$ \$ \$ \$ \$	84 208 115 39 1,445 216 95 5 150 127 180 77 18 332	\$ \$ n/a \$	38 158 308 38 38 38 232 38 29 29 29 38 38 38
-14: \$75/Dogs, \$60/Cats) year, \$3.50 vehicle r year 014; no longer in existence r year year us Dog License eliminated in 2015 machine (4 businesses with machines in ocations) vehicle (2 companies with multiple) year cation fee, license cost recorded with nt fee revenue game (10% discount for season) pace (10% discount for season) r year year pet year	\$	84 208 115 39 1,445 216 95 5 150 127 180 77 18 332	\$ \$ n/a \$ \$ n/a \$ \$ \$ \$ \$ \$ \$ \$ \$ \$ \$ \$ \$ \$ \$ \$ \$ \$ \$	158 308 38 38 38 232 38 29 29 29 38 38 38
year, \$3.50 vehicle r year 014; no longer in existence r year year year year year year year year	\$ n/a \$ n/a \$ \$ \$ \$ \$ \$ \$ \$ \$ \$ \$ \$ \$ \$ \$ \$ \$ \$ \$	208 115 39 1,445 216 95 5 150 127 180 77 18 332	\$ n/a \$ \$ n/a \$ \$ \$ \$ \$ \$ \$ \$ \$ \$ \$ \$ \$ \$ \$ \$ \$ \$ \$	308 38 38 38 38 232 38 29 29 38 38 38
ryear 214; no longer in existence r year year year year year year year year	\$ n/a \$ n/a \$ \$ \$ \$ \$ \$ \$ \$ \$ \$ \$ \$ \$ \$ \$ \$ \$ \$ \$	208 115 39 1,445 216 95 5 150 127 180 77 18 332	\$ n/a \$ \$ n/a \$ \$ \$ \$ \$ \$ \$ \$ \$ \$ \$ \$ \$ \$ \$ \$ \$ \$ \$	308 38 38 38 38 232 38 29 29 38 38
2014; no longer in existence r year year year year year year year year	n/a \$ \$ n/a \$ \$ \$ \$ \$ \$ \$ \$ \$ \$ \$ \$ \$	115 39 1,445 216 95 5 150 127 180 332	n/a \$ \$ n/a \$ \$ \$ \$ \$ \$ \$ \$	38 38 38 38 232 38 29 29 38 38 38
r year year us Dog License eliminated in 2015 machine (4 businesses with machines in ocations) vehicle (2 companies with multiple) year cation fee, license cost recorded with nt fee revenue game (10% discount for season) pace (10% discount for season) r year year year year ar year year tear, \$50/1 day, \$130/30 days, \$200/90 teate property, \$40 public (Open air tess are donation boxes or an individual tess setting up a stand or tent to sell utdoors)	\$ n/a \$ \$ \$ \$ \$ \$ \$ \$ \$ \$ \$ \$ \$ \$ \$ \$ \$ \$ \$	39 1,445 216 95 5 150 127 180 77 18 332	\$ n/a \$ \$ \$ \$ \$ \$ \$ \$ \$ \$ \$ \$ \$ \$ \$ \$ \$ \$ \$	38 38 38 232 38 29 29 38 38 38
year year year year year year year year	\$ n/a \$ \$ \$ \$ \$ \$ \$ \$ \$ \$ \$ \$ \$ \$ \$ \$ \$ \$ \$	39 1,445 216 95 5 150 127 180 77 18 332	\$ n/a \$ \$ \$ \$ \$ \$ \$ \$ \$ \$ \$ \$ \$ \$ \$ \$ \$ \$ \$	38 38 38 232 38 29 29 38 38 38
us Dog License eliminated in 2015 machine (4 businesses with machines in ocations) vehicle (2 companies with multiple)) year cation fee, license cost recorded with nt fee revenue game (10% discount for season) pace (10% discount for season) r year year pet rear, \$50/1 day, \$130/30 days, \$200/90 ate property, \$40 public (Open air ses are donation boxes or an individual ses setting up a stand or tent to sell utdoors)	n/a \$ \$ \$ \$ \$ \$ \$ \$ \$ \$ \$ \$ \$ \$ \$ \$ \$ \$	1,445 216 95 5 150 127 180 77 18 332	n/a \$ \$ \$ \$ \$ \$ \$ \$ \$	38 38 232 38 29 29 38 38 38
machine (4 businesses with machines in ocations) vehicle (2 companies with multiple) year cation fee, license cost recorded with int fee revenue game (10% discount for season) pace (10% discount for season) r year year pet rear, \$50/1 day, \$130/30 days, \$200/90 ate property, \$40 public (Open air ses are donation boxes or an individual sess setting up a stand or tent to sell utdoors)	\$ \$ \$ \$ \$ \$ \$ \$ \$ \$ \$ \$ \$ \$ \$ \$ \$ \$ \$	216 95 5 150 127 180 77 18 332	\$ \$ \$ \$ \$ \$ \$ \$	38 232 38 29 29 38 38 38
ocations) vehicle (2 companies with multiple) year action fee, license cost recorded with nt fee revenue game (10% discount for season) pace (10% discount for season) r year year pet year, \$50/1 day, \$130/30 days, \$200/90 atte property, \$40 public (Open air ses are donation boxes or an individual sess setting up a stand or tent to sell utdoors)	\$ \$ \$ \$ \$ \$ \$ \$ \$ \$ \$ \$ \$ \$ \$ \$ \$ \$ \$	216 95 5 150 127 180 77 18 332	\$ \$ \$ \$ \$ \$ \$	38 232 38 29 29 38 38 38
year cation fee, license cost recorded with int fee revenue game (10% discount for season) pace (10% discount for season) r year year pet rear, \$50/1 day, \$130/30 days, \$200/90 ate property, \$40 public (Open air ses are donation boxes or an individual sess setting up a stand or tent to sell utdoors)	\$ \$ \$ \$ \$ \$ \$ \$ \$ \$ \$ \$ \$ \$ \$ \$	95 5 150 127 180 77 18 332	\$ \$ \$ \$ \$ \$	232 38 29 29 38 38 38
cation fee, license cost recorded with nt fee revenue game (10% discount for season) pace (10% discount for season) r year year pet rear, \$50/1 day, \$130/30 days, \$200/90 atte property, \$40 public (Open air ses are donation boxes or an individual ess setting up a stand or tent to sell utdoors)	\$ \$ \$ \$ \$ \$ \$ \$ \$	5 150 127 180 77 18 332	\$ \$ \$ \$ \$	29 29 38 38 38
nt fee revenue game (10% discount for season) pace (10% discount for season) r year year pet year, \$50/1 day, \$130/30 days, \$200/90 ate property, \$40 public (Open air ses are donation boxes or an individual sess setting up a stand or tent to sell utdoors)	\$ \$ \$ \$	150 127 180 77 18 332	\$ \$ \$ \$ \$	29 29 38 38 38
game (10% discount for season) pace (10% discount for season) r year year pet rear, \$50/1 day, \$130/30 days, \$200/90 reate property, \$40 public (Open air reas are donation boxes or an individual reas setting up a stand or tent to sell utdoors)	\$ \$ \$	127 180 77 18 332	\$ \$ \$ \$	29 38 38 3
pace (10% discount for season) r year year pet rear, \$50/1 day, \$130/30 days, \$200/90 ate property, \$40 public (Open air ses are donation boxes or an individual ess setting up a stand or tent to sell utdoors)	\$ \$ \$	127 180 77 18 332	\$ \$ \$ \$	29 38 38 3
r year year pet rear, \$50/1 day, \$130/30 days, \$200/90 ate property, \$40 public (Open air ses are donation boxes or an individual ess setting up a stand or tent to sell utdoors)	\$ \$	180 77 18 332	\$ \$ \$	38 38 3
year pet rear, \$50/1 day, \$130/30 days, \$200/90 ate property, \$40 public (Open air ses are donation boxes or an individual sess setting up a stand or tent to sell utdoors)	\$ \$	77 18 332	\$	38 3
pet rear, \$50/1 day, \$130/30 days, \$200/90 reare property, \$40 public (Open air reses are donation boxes or an individual reses setting up a stand or tent to sell reset are donation boxes or an individual	\$	18 332	\$	3
ear, \$50/1 day, \$130/30 days, \$200/90 ate property, \$40 public (Open air ses are donation boxes or an individual ses setting up a stand or tent to sell utdoors)	\$	332	\$	
ate property, \$40 public (Open air ses are donation boxes or an individual ess setting up a stand or tent to sell utdoors)			•	
ses are donation boxes or an individual ess setting up a stand or tent to sell utdoors)	\$	41	\$	
ess setting up a stand or tent to sell utdoors)				38
utdoors)				
,				
year	n/a		n/a	
eral, \$5 for veterans	\$	37	\$	38
year	n/a		n/a	
structure below (Pre 8-1-14: \$10 - \$25	\$	33	\$	3
r year	\$	159	\$	38
pet (Pre 2015: \$20 per pet)	\$	40	\$	36
r year	η/a	40	η/a	30
year	\$	81	\$	278
year	\$	88	\$	38
e structure below (Pre 8-1-14: \$20	\$	23	\$	9
, \$30 unlicensed, \$50 subsequent)	,		·	
o 150 guests, \$110/more than 150,	\$	81	\$	1,063
or-profits (schools, churches, VFW), \$30				
ntertainment				
	\$	746	\$	38
	_		\$	38
r year, additional \$40.00 for outdoor	\$	132	\$	488
				53
				38
			-	38
		82	\$	200
				190
	\$	55	\$	200
gle location, \$50 Christmas	\$	108	\$	68
	•	4		
	\$	130	\$	38
e mitter	entertainment r vehicle & \$10 inspection (10 companies ultiple vehicles) er year er year, additional \$40.00 for outdoor	entertainment r vehicle & \$10 inspection (10 companies sultiple vehicles) er year er year er year, additional \$40.00 for outdoor smachine, \$45 per establishment stital, \$75 renew stital, \$150 renew er company r driver section \$55 per vehicle, re-inspection for sefailing 1st inspection \$25 per vehicle ungle location, \$50 Christmas reaths	entertainment r vehicle & \$10 inspection (10 companies littiple vehicles) er year er year er year, additional \$40.00 for outdoor \$ 132 machine, \$45 per establishment \$ 208 itial, \$75 renew \$ 107 itial, \$150 renew \$ 205 er company \$ 82 r driver \$ 21 section \$55 per vehicle, re-inspection for \$ 55 s failing 1st inspection \$25 per vehicle ingle location, \$50 Christmas \$ 108 reaths	entertainment r vehicle & \$10 inspection (10 companies littiple vehicles) er year er year \$ 233 \$ er year, additional \$40.00 for outdoor \$ 132 \$ machine, \$45 per establishment \$ 208 \$ ititial, \$75 renew \$ 107 \$ itital, \$150 renew \$ 205 \$ er company \$ 82 \$ r driver \$ 21 \$ section \$55 per vehicle, re-inspection for s failing 1st inspection \$25 per vehicle ingle location, \$50 Christmas \$ 108 \$ reaths

General Fund
Animal Care and Control (Consolidated Bldg Fund)
Central Services Fund
Total

Note: Business license actual revenue includes application fee transactions and late charges if applicable.

applicable.

* Pet Licensing Fees: Residential Altered annual fee:
1 pet \$15 / 2-4 pets \$25 / 5-8 pets \$50 / 9-12 pets
\$100 / 13-16 pets \$125 / 17-19 pets \$150,
Residential Non-altered annual fee: 1 pet \$50 / up to

³ pets \$300

** Return to Owner Fees: 1st redemption \$15 / 2nd
\$50 / 3rd \$75 / 4th and subsequent \$100

Licensing: The City of South Bend collects revenue from the issuance of various licenses including business licenses, lawn parking licenses, taxicab licenses, and pet licenses.

Fees: The City also collects various fees for services performed by the Animal Care & Control Division, such as animal surrender fees, unwanted pet pick-up fees, euthanasia fees, and more.

Revenue: The majority of licensing revenue is deposited into the General Fund (101). Taxicab licensing revenue is deposited into the Central Services Fund (222). Animal Care & Control fee revenue is deposited into the Consolidated Building Department Fund (600).

Factors: There are several factors that can cause variances from year to year.

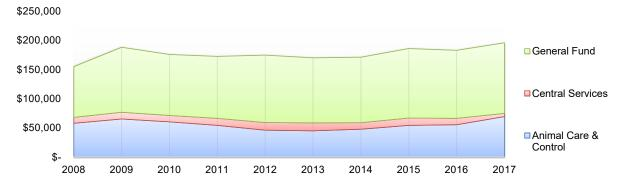
- -- When a business closes or moves out of South Bend
- -- New applicants
- -- When a licensed business changes ownership, the new owner has to apply for their own license. The following year, that location will only generate half the licensing revenue.
- -- There can be the same number of licenses issued for a specific category but a difference in revenue due to late fees or the number of decals/plates issued
- -- Lawn parking is directly related to the success of the Notre Dame Football team. Lawn parking licensing revenue typically increases when the team is having a good season.

Explanation of Significant Changes:

- -- Licensing & fee revenue increased during 2009 due to the efforts of the new Business License Administrator, increases in pet licenses and pet reclaim revenue by Animal Care & Control, and greater lawn parking revenue during Notre Dame football games.
- -- Licensing & fee revenue declined in from 2009 to 2010 as a result of lower of animal adoption fees, automobile repair licenses and garbage removal license revenue. Another reason for this decline was the advance billing and prepayment of certain licenses (e.g. automotive repair and alarm agent licenses) in December 2009 for the 2010 fiscal year.
- -- General Fund licensing revenue increased by \$4,281 from 2016 to 2017. The addition of 7 mobile food truck licenses brought in \$1,535. Restaurant licenses increased by 11 from 2016 to 2017, increasing revenue by \$1,693. The number of lawn parking licenses for 10 or more spaces decreased, but the number of games per license increased, resulting in increased revenue overall. Increased lawn parking permits, massage technician licenses, rubish/garbage removal licenses, and tattoo establishment & tattoo artist licenses contributed \$2,747.
- -- Taxicab licensing revenue declined by \$1,461 from 2015 to 2016 and \$5,400 from 2016 to 2017. The number of taxicab driver licenses decreased by 22 from 2015 to 2016 and 39 from 2016 to 2017. The increased popularity of Uber and Lyft, alternatives to the traditional taxi service, is directly related to this decrease.
- -- Animal Care & Control: The number of animal surrenders decreased by 65 from 2016 to 2017. Animal adoption revenue increased by \$8,312 from 2016 to 2017 and the number of adoptions increased by 122. During 2017, the department increased enforcement of pet licenses, increasing pet license revenue by \$5,633 from 2016 to 2017.

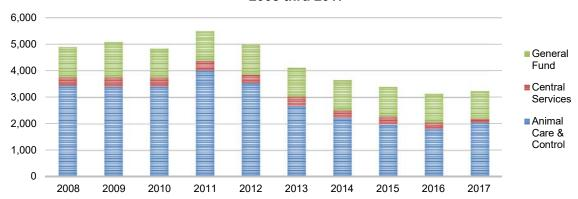
Note: Pet licenses are no longer counted by pet; they are now counted by household. Also, the dangerous dog license was eliminated in 2015.

City of South Bend, Indiana Licensing & Fee Revenue Summary 2008 thru 2017



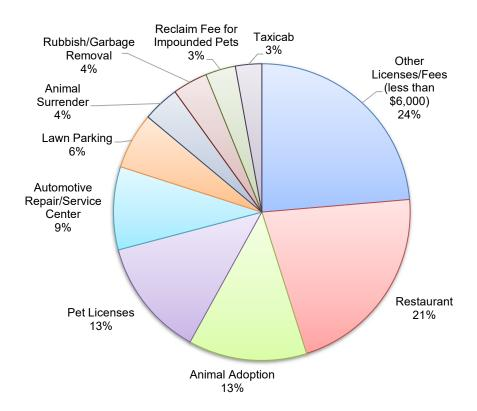
	Animal						
	Care &	(Central	al General			
	Control	s	ervices		Fund	Gr	and Total
2008	\$ 57,533	\$	10,364	\$	86,967	\$	154,864
2009	\$ 65,137	\$	11,454	\$	111,264	\$	187,855
2010	\$ 60,171	\$	10,979	\$	104,297	\$	175,447
2011	\$ 54,129	\$	11,990	\$	106,194	\$	172,313
2012	\$ 45,769	\$	13,355	\$	115,334	\$	174,458
2013	\$ 44,699	\$	13,797	\$	111,384	\$	169,880
2014	\$ 47,497	\$	11,196	\$	112,193	\$	170,885
2015	\$ 54,229	\$	12,467	\$	119,000	\$	185,696
2016	\$ 55,245	\$	11,006	\$	116,497	\$	182,748
2017	\$ 69,154	\$	5,606	\$	120,779	\$	195,539

Number of Licenses/Fees Summary 2008 thru 2017



	Animal Care & Control	Central Services	General Fund	Grand Total
2008	3,442	320	1,115	4,877
2009	3,399	363	1,315	5,077
2010	3,413	338	1,077	4,828
2011	4,015	367	1,120	5,502
2012	3,529	336	1,127	4,992
2013	2,681	356	1,080	4,117
2014	2,226	300	1,128	3,654
2015	1,977	299	1,121	3,397
2016	1,812	258	1,065	3,135
2017	2,055	139	1,044	3,238

City of South Bend, Indiana 2017 Licensing & Fee Revenue by Type



	Amount	Percent
Other Licenses/Fees (less than \$6,000)	\$ 46,243	23.65%
Restaurant	\$ 41,991	21.47%
Animal Adoption	\$ 25,236	12.91%
Pet Licenses	\$ 25,178	12.88%
Automotive Repair/Service Center	\$ 17,700	9.05%
Lawn Parking	\$ 11,969	6.12%
Animal Surrender	\$ 7,785	3.98%
Rubbish/Garbage Removal	\$ 7,456	3.81%
Reclaim Fee for Impounded Pets	\$ 6,375	3.26%
Taxicab	\$ 5,606	2.87%
Grand Total	\$ 195,539	100.00%